UNITED STATES SECURITIES AND EXCHANGE COMMISSION WASHINGTON, D.C. 20549

FORM 10-K

X	ANNUAL REPORT PURSUANT TO SECTION 13 OR 15(d) OF THE SECURITIES EXCHANGE ACT OF 1934
	For the fiscal year ended December 31, 2023

OR

TRANSITION REPORT PURSUANT TO SECTION 13 OR 15(d) OF THE SECURITIES EXCHANGE ACT OF 1934

For the transition period from _____ to ____

Commission File Number 1-10258

TREDEGAR CORPORATION

(Exact name of registrant as specified in its charter)

Virginia (State or other jurisdiction of incorporation or organization) 54-1497771 (I.R.S. Employer Identification No.)

23225

(Zip Code)

1100 Boulders Parkway,

Richmond, Virginia (Address of principal executive offices)

Registrant's telephone number, including area code: 804-330-1000

Securities registered pursuant to Section 12(b) of the Act:

Title of each class Common Stock <u>Trading Symbol</u> TG Name of each exchange on which registered New York Stock Exchange

Securities registered pursuant to Section 12(g) of the Act:

None

(Title of class)

Indicate by check mark if the registrant is a well-known seasoned issuer, as defined in Rule 405 of the Securities Act. Yes 🗆 No 🗵

Indicate by check mark if the registrant is not required to file reports pursuant to Section 13 or Section 15(d) of the Act. Yes 🗆 No 🗵

Indicate by check mark whether the registrant (1) has filed all reports required to be filed by Section 13 or 15(d) of the Securities Exchange Act of 1934 during the preceding 12 months (or for such shorter period that the registrant was required to file such reports), and (2) has been subject to such filing requirements for the past 90 days. Yes 🗵 No

Indicate by check mark whether the registrant has submitted electronically every Interactive Data File required to be submitted pursuant to Rule 405 of Regulation S-T (§ 232.405 of this chapter) during the preceding 12 months (or for such shorter period that the registrant was required to submit such files). Yes 🗵 No 🗆

Indicate by check mark whether the registrant is a large accelerated filer, an accelerated filer, a non-accelerated filer, a smaller reporting company, or an emerging growth company. See the definitions of "large accelerated filer," "accelerated filer," "smaller reporting company" and "emerging growth company" in Rule 12b-2 of the Exchange Act.

Large accelerated filer	Accelerated filer	Smaller reporting company	
Non-accelerated filer		Emerging growth company	

If an emerging growth company, indicate by check mark if the registrant has elected not to use the extended transition period for complying with any new or revised financial accounting standards provided pursuant to Section 13(a) of the Exchange Act.

Indicate by check mark whether the registrant has filed a report on and attestation to its management's assessment of the effectiveness of its internal control over financial reporting under Section 404(b) of the Sarbanes-Oxley Act (15 U.S.C. 7262(b)) by the registered public accounting firm that prepared or issued its audit report.

If securities are registered pursuant to Section 12(b) of the Act, indicate by check mark whether the financial statements of the registrant included in the filing reflect the correction of an error to previously issued financial statements.

Indicate by check mark whether any of those error corrections are restatements that required a recovery analysis of incentive-based compensation received by any of the registrant's executive officers during the relevant recovery period pursuant to §240.10D-1(b).

Indicate by check mark whether the registrant is a shell company (as defined in Rule 12b-2 of the Act). Yes 🗌 No 🗵

Aggregate market value of voting and non-voting common equity held by non-affiliates of the registrant as of June 30, 2023 (the last business day of the registrant's most recently completed second fiscal quarter): \$278,307,771*

Number of shares of Common Stock outstanding as of March 8, 2024: 34,430,769

* In determining this figure, an aggregate of 7,361,458 shares of Common Stock beneficially owned by John D. Gottwald, William M. Gottwald, and James T. Gottwald and the members of their immediate families has been excluded because the shares are deemed to be held by affiliates. The aggregate market value has been computed based on the closing price in the New York Stock Exchange on June 30, 2023.

Documents Incorporated By Reference

Portions of the Tredegar Corporation Proxy Statement for the 2024 Annual Meeting of Shareholders (the "Proxy Statement") are incorporated by reference into Part III of this Form 10-K.

Index to Annual Report on Form 10-K Year Ended December 31, 2023

Page

<u>Part I</u>		
<u>Item 1.</u>	Business	<u>1</u>
<u>Item 1A.</u>	Risk Factors	<u>5</u>
<u>Item 1B</u> .	Unresolved Staff Comments	<u>10</u>
<u>Item 1C.</u>	<u>Cybersecurity</u>	1 5 10 10 11 11 12
<u>Item 2.</u>	Properties	<u>11</u>
<u>Item 3</u> .	Legal Proceedings	<u>11</u>
<u>Item 4.</u>	Mine Safety Disclosures	<u>12</u>
<u>Part II</u>		
<u>Item 5.</u>	Market for Registrant's Common Equity, Related Stockholder Matters and Issuer Purchases of Equity Securities	<u>12</u>
<u>Item 6.</u>	[RESERVED]	<u>14</u>
<u>Item 7.</u>	Management's Discussion and Analysis of Financial Condition and Results of Operations	14 14 27 32 32 32 33 33 34
<u>Item 7A.</u>	Quantitative and Qualitative Disclosures About Market Risk	<u>27</u>
<u>Item 8.</u>	Financial Statements and Supplementary Data	<u>32</u>
<u>Item 9.</u>	Changes In and Disagreements With Accountants on Accounting and Financial Disclosure	<u>32</u>
Item 9A.	Controls and Procedures	<u>32</u>
<u>Item 9B.</u>	Other Information	<u>33</u>
<u>Item 9C</u> .	Disclosure Regarding Foreign Jurisdictions that Prevent Inspections	<u>34</u>
<u>Part III</u>		
<u>Item 10.</u>	Directors, Executive Officers and Corporate Governance	<u>35</u>
<u>Item 11.</u>	Executive Compensation	35 35 36 36
<u>Item 12.</u>	Security Ownership of Certain Beneficial Owners and Management and Related Stockholder Matters	<u>35</u>
<u>Item 13.</u>	Certain Relationships and Related Transactions, and Director Independence	<u>36</u>
<u>Item 14.</u>	Principal Accounting Fees and Services	<u>36</u>
<u>Part IV</u>		
<u>Item 15.</u>	Exhibits and Financial Statement Schedules	<u>37</u>
<u>Item 16.</u>	Form 10-K Summary	<u>73</u>

Item 1. BUSINESS

Description of Business

Tredegar Corporation ("Tredegar") is engaged, through its subsidiaries, in the manufacture of aluminum extrusions, polyethylene ("PE") plastic films and polyester ("PET") films. Unless the context requires otherwise, all references herein to "Tredegar," "the Company," "we," "us" or "our" are to Tredegar Corporation and its consolidated subsidiaries.

The Company's reportable business segments are Aluminum Extrusions, PE Films and Flexible Packaging Films (also referred to as "Terphane").

On September 1, 2023, the Company announced that it had entered into a definitive agreement to sell Terphane to Oben Group (the "Contingent Terphane Sale"). Completion of the sale is contingent upon the satisfaction of customary closing conditions, including the receipt of certain competition filing approvals by authorities in Brazil and Columbia. For more information see "*Status of Current Corporate Strategic Initiatives - Agreement to Sell Terphane*" in Item 7. "Management's Discussion and Analysis of Financial Condition and Results of Operations" of this Annual Report on Form 10-K for the year ended December 31, 2023 ("Form 10-K").

Aluminum Extrusions

Aluminum Extrusions, also referred to as Bonnell Aluminum, produces high-quality, soft and medium strength alloyed aluminum extrusions, custom fabricated and finished, for the building and construction, automotive and transportation, consumer durables goods, machinery and equipment, electrical and renewable energy, and distribution markets. Bonnell Aluminum has manufacturing facilities located in the United States ("U.S.").

Aluminum Extrusions manufactures mill (unfinished), machined, anodized and painted, and thermally improved aluminum extrusions for sale directly to fabricators and distributors. It also manufactures and sells branded product lines: Futura TransitionsTM by Bonnell Aluminum (flooring trims) and TSLOTSTM by Bonnell Aluminum (structural aluminum framing systems). Aluminum Extrusions competes primarily on the basis of product quality, service and price. Sales are made predominantly in the U.S. The end-use markets for Aluminum Extrusions are cyclical and seasonal in nature.

The end-uses in each of Aluminum Extrusions' primary market segments include:

Major Markets	End-Uses
Building & construction ("B&C")- nonresidential	Commercial windows and doors, curtain walls, storefronts and entrances, automatic entry doors, walkway covers, ducts, louvers and vents, office wall panels, partitions and interior enclosures, acoustical walls and ceilings, point of purchase displays, pre-engineered structures, and flooring trims (Futura Transitions TM by Bonnell Aluminum)
B&C - residential	Residential windows and doors, shower and tub enclosures, railing and support systems, venetian blinds, and swimming pools
Automotive & transportation	Automotive and light truck structural components, battery enclosures for electric vehicles, after-market automotive accessories, grills for heavy trucks, travel trailers and recreation vehicles
Consumer durables	Office furniture, pleasure boats, refrigerators and freezers, appliances and sporting goods
Machinery & equipment	Material handling equipment, conveyor systems, medical equipment, industrial fans and aluminum framing systems (TSLOTS TM by Bonnell Aluminum)
Distribution (metal service centers specializing in stock and release programs and custom fabrications to small manufacturers)	Various custom profiles including storm shutters, pleasure boat accessories, theater set structures and various standard profiles (including rod, bar, tube and pipe)
Electrical & renewable energy	Lighting fixtures, electronic apparatus, solar panel brackets and rigid and flexible conduits

% of Aluminum Extrusions Net Sales ¹ by Market Segment								
	2023	2022	2021					
B&C:								
Nonresidential	56%	53%	50%					
Residential	8%	10%	10%					
Automotive	10%	8%	8%					
Specialty:								
Consumer durables	8%	10%	10%					
Machinery & equipment	9%	10%	8%					
Electrical	6%	4%	6%					
Distribution	3%	5%	8%					
Total	100%	100%	100%					

1. The Company uses net sales as its measure of revenues from external customers at the segment level. For more business segment information, see Note 13 "Business Segments" to the Consolidated Financial Statements included in Item 15. "Exhibits and Financial Statement Schedules" of this Form 10-K ("Item 15").

In 2023, 2022 and 2021, Aluminum Extrusions net sales accounted for approximately 70%, 71% and 67% of Tredegar's consolidated net sales, respectively.

Open Orders. Overall open orders in Aluminum Extrusions were approximately \$48.0 million, or 14 million pounds, at December 31, 2023 compared to approximately \$136.0 million, or 41 million pounds, at December 31, 2022, a decrease of \$88.0 million, or approximately 65%. This level is below the quarterly range of 21 to 27 million pounds in 2019 before pandemic-related disruptions that resulted in long lead times, driving a peak in open orders of approximately 100 million pounds during the first quarter of 2022. We believe that current open orders are below pre-pandemic levels due to higher interest rates, tighter lender requirements and the increase in remote working, which particularly impacts the non-residential B&C end-use market. In addition, data indicates that aluminum extrusion imports increased significantly in recent years, especially during the pandemic, and some of Aluminum Extrusions' customers may have sourced, and continue to source, aluminum extrusions from producers outside the U.S. Sales volume for Aluminum Extrusions, which the Company believes is cyclical and seasonal in nature due to its end-use markets, was 138.5 million pounds in 2023, 174.7 million pounds in 2022 and 183.4 million pounds in 2021.

Raw Materials. The primary raw materials used by Aluminum Extrusions consist of aluminum ingot, aluminum scrap and various alloys, which are purchased from domestic and foreign producers in open-market purchases and under annual contracts. Refer to Item 7A. "Quantitative and Qualitative Disclosures About Market Risk" of this Form 10-K ("Item 7A") for additional information on aluminum price trends. Aluminum Extrusions believes that it has adequate supply agreements for aluminum raw materials in 2024.

<u>PE Films</u>

PE Films produces surface protection films, polyethylene overwrap films and films for other markets. Tredegar's Surface Protection unit produces single- and multi-layer surface protection films sold under the UltraMask®, ForceFieldTM, ForceField PEARL[®], Pearl ATM and ObsidianTM brand names. These films, which are manufactured at facilities in the U.S. and China, support manufacturers of optical and other specialty substrates used in high-technology applications, most notably protecting high-value components of flat panel and flexible displays used in televisions, monitors, notebooks, smartphones, tablets, e-readers, digital signage, semiconductors and automobiles during the manufacturing and transportation process. The ObsidianTM series of products is designed for usage in automotive applications. In 2023, 2022 and 2021, PE Films accounted for approximately 11%, 11% and 15% of Tredegar's consolidated net sales, respectively.

Raw Materials. The primary raw materials used by PE Films are polyethylene and polypropylene resins. These raw materials are obtained from domestic and foreign suppliers at competitive prices. Refer to Item 7A for additional information on resin price trends. PE Films believes that there will be an adequate supply of polyethylene and polypropylene resins in the foreseeable future.

Research and Development. Tredegar's spending for research and development ("R&D") activities in 2023, 2022 and 2021 was primarily related to PE Films. During the third quarter of 2023, the Company adopted a plan to close the PE Films technical center in Richmond, VA. Future R&D activities will be performed at the facility in Pottsville, PA. R&D spending by the PE Films was approximately \$2.9 million, \$5.3 million and \$5.7 million in 2023, 2022 and 2021, respectively.

Customers. PE Films' products are sold primarily in the U.S. and Asia, with the top four customers, collectively, comprising 87% of its net sales in 2023 and 88% in 2022 and 2021. No single PE Films customer exceeds 10% of Tredegar's consolidated net sales. For additional information, see Item 1A. "Risk Factors" of this Form 10-K ("Item 1A").

Flexible Packaging Films

Flexible Packaging Films produces PET-based films for use in packaging applications that have specialized properties, such as heat resistance, strength, barrier protection and the ability to accept high-quality print graphics. These differentiated, high-value films are primarily manufactured in Brazil and sold in Latin America and the U.S. under the Terphane[®], Sealphane[®] and Ecophane[®] brand names. Major end uses include food packaging and industrial applications. Flexible Packaging Films competes in all of its markets on the basis of product quality, service and price. In 2023, 2022 and 2021, Terphane accounted for approximately 19%, 19% and 18% of Tredegar's consolidated net sales, respectively.

Raw Materials. The primary raw materials used by Flexible Packaging Films to produce polyester resins are purified terephthalic acid ("PTA") and monoethylene glycol ("MEG"). Flexible Packaging Films also purchases other polyester resins directly from suppliers. These raw materials are obtained from Brazilian and foreign suppliers at competitive prices. Terphane continues to monitor cost escalations to adjust selling prices as market dynamics permit and believes that there will be an adequate supply of polyester resins, PTA and MEG in the foreseeable future. Refer to Item 7A for additional information on resin price trends.

<u>General</u>

Intellectual Property. Tredegar considers patents, licenses and trademarks to be material to PE Films. On December 31, 2023, PE Films held 37 patents (including 6 U.S. patents), and 66 registered trademarks (including 4 U.S. registered trademarks). Flexible Packaging Films held 1 U.S. patent and 17 registered trademarks (including 4 U.S. registered trademarks). Aluminum Extrusions held no U.S. patents and 3 U.S. registered trademarks. As of December 31, 2023, these patents had remaining terms of 0.5 to 17 years.

Government Regulation. The Company's operations are subject to various local, state, federal and foreign government regulations, including environmental, privacy and anti-corruption and anti-bribery laws and regulations.

U.S. laws concerning the environment to which the Company's domestic operations are or may be subject to include the Clean Water Act, the Clean Air Act, the Resource Conservation and Recovery Act, the Occupational Safety and Health Act, the National Environmental Policy Act, the Toxic Substances Control Act, the Comprehensive Environmental Response, Compensation and Liability Act ("CERCLA"), regulations promulgated under these acts, and other federal, state or local laws or regulations governing environmental matters. Compliance with these laws is an important consideration because Tredegar uses hazardous materials in some of its operations, is a generator of hazardous waste, and wastewater from the Company's operations is discharged to various types of wastewater management systems. Under CERCLA and other laws, Tredegar may be subject to financial exposure for costs associated with waste management and disposal, even if the Company fully complies with applicable environmental laws.

The U.S. Environmental Protection Agency has adopted regulations under the Clean Air Act relating to emissions of carbon dioxide and other greenhouse gases ("GHG"), including mandatory reporting and permitting requirements. Several of the Company's manufacturing operations result in emissions of carbon dioxide or GHG and are subject to the current GHG regulations. The Company's compliance with environmental regulations has yet to require significant capital expenditures; however, environmental standards tend to become more stringent over time. Therefore, in order to comply with current or future environmental legislation or regulations, the Company may be subject to additional capital expenditures, operating expenses or other compliance costs, the amounts and timing of which are not presently determinable, but which could be significant, including constructing new facilities or modifying existing facilities.

Like environmental regulations, current or future privacy and anti-corruption and anti-bribery legislation or regulations may subject the Company to additional capital expenditures, operating expenses or other compliance costs, the amounts and timing of which are not presently determinable but could be significant. Any failure to comply with current or future laws and regulations, including environmental, privacy and anti-corruption and anti-bribery laws and regulations, could subject Tredegar to substantial penalties, fines, costs and expenses. For further discussion regarding certain environmental, privacy and anti-corruption and anti-bribery laws and regulations to which the Company is subject, see Item 1A below.



Human Capital Management.

Overview

Tredegar employed approximately 1,900 people at December 31, 2023 located in the U.S., Brazil, and Asia, of which 75% are located in the U.S. Approximately 15% of the Company's employees are represented by labor unions located in the U.S. under various collective bargaining agreements with varying durations and expiration dates, none of which expire before 2025. All of Tredegar's Brazilian employees are represented by a national labor union. Generally, the total number of employees of Tredegar does not significantly fluctuate throughout the year. However, acquisition or divestiture activity, or changes in the level of business activity may impact employee levels.

Health and Safety

Tredegar has continuously exceeded the industry standards for safety in each of its respective manufacturing sectors. The Company uses various forms of employee safety metrics to assess the health and safety performance of its Aluminum Extrusions, PE Films and Flexible Packaging operations, including employee safety data which is available on the Company's website at <u>www.tredegar.com/about-tredegar/our-broader-commitments/committed-to-our-employees/</u>.

Additionally, Aluminum Extrusions has on-site health clinics at its Carthage and Clearfield facilities. These clinics allow Aluminum Extrusions to invest in its people, provide more personal and more thorough healthcare to employees, and enhance the employer-employee relationship. Collectively, the Carthage and Clearfield clinics serve over 600 employees.

Talent and Development

The Company believes its employees are its most valuable asset and are critical to the success of the Company. The Company seeks to retain employees by offering competitive wages, benefits and training opportunities. To assess and monitor employee retention and engagement, the Company surveys employees and takes actions to address areas of employee concern. The annual employee engagement survey results are presented to Tredegar's Board of Directors ("Board"). Additionally, the objectives of our executive compensation programs are to attract, motivate and retain highly qualified executive officers. To accomplish these objectives, the Company relies on a pay strategy that emphasizes performance-based compensation through annual and long-term incentives. The Company believes that this pay strategy creates a strong link between pay and performance and aligns with our business strategy of generating strong operating results and shareholder value creation while controlling fixed costs.

The Company is committed to holistically supporting our employees both at work and in their communities by:

- Strictly following all applicable health, safety and non-discrimination laws in each country;
- Promoting the highest standards for employee health and safety through innovative programs; and
- Providing opportunities for community outreach and supporting programs that enhance the lives of children and families.

Inclusion and Diversity

Tredegar strictly complies with all applicable state, local and international laws governing nondiscrimination in employment in every location where Tredegar and its businesses have facilities to ensure healthy and positive working conditions. This applies to all terms and conditions of employment, including recruiting, hiring, job assignments, promotion, termination, layoff, recall, transfer, leaves of absence, compensation and training. All applicants and employees are treated with the same high level of respect regardless of their race, creed, color, religion, sex, sexual orientation, gender identity, age, pregnancy, national origin, ethnicity, political affiliation, union membership, marital status, citizenship status, veteran status, disability or other protected category. Employees who experience or witness discriminatory behavior are encouraged to report such behavior to their supervisor, Human Resources or Tredegar's toll-free anonymous reporting hotline. Additionally, the Company spends significant resources in developing its employees. Among the five core principles of the "The Tredegar Way" that the Company uses to guide its organization, the "Leadership" principle is focused on building a team of motivated and engaged leaders at every level of the Company. Each business unit has identified specific action plans to promote the Leadership principle among its employees. Action plans include talent development, skills training, reinforcement of strong cultural values, and robust systems to ensure a safe working environment.

Information About Our Executive Officers. See Item 10. "Directors, Executive Officers and Corporate Governance" of this Form 10-K.

Available Information and Corporate Governance Documents. Tredegar's website address is <u>www.tredegar.com</u>. The Company makes available, through its website, its annual report on Form 10-K, quarterly reports on Form 10-Q, current reports on Form 8-K and amendments to those reports filed or furnished pursuant to Section 13(a) or 15(d) of the Securities Exchange Act of 1934, as amended (the "Exchange Act"), as soon as reasonably practicable after such documents are electronically filed with, or furnished to, the Securities and Exchange Commission ("SEC"). Information filed electronically with the SEC can be accessed on its website at <u>www.sec.gov</u>. In addition, the Company's Corporate Governance Guidelines, Code of Conduct, the



charters of the Audit, Executive Compensation, Nominating and Governance Committees and Climate Change Risk Assessment and many other corporate policies are available on Tredegar's website and are available in print to any shareholder upon request by contacting Tredegar's Corporate Secretary at 1100 Boulders Parkway, Richmond, Virginia 23225. The information on or that can be accessed through the Company's website is not, and shall not be deemed to be, a part of this Form 10-K or incorporated into other filings it makes with the SEC.

Forward-looking and Cautionary Statements

Some of the information contained in this Form 10-K may constitute "forward-looking statements" within the meaning of the "safe harbor" provisions of the Private Securities Litigation Reform Act of 1995. When the Company uses the words "believe," "estimate," "anticipate," "appear to," "expect," "project," "plan," "likely," "may" and similar expressions, it does so to identify forward-looking statements. Such statements are based on the Company's then current expectations and are subject to a number of risks and uncertainties that could cause actual results to differ materially from those addressed in the forward-looking statements. It is possible that the Company's actual results and financial condition may differ, possibly materially, from the anticipated results and financial condition indicated in or implied by these forward-looking statements. Accordingly, you should not place undue reliance on these forward-looking statements. For risks and important factors that could cause actual results to differ from expectations, refer to the reports that Tredegar files with or furnishes the SEC from time-to-time, including the risks and important factors set forth in Item 1A. Readers are urged to review and consider carefully the disclosures Tredegar makes in the reports Tredegar files with or furnishes to the SEC. Tredegar does not undertake, and expressly disclaims any duty, to update any forward-looking statement to reflect any change in management's expectations or any change in conditions, assumptions or circumstances on which such statements are based, except as required by applicable law.

Item 1A. RISK FACTORS

There are a number of risks and uncertainties that could have a material adverse effect on the Company's businesses and its consolidated financial condition, results of operations or cash flows. The following risk factors should be considered, in addition to the other information included in this Form 10-K, when evaluating Tredegar and its businesses.

<u>Risks Related to Tredegar's Corporate Strategic Initiatives and Indebtedness</u>

The planned divestiture of Terphane to Oben Group is subject to a number of conditions beyond our control. On September 1, 2023, the Company announced that it had entered into a definitive agreement to sell Terphane to Oben Group. Completion of the sale is contingent upon the satisfaction of customary closing conditions, including the receipt of certain competition filing approvals by authorities in Brazil and Colombia. On October 27, 2023, the Company filed the requisite competition forms with the Administrative Council for Economic Defense ("CADE") in Brazil, which the Company views as the primary competition authority regarding this matter. This filing followed a pre-filing phase for CADE's initial review. CADE's maximum deadline for completing its review is no later than November 18, 2024. The merger review regarding the transaction was cleared by the Colombian authority in early February 2024.

As usual, it cannot be predicted with certainty whether all of the required closing conditions will be satisfied, waived or if other uncertainties may arise. While the regulatory review process is ongoing and in line with the Company's expectations, regulators could impose additional requirements or obligations as conditions for their approval, which may be burdensome. If such closing conditions are not met or additional obligations are imposed, the proposed sale may not be consummated, encounter delays, or experience other issues that are not currently anticipated.

The Company's failure to successfully transition to the reporting requirements for its asset-based revolving credit facility ("ABL Facility"), which matures on June 30, 2026, or an unexpected downturn in the markets could adversely impact the Company's financial position and results of operations. On December 27, 2023, the Company entered into the ABL Facility, which provides the Company with \$180 million senior secured asset-based revolving credit facility that will expire on June 30, 2026. The ABL Facility amended the Company's existing \$200 million revolving, secured credit facility that was cash flow-based. Availability under the ABL Facility is governed by a borrowing base, determined by the application of specified advance rates against eligible assets, including a portion of trade accounts receivable, inventory, cash and cash equivalents, owned real properties, and owned machinery and equipment.

A number of factors could affect the Company's ability to successfully complete its transition from its prior cash flow-based revolving credit facility to the current asset-based facility. These factors include:

• Failure to establish processes associated with the ABL Facility's reporting requirements, which are currently on a monthly basis but could change to a weekly cadence if at any time the borrowing availability falls below 10% of the maximum aggregate principal amount. Failure to timely report could result in an Event of Default (as defined in the ABL Facility), which if not waived, would permit the lenders, at their option, to accelerate all outstanding debt under the ABL Facility. Should the lenders elect to accelerate the debt under the ABL Facility,



a cross-default would be triggered under the Terphane Brazil Loan (as defined below in Item 7. "Management's Discussion and Analysis of Financial Condition and Results of Operations" of this Form 10-K ("Item 7")).

- Because the Company is currently subject to a Cash Dominion Period (as defined in Item 7), it is required to borrow cash to fund working capital, capital expenditures, business development activity, and other general corporate purposes, which limits its financial flexibility;
- Advances on accounts receivable and inventory are subject to change based on periodic commercial finance examinations and appraisals, and the real property, machinery and equipment values included in the borrowing base are subject to change based on periodic appraisals, which could reduce borrowing availability under the ABL Facility; and
- If a Material Adverse Effect (as defined in the ABL Facility) has occurred, the Company will not be able to continue to borrow under the ABL Facility.

In addition, a significant deterioration in the Company's accounts receivable or inventory levels due to depressed economic conditions, weak consumer spending, turmoil in the credit markets or other factors, could restrict its ability to service its indebtedness or borrow additional funds.

Upon the earlier of March 31, 2025 or the date the Company receives the proceeds from the Contingent Terphane Sale (the "ABL Adjustment Date"), borrowing availability under the ABL Facility will be reduced from \$180 million to \$125 million. If the Contingent Terphane Sale is not completed by the ABL Adjustment Date, the Company may have to undertake alternative financing plans, subject to the limitations imposed by the ABL Facility, including limitations on its ability to:

- refinance or restructure its indebtedness;
- sell assets; and
- raise additional capital.

The Company may be unable to implement alternative financing plans on commercially reasonable terms or at all, and any such alternative financing plans might be insufficient to allow it to make principal and interest payments on its indebtedness required as a result of the ABL Adjustment Date and the reduction of borrowing availability under the ABL Facility to \$125 million. The Company's ability to restructure or refinance its indebtedness will depend on, among other things, its existing financial condition, projections of business conditions, sales, Credit EBITDA, net cash flow, net leverage and the condition of the capital markets at such time. Any refinancing of the Company's indebtedness could be at higher interest rates and could require it to comply with additional covenants, which could further restrict the Company's business operations.

Noncompliance with any of the covenants of the ABL Facility could result int an Event of Default, which if not cured or waived, would permit the lenders, at their option, to accelerate all outstanding debt under the ABL Facility.

Risks Related to All Tredegar's Businesses

- Recent macroeconomic factors, including inflation, high interest rates, recession risks and other lagging effects of the COVID-19 pandemic, have caused downturns in key markets and created other commercial disruptions, which have and could further adversely impact our businesses. Products sold to key end-use markets, including the B&C and consumer electronics markets, represent a significant portion of our revenue. Because these markets are tied closely to overall economic performance, macroeconomic factors have and could further cause changes to demand for our products. These factors include: (i) inflation; (ii) high interest rates; (iii) recession risks; (iv) disruptions to supply chains; (v) other interruptions of international and regional commerce; and (vi) other lagging effects of the COVID-19 pandemic. Price erosion may occur as competitors become more aggressive in pricing practices. To the extent that these factors reduce demand for our products, our business, financial position, results of operations and cash flows could be adversely impacted.
- Tredegar's performance is influenced by costs incurred by its operating companies, including the cost of raw materials and energy. These costs include the cost of aluminum (the raw material on which Aluminum Extrusions primarily depends), resin (the raw material on which PE Films primarily depends), PTA and MEG (the raw materials on which Flexible Packaging Films primarily depends), natural gas (the principal fuel necessary for Aluminum Extrusions' plants to operate), electricity, diesel fuel and paint. Aluminum, resin and natural gas prices are volatile as shown in the charts in Item 7A. The Company attempts to mitigate the effects of increased costs through price increases and contractual pass-through provisions, but there are no assurances that higher prices can effectively be passed through to customers or that Tredegar will be able to offset fully or on a timely basis the effects of higher costs. Further, the Company's cost control efforts may not be sufficient to offset any increases in raw materials, energy or other costs.



- Our failure to continue to attract, develop and retain certain key officers or employees could adversely affect our businesses. Our success depends
 upon the efforts and abilities of key personnel, many of whom are longstanding employees. The loss of any of these key personnel could deplete our
 institutional knowledge base and negatively affect our ability to efficiently operate our businesses. Certain roles have experienced high turnover in
 recent years, and we are experiencing an increasingly competitive labor market. Increased employee turnover could hinder our ability to execute our
 business strategy and adversely affect our business, financial condition, results of operations and cash flows.
- **Disruptions at one of the Company's major manufacturing facilities could negatively impact financial results.** Tredegar believes it has implemented measures to minimize the risks of disruption at its facilities. However, a disruption could occur as a result of any number of events: an equipment failure with repairs requiring long lead times, labor stoppages or shortages, cybersecurity attacks, utility disruptions, constraints on the supply or delivery of critical raw materials, and severe weather conditions, including potential flooding at the Aluminum Extrusions facility located in Carthage, TN, which is located in a 50-year flood plain. A material disruption in one of the Company's operating locations could negatively impact production and the Company's consolidated financial condition, results of operations and cash flows.

Risks Related to Aluminum Extrusions

Sales volume and profitability of Aluminum Extrusions is cyclical and seasonal and highly dependent on economic conditions of end-use markets in the U.S., particularly in the construction sector. Aluminum Extrusions' end-use markets can be cyclical and subject to seasonal swings in volume. In addition, changes in architectural design, demographic, and/or remote work trends could negatively impact the overall commercial construction industry. Because of the capital-intensive nature and level of fixed costs inherent in the aluminum extrusions business, the percentage drop in earnings before interest, taxes, depreciation and amortization ("EBITDA") from ongoing operations in a cyclical downturn will likely exceed the percentage drop in volume. In addition, during an economic slowdown, excess industry capacity often drives increased pricing pressure in many end-use markets as competitors seek to protect their position with key customers. Any benefits associated with cost reductions and productivity improvements may not be sufficient to offset the adverse effects on profitability from pricing and margin pressure and higher bad debts (including a greater chance of loss associated with customers defaulting on fixed-price forward sales contracts) that usually accompany a downturn.

Unfairly traded imports of aluminum extrusions could injure or threaten with injury America's domestic aluminum extrusions industry, which could have an adverse effect on the financial condition, results of operations and cash flows of Aluminum Extrusions.

- 1. *Failure to prevent foreign competitors from evading anti-dumping and countervailing duties, or failure to reinstate the Aluminum Tariff on aluminum extrusions, could adversely impact Aluminum Extrusions.* In 2018, the U.S. imposed tariffs of 10% on aluminum ingot and semi-finished aluminum imported into the U.S. from certain countries; however, in December 2020, the Department of Commerce ("DOC") introduced a tariff exclusion process, granting applicants with tariff exclusions. In response to large and increasing volumes of unfairly traded imports of extrusions associated with these tariff exclusions, a coalition of U.S. domestic producers filed petitions with the DOC and U.S. International Trade Commission ("ITC"). In November 2023, the ITC found that there is a reasonable indication that the American aluminum extrusions industry is materially injured or threatened with injury due to imports from 14 countries, including China. The ITC's preliminary determination found that subject import volumes were significant and increasing, and that with regard to pricing, subject imports predominantly undersold the domestic product by volume in each year of the period of investigation. On March 5, 2024, the DOC announced its preliminary finding that the governments of China, Indonesia, Mexico and Turkey unfairly subsidize their aluminum extrusion industries. The DOC calculated a range of affirmative preliminary countervailing duties from each country. A preliminary anti-dumping determination for these four countries and the 10 other countries included in the initial petition is expected in May 2024. The Company expects the final ITC vote to occur in late 2024. A failure by, or the inability of, U.S. trade officials to restore the import tariff in its full format could have an adverse effect on the businesses, financial condition, results of operations and cash flows of Aluminum Extrusions.
- 2. The duty-free importation of goods allowed under the United States-Mexico-Canada Agreement ("USMCA"), or other free trade agreements or duty-preference regimes, could result in lower demand for aluminum extrusions made in the U.S. As noted above, in March 2018, the U.S. imposed tariffs of 10% on aluminum ingot and semi-finished aluminum imported into the U.S. from certain countries, including countries from which Aluminum Extrusions has historically sourced aluminum products. In September 2019, the U.S., Canada and Mexico entered into the USMCA. As a result of the 10% tariffs on aluminum ingot imported to the U.S. and the duty-free importation of goods allowed under USMCA, aluminum extrusions made in Canada and Mexico that are able to take advantage of duty-preference programs upon importation into the United States are free of the

10% tariff and can now be imported into and sold in the U.S. at very competitive prices. This could result in lower demand for aluminum extrusions made in the U.S., which could negatively affect Aluminum Extrusions' business, results of operations, financial condition and cash flows.

- The markets for Aluminum Extrusions' products are highly competitive with product quality, service, delivery performance and price being the principal competitive factors. Aluminum Extrusions has approximately 1,100 customers that are in a variety of end-use markets within the broad categories of building and construction, distribution, automotive and other transportation, machinery and equipment, electrical and consumer durables. No single Aluminum Extrusions' customer exceeds 4% of consolidated net sales. Future success and prospects depend on Aluminum Extrusions' ability to provide superior service, high quality products, timely delivery and competitive pricing to retain existing customers and participate in overall industry cross-cycle growth. Failure in any of these areas could lead to a loss of customers, which could have an adverse effect on the business, financial condition, results of operations and cash flows of Aluminum Extrusions.
- The failure to successfully implement the new enterprise resource planning and manufacturing execution systems could adversely impact the Aluminum Extrusions business and results of operations. In January 2022, Aluminum Extrusions commenced the implementation of new enterprise resource planning and manufacturing execution systems ("ERP/MES") across all locations of the Aluminum Extrusions business. The implementation of these systems is a major undertaking from a financial, management, and personnel perspective. The implementations have been more difficult, time consuming and costly (approximately \$21 million of spending to date) than expected. This project, which was expected to be completed in 2024, has been reorganized with an extended implementation period, due to the implementation of stringent spending measures to control financial leverage. As a result, the earliest "go-live" date for the new ERP/MES is 2025. There can be no assurance that these systems will be beneficial to the extent anticipated. Any additional disruptions, delays or deficiencies in the design and implementation of the new systems could adversely affect our financial position, results of operations and cash flows.

Risks Related to PE Films

PE Films is highly dependent on sales associated with relatively few large customers. PE Films' top four customers comprised approximately 10%, 10% and 13% of Tredegar's consolidated net sales in 2023, 2022 and 2021, respectively. The loss or significant reduction of sales associated with one or more of these customers without replacement by new business could have an adverse effect on the Company. Surface Protection sales have been adversely impacted by weak market demand and competitive pricing. Customer demand for electronics has continued to deteriorate since the third quarter of 2022, causing manufacturers in the supply chain to experience reduced capacity utilization and inventory corrections. Consequently, results of operations for PE Films have been adversely impacted by weak demand for Surface Protection products.

While PE Films is undertaking efforts to expand its customer base, there can be no assurance that such efforts will be successful, or that they will offset any loss of sales and profits associated with large customer declines.

- The failure of PE Films' customers to achieve success or maintain market share could adversely impact PE Films' sales and operating margins. PE Films' plastic films are used in the production of various consumer products sold worldwide. Our customers' ability to successfully develop, manufacture and market those products is integral to PE Films' success. Cyclical downturns and changing consumer preferences, particularly those driven by changes in technology, may negatively affect businesses that use PE Films' plastic film products, which could adversely affect sales and operating margins. Other factors that could adversely affect the business include (i) failure by a key customer to achieve success or maintain share in markets in which they sell products containing PE Films' materials, including as a result of customer preferences for products other than plastics, (ii) key customers using products developed by others that replace PE Films' business with such customers, (iii) delays in a key customer rolling out products utilizing new technologies developed by PE Films, and (iv) operational decisions by a key customer that result in component substitution, inventory reductions and similar changes.
- The Company's inability to protect its intellectual property rights or its infringement of the intellectual property rights of others could have an adverse impact on PE Films. The continued success of PE Films' business depends on its ability not only to protect its own technologies and trade secrets, but also to develop and sell new products that do not infringe upon existing patents. Intellectual property litigation is very costly and could result in substantial expense and diversions of Company resources, both of which could adversely affect its consolidated financial condition, results of operations and cash flows. In addition, there may be no effective legal recourse against infringement of the Company's intellectual property by third parties, whether due to limitations on enforcement of rights in foreign jurisdictions or as a result of other factors.
- *Rising trade tensions could cause an increase in the cost of PE Films' products or otherwise negatively impact the Company.* A portion of PE Film's business involves imports to and from the U.S. and other countries where the



Company produces and sells its products. Trade tensions have been rising between the U.S. and other countries, particularly China. An increase in tariffs and other trade barriers between the U.S. and China, or between the U.S. and other countries, could cause an increase in the cost of PE Films' products or otherwise negatively impact the production and sale of the Company's products in world markets.

• *Further impairment of the Surface Protection reporting unit's goodwill could have a non-cash adverse impact on our results of operations.* The Company assesses goodwill for impairment when events or circumstances indicate that the carrying value may not be recoverable, or, at a minimum, on an annual basis (December 1st of each year). The valuation of goodwill depends on a variety of factors, including macroeconomic conditions, industry and market considerations, cost factors and overall financial performance, as well as Company and reporting unit factors, and goodwill impairment valuations can be sensitive to assumptions associated with such factors. Failure to successfully achieve projections could result in future impairments.

Risks Related to Flexible Packaging Films

Overcapacity in Latin American polyester film production and governmental failure to extend anti-dumping duties in Brazil on imported products or prevent competitors from circumventing such duties could adversely impact Flexible Packaging Films. In recent years, excess global capacity in the industry has led to increased competitive pressures from imports into Brazil. The Company believes that these conditions have shifted the competitive environment from a regional to a global landscape and have driven price convergence and lower product margins for Flexible Packaging Films. Favorable anti-dumping rulings or countervailing duties are in effect for products imported from China, Egypt, India, Mexico, United Arab Emirates, Peru and Bahrain. Competitors not currently subject to anti-dumping duties may choose to utilize their excess capacity by selling product in Brazil, which may result in pricing pressures that Flexible Packaging Films may not be able to offset with cost savings measures and/or manufacturing efficiency initiatives.

In May 2021, the Brazilian authorities concluded the sunset review relating to the anti-dumping process for polyester film imported from China, India and Egypt, and decided to extend duties for another five years. However, due to its doubts that films would continue to be imported from China and Egypt, the government immediately suspended the implementation of the tariffs for those countries but agreed that if in the future there were volumes imported from China or Egypt which were harming the Brazilian market, authorities may promptly reinstate tariffs. Importing from Egypt increased in Brazil during 2023; therefore, Terphane requested the application of anti-dumping tariffs for Egypt, which was accepted by the Brazilian Government. These tariffs went into effect starting in November 2023. For films imported from India, the Brazilian authorities also reviewed measures against countervailing duties and extended those for five years as well.

In February 2024, the Brazilian Government determined that the anti-dumping measures against Mexico and United Arab Emirates should be extended for a five-year period and anti-dumping measures against Turkey should be removed.

A history of uncertain economic conditions in Brazil could adversely impact the financial condition, results of operations and cash flows of Flexible Packaging Films. For flexible packaging films produced in Brazil, selling prices and key raw material costs are principally determined in U.S. Dollars and are impacted by local economic conditions and local and global competitive dynamics. Flexible Packaging Films is exposed to foreign exchange translation risk (its functional currency is the Brazilian Real) because almost 90% of the sales of Flexible Packaging Films business unit in Brazil ("Terphane Ltda.") and substantially all of its related raw material costs are quoted or priced in U.S. Dollars while its variable conversion, fixed conversion and sales, general and administrative costs before depreciation & amortization (collectively "Terphane Ltda. Operating Costs") are quoted or priced in Brazilian Real. This mismatch, together with a variety of economic variables impacting currency exchange rates, causes volatility that could negatively or positively impact EBITDA from ongoing operations for Flexible Packaging Films. While Flexible Packaging Films hedges this exposure on a short-term basis with foreign exchange forward rate contracts, the exposure continues to exist beyond the hedging periods.

Other Business Risks

A failure in the Company's information technology systems as a result of cybersecurity attacks or other causes could negatively affect Tredegar's business. The Company depends on information technology ("IT") to record and process customer orders, manufacture and ship products in a timely manner, secure its production processes and know-how, maintain the financial accuracy of its business records and maintain personally identifiable information of its employees. An IT system failure due to computer viruses, internal or external security breaches, cybersecurity attacks or other malicious causes could disrupt our operations and prevent us from being able to process transactions with our customers, operate our manufacturing facilities and properly report transactions in a timely manner. Increased global IT security threats and cyber-crime pose a potential risk to the security and availability of the Company's IT systems, networks and services, including those that are managed, hosted, provided or used by third parties, as well as to the confidentiality, availability and integrity of the Company's IT systems have been infrequent, and Tredegar

has not experienced a material cybersecurity incident. A significant prolonged failure of or security breach of the IT systems, networks or service providers the Company relies upon, or a loss or disclosure of business or other sensitive information, or personally identifiable information, as a result of a cybersecurity incident or other cause, could result in substantial costs to the Company, damage to the Company's reputation, regulatory enforcement actions and lawsuits and could adversely affect the Company's business, results of operations, financial condition or cash flows.

The Company's results of operations, financial condition and cash flows have been and could be impacted by the macroeconomic effects of a pandemic. The COVID-19 pandemic had multiple adverse effects on the global economy, including short-term impacts affecting labor supply and causing supply chain disruptions which led to inflationary pressures. In addition, the pandemic resulted in certain after-shocks and structural shifts, which have adversely impacted Tredegar's markets.

In the event of a future pandemic, Tredegar's businesses, our suppliers, contractors and third-party logistic providers could experience conditions similar to those associated with the COVID-19 pandemic, including facility closures, labor constraints, supply chain disruptions and other challenges. These challenges could impact our ability to maintain sufficient inventory and to accurately predict demand or lead times, which could inhibit our ability to service customer demand. Additionally, a future pandemic could heighten other risks described above.

Tredegar is subject to current and future governmental regulations, including environmental laws and regulations, and could become exposed to liabilities and costs associated with such regulation. The Company is subject to regulation by local, state, federal and foreign governmental authorities. New laws and regulations, or changes to existing laws, including those relating to environmental matters (including global climate change and plastic products), and privacy matters, could subject Tredegar to significant additional capital expenditures, operating expenses or other compliance costs. Moreover, future developments in federal, state, local and international laws and regulations, including environmental laws, are difficult to predict. Environmental laws and privacy restrictions have become and are expected to continue to become increasingly strict. As a result, Tredegar expects to be subject to new environmental and privacy laws and regulations. However, any such changes are uncertain and, therefore, it is not possible for the Company to predict with certainty the amount of additional capital expenditures or operating expenses that could be necessary for compliance with respect to any such changes.

The Company is subject to the U.S. Foreign Corrupt Practices Act, Brazilian anti-corruption laws and similar anti-bribery laws in other jurisdictions, which generally prohibit companies and their intermediaries from making improper payments to foreign officials for the purpose of obtaining or retaining business. Although we have policies and procedures designed to facilitate compliance with these laws and regulations, our employees, contractors and agents may take actions in violation of our policies. Any such violation, even if prohibited by our policies, could adversely affect our business and/or our reputation.

Item 1B. UNRESOLVED STAFF COMMENTS

None.

Item 1C. CYBERSECURITY

Tredegar's business model depends on the efficiency and reliability of its information systems, networks, and essential assets, with a portion of these systems and networks being administered by third-party service providers. Tredegar's Cybersecurity Program (the "Program"), which was designed utilizing a risk-based approach, was developed to not only prevent, identify, investigate, resolve, and mitigate potential cybersecurity vulnerabilities within Tredegar but also to enhance the information security posture of Tredegar's operations involving third-party service providers.

Tredegar entrusts the third-party service providers with the responsibility to institute security measure protocols that are appropriately and proportionally tailored to the corresponding risks. Additionally, Tredegar also periodically conducts assessments of the third-party service providers' security frameworks to verify the implementation of adequate security measures, to safeguard Tredegar against potential vulnerabilities.

The Program leverages a blend of automated systems, manual operations, and external evaluations to proactively identify and mitigate potential cybersecurity threats. Key components of the program include Tredegar's Cybersecurity Incident Response Plan and Cyber Crisis Management Plan. These plans encompass a strategic approach that includes detection of threats, thorough analysis of cybersecurity incidents to determine whether timely notification to the Board of Directors is necessary, containment of incidents, eradication or mitigation of threats, recovery processes, and a comprehensive post-incident review.

To further strengthen its cybersecurity posture, Tredegar employs third-party consultants who work with the internal audit and information technology ("IT") departments to assess Tredegar's information security program and practices, including incident management, service continuity, and information security compliance programs, and identify areas for improvement.

The results of such an assessment are regularly presented to the Audit Committee. Notably, these assessments include periodic penetration tests, which allow Tredegar to identify vulnerabilities, refine procedures, and enhance its crisis management and recovery capabilities. The Program is also supported by an organizational structure, involving collaboration across various business sectors and an interdisciplinary Global Data Protection and Cybersecurity Oversight Team that meets regularly to identify information security risks and appropriate risk mitigation strategies. Additionally, because Tredegar recognizes the significant role that its employees play in information security, it provides annual formal information security training to all of its employees that covers critical topics such as phishing and email security best practices.

Tredegar's IT Director has over 10 years of cybersecurity expertise, including a robust history of similar roles, cybersecurity certifications from EC-Council and ODU Global and holds a degree in Computer Science from Universidade Catolica de Pernambuco and an MBA in IT Management from Universidade Federal de Pernambuco. Our IT Director is responsible for overseeing the Program, including the prevention, mitigation, detection, and remediation of cybersecurity incidents. Tredegar's IT Director also regularly collaborates closely with key management, including the Chief Financial Officer, General Counsel, Compliance Manager, and Human Resources Executive Director, to foster effective communication within Tredegar.

The Board is responsible for risk management, with specific oversight of cybersecurity risks being delegated to the Audit Committee. The Audit Committee receives updates from the IT Director at each of its quarterly meetings. These updates encompass an assessment of Tredegar's cybersecurity risk profile, including the efficacy of Tredegar's cybersecurity policies, procedures, strategies, and areas of emerging risk. Additionally, the Board receives annual, but often more frequent, updates on Tredegar's cybersecurity systems.

Item 2. <u>PROPERTIES</u>

General

Most of the improved real property and the other assets used in the Company's operations are owned. Certain of the owned property is subject to an encumbrance under the ABL Facility. See Note 7 "Debt and Credit Agreements" to the Consolidated Financial Statements in Item 15 for more information.

Tredegar considers the manufacturing facilities, warehouses and other properties and assets that it owns or leases to be in generally good condition. Capacity utilization at its various manufacturing facilities can vary with product mix and normal fluctuations in sales levels. The Company believes that its Bonnell Aluminum, PE Films and Flexible Packaging Films manufacturing facilities have sufficient capacity to meet current production requirements. Tredegar's corporate headquarters, which is leased, is located at 1100 Boulders Parkway, Richmond, Virginia 23225.

The Company's principal manufacturing plants and facilities as of December 31, 2023 are listed below:

Aluminum Extrusions

<u>Locations in the U.S.</u> Carthage, Tennessee Clearfield, Utah (leased) Elkhart, Indiana Newnan, Georgia Niles, Michigan	<u>Locations Outside the U.S.</u> None	<i>Principal Operations</i> Production of aluminum extrusions, fabrication and finishing
<u>PE Films</u>		
<i>Locations in the U.S.</i> Pottsville, Pennsylvania	<u>Locations Outside the U.S.</u> Guangzhou, China	<u>Principal Operations</u> Production of plastic films
	Suangzhou, China	roduction of plastic minis
Flexible Packaging Films		
Locations in the U.S.	Locations Outside the U.S.	Principal Operations
Bloomfield, New York (technical center and production facility)	Cabo de Santo Agostinho, Brazil	Production of PET-based films

Item 3. LEGAL PROCEEDINGS

The information required by this Item 3 is set forth in Note 16 "Contingencies" to the Consolidated Financial Statements in Item 15 and is hereby incorporated herein by reference.



Item 4. MINE SAFETY DISCLOSURES

None.

PART II

Item 5. <u>MARKET FOR REGISTRANT'S COMMON EQUITY, RELATED STOCKHOLDER MATTERS AND ISSUER PURCHASES OF</u> <u>EQUITY SECURITIES</u>

Tredegar's common stock is traded on the New York Stock Exchange ("NYSE") under the ticker symbol "TG". There were 34,430,769 shares of common stock held by 1,559 shareholders of record on March 8, 2024.

Dividend Information

Prior to the third quarter of 2023, Tredegar paid a regular cash dividend every quarter since becoming a public company in July 1989. Under the ABL Facility, the Company is prohibited from making dividend payments during the fiscal quarters ending September 30, 2023 through December 31, 2024. See Note 7 "Debt and Credit Agreements" to the Consolidated Financial Statements in Item 15 for more information on the Company's ABL Facility.

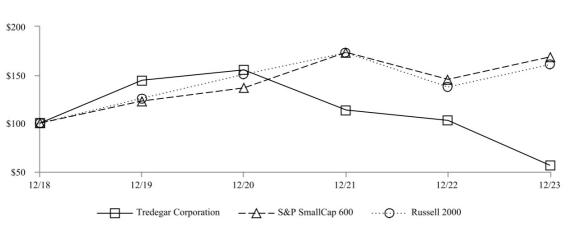
All decisions with respect to the declaration and payment of future dividends will be made by the Board in its sole discretion based upon earnings, financial condition, anticipated cash needs and other such considerations as the Board deems relevant.

Issuer Purchases of Equity Securities

On January 7, 2008, Tredegar announced that the Board approved a share repurchase program whereby management is authorized at its discretion to purchase, in the open market or in privately negotiated transactions, up to 5 million shares of the Company's outstanding common stock. The authorization has no time limit. Tredegar did not repurchase any shares in the open market or otherwise in 2023, 2022 or 2021 under this standing authorization. The maximum number of shares remaining under this standing authorization was 1,732,003 at December 31, 2023. Under the ABL Facility, the Company is prohibited from making share repurchases during the fiscal quarters ending September 30, 2023 through December 31, 2024.

Stock Performance Graph

The following graph compares cumulative total shareholder returns for Tredegar, the S&P SmallCap 600 Stock Index (an index comprised of companies with market capitalizations similar to Tredegar) and the Russell 2000 Index for the five years ended December 31, 2023. Tredegar is part of both the S&P SmallCap 600 Index and Russell 2000 Index.



COMPARISON OF 5 YEAR CUMULATIVE TOTAL RETURN*

Among Tredegar Corporation, the S&P SmallCap 600 Index, and the Russell 2000 Index

*\$100 invested on 12/31/18 in stock or index, including reinvestment of dividends. Fiscal year ending December 31.

Copyright[©] 2023 Standard & Poor's, a division of S&P Global. All rights reserved. Copyright[©] 2023 Russell Investment Group. All rights reserved.

Item 6. [RESERVED]

Item 7. MANAGEMENT'S DISCUSSION AND ANALYSIS OF FINANCIAL CONDITION AND RESULTS OF OPERATIONS

The following discussion and analysis of our financial condition and results of operations focuses on and is intended to clarify the results of our operations, certain changes in our financial position, liquidity, capital structure and business developments for the periods covered by the consolidated financial statements included in this Form 10-K. This discussion should be read in conjunction with, and is qualified by reference to, the other related information including, but not limited to, the audited consolidated financial statements (including the notes thereto) and the description of our business, all as set forth in this Form 10-K, as well as the risk factors discussed above in Item 1A.

This section provides discussion and a year-to-year comparison for the years ended December 31, 2023 and 2022.

Business Overview

General

Tredegar Corporation is an industrial manufacturer with three primary businesses: custom aluminum extrusions for the North American B&C, automotive and specialty end-use markets through its Aluminum Extrusions segment; surface protection films for high-technology applications in the global electronics industry through its PE Films segment; and specialized polyester films primarily for the Latin American flexible packaging market through its Flexible Packaging Films segment. With approximately 1,900 employees, the Company operates manufacturing facilities in North America, South America, and Asia.

EBITDA from ongoing operations is the measure of segment profit and loss used by Tredegar's chief operating decision maker ("CODM") for purposes of assessing financial performance. The Company uses sales less freight ("net sales") as its measure of revenues from external customers at the segment level. This measure is separately included in the financial information regularly provided to the CODM.

Earnings before interest and taxes ("EBIT") from ongoing operations is a non-GAAP financial measure included in the reconciliation of segment financial information to consolidated results for the Company in Note 13 "Business Segments" to the Consolidated Financial Statements in Item 15. EBIT is not intended to represent the stand-alone results for Tredegar's ongoing operations under GAAP and should not be considered as an alternative to net income (loss) as defined by GAAP. We believe that EBIT is a widely understood and utilized metric that is meaningful to certain investors and that including this financial metric in the reconciliation of management's performance metric, EBITDA from ongoing operations, provides useful information to those investors that primarily utilize EBIT to analyze the Company's core operations.

Sales were \$704.8 million in 2023 compared to \$938.6 million in 2022. Net income (loss) was \$(105.9) million (\$(3.10) per diluted share) in 2023, compared with net income (loss) of \$28.5 million (\$0.84 per diluted share) in 2022.

2023 Financial Results Highlights

- EBITDA from ongoing operations for Aluminum Extrusions of \$38.0 million was \$28.8 million lower than the year of 2022.
- EBITDA from ongoing operations for PE Films of \$11.2 million was \$0.7 million lower than the year of 2022.
- EBITDA from ongoing operations for Flexible Packaging Films of \$4.4 million was \$23.1 million lower than the year of 2022.

Gains and losses associated with exit and disposal activities, plant shutdowns, asset impairments, restructurings and other items are described in *Results of Operations* below.



Results of Operations

2023 versus 2022

The following table presents a bridge of consolidated net income (loss) from the year of 2022 to the year of 2023 with related management's discussion and analysis below the table.

(In thousands)	
Net income (loss) for the year ended December 31, 2022	\$ 28,455
Income tax expense (benefit)	4,389
Income (loss) before income taxes for the year ended December 31, 2022	32,844
Change in income (loss) from increases (decreases) in the following items:	
Sales	(233,739)
Other income (expense), net	 (3,156)
Total	(236,895)
Change in income (loss) from (increases) decreases in the following items:	
Cost of goods sold	164,932
Freight	8,049
Selling, general and administrative	2,583
Research and development	2,453
Interest expense	(6,617)
Pension settlement loss	(92,291)
Goodwill impairment	(34,891)
Other	(197)
Total	44,021
Income (loss) before income taxes for the year ended December 31, 2023	(160,030)
Income tax expense (benefit)	(54,125)
Net income (loss) for the year ended December 31, 2023	\$ (105,905)

Sales in 2023 decreased by 24.9% compared with 2022. Net sales decreased 25.6% in Aluminum Extrusions primarily due to lower sales volume and the pass-through of lower metal costs. Net sales decreased 21.3% in PE Films primarily due to lower volume in Surface Protection, resulting from weak demand in the consumer electronics market and customer inventory corrections during 2023. Net sales decreased in Flexible Packaging Films by 24.9% primarily due to lower sales volume and lower margin that the Company believes are driven by excess global capacity and competition in Brazil from imports, partially offset by favorable product mix. For more information on changes in net sales and volume, see the *Segment Operations Review* section below.

Other income (expense), net was \$(2.1) million in 2023 compared to \$1.0 million in 2022. The change in other income (expense), net was primarily due a \$2.0 million charge to adjust the initial purchase price of the nonparticipating single premium group annuity contract as a result of the routine administrative process to transition the pension plan. Also, there was cash consideration of \$0.3 million received in January 2023 compared to \$1.4 million received in May 2022 related to customary post-closing adjustments on the sale of the investment in kaleo, Inc., which was sold in December 2021. See Note 9 "Other Income (Expense), net" to the Consolidated Financial Statements in Item 15 for additional information.

Consolidated gross profit (sales minus cost of goods sold and freight) as a percentage of sales (gross profit margin) was 11.2% in 2023 versus 14.9% in 2022.

- The gross profit margin in Aluminum Extrusions decreased primarily due to: lower volume; higher labor and employee-related costs; lower labor productivity in the first half of 2023; higher supply expense (including higher paint expense associated with a shift to more painted product throughout 2023 and inflationary costs for other supplies); and higher freight rates; partially offset by higher pricing (primarily in the first quarter of 2023); lower utility costs; and favorable LIFO inventory adjustments in 2023 versus 2022. Additionally, the timing of the flow through under the first-in first-out method of aluminum raw material costs passed through to customers, previously acquired at higher prices in a quickly changing commodity pricing environment, resulted in a charge of \$1.1 million in 2023 versus a benefit of \$0.1 million in 2022.
- The gross profit margin in PE Films increased primarily due to higher overwrap films contribution margin associated with higher volume and favorable mix, cost improvements and favorable LIFO inventory adjustments for both Surface

Protection and overwrap films in 2023 versus 2022, partially offset by lower contribution margin for Surface Protection associated with a market slowdown, customer inventory corrections for non-transitioning products and for previously disclosed customer product transitions.

 The gross profit margin in Flexible Packaging Films decreased primarily due to lower sales volume, lower selling prices from the pass-through of lower resin costs and margin pressures and higher fixed and variable costs, partially offset by lower raw material costs.

For more information on changes in operating costs and expenses, see the Segment Operations Review section below.

As a percentage of sales, selling, general and administrative ("SG&A") and R&D expenses were 11.3% in 2023 compared with 9.1% in 2022. While SG&A and R&D expenses decreased 3.3% and 39.5% year-over-year, sales decreased \$233.7 million or 24.9% compared with the prior year period. Lower SG&A spending was primarily due to lower employee-related compensation and lower stock-based compensation, partially offset by higher professional fees associated with business development activities.

For more information on changes in interest expense, see the "Corporate Expenses, Interest and Other" section of the *Segment Operations Review* section below.

During 2023, the Company settled the pension plan, which resulted in a pre-tax pension settlement loss in the consolidated results of operation of \$92.3 million. On November 3, 2023, the pension plan termination and settlement process was completed, and the Company's relevant pension plan obligation was transferred to Massachusetts Mutual Life Insurance Company. See Note 8 "Retirement Plans and Other Postretirement Benefits" to the Consolidated Financial Statements in Item 15 for more information.

During 2023, a non-cash partial goodwill impairment of \$34.9 million was recognized, see Note 1 "Nature of Operations and Summary of Significant Accounting Policies" to the Consolidated Financial Statements in Item 15 for more information.

The effective tax rate used to compute income taxes for the year of 2023 was 33.8%, compared to 13.4% in 2022. The increase in the effective tax rate is primarily due to tax benefits previously recorded in other comprehensive income (loss) that were released as a result of the pension plan termination, partially offset by a reduction in Brazilian tax incentives as a percentage of income. The stranded taxes released with the termination of the pension plan represent the effect of the change in federal and state tax rates on pension-related deferred tax items initially recorded in other comprehensive income. The related stranded taxes were released in full in 2023. See Note 12 "Income Taxes" to the Consolidated Financial Statements in Item 15 for additional information.

Pre-tax gains and losses associated with plant shutdowns, asset impairments, restructurings and other items in 2023 detailed below are shown in the statements of net sales and EBITDA from ongoing operations by segment table in Note 13 "Business Segments" to the Consolidated Financial Statements in Item 15 and are included in "Asset impairments and costs associated with exit and disposal activities, net of adjustments" in the consolidated statements of income, unless otherwise noted.

(\$ in millions)	 Q1	Q2	Q3	Q4	2023
Aluminum Extrusions:					
(Gains) losses associated with plant shutdowns, asset impairments and restructurings:					
Other restructuring costs - severance	\$ — \$	— \$	0.1 \$	— \$	6 0.1
(Gains) losses from sale of assets, investment writedowns and other items:					
Consulting expenses for ERP/MES project ¹	—		1.2	0.6	1.8
Storm damage to the Newnan, Georgia plant ¹	0.6	(0.2)	0.1		0.5
Legal fees associated with the Aluminum Extruders Trade Case ¹				0.5	0.5
Total for Aluminum Extrusions	\$ 0.6 \$	(0.2) \$	1.4 \$	1.1	S 2.9
PE Films:					
(Gains) losses associated with plant shutdowns, asset impairments and restructurings:					
Impairment of Richmond, Virginia Technical Center assets ³	\$ — \$	— \$	3.4 \$	0.1	3.5
Richmond, Virginia Technical Center closure expenses, including severance ³			1.2	0.1	1.3
Richmond, Virginia Technical Center accelerated depreciation ³	—	—	—	0.3	0.3
Richmond, Virginia Technical Center lease modification ³	—	—	—	(0.1)	(0.1
Goodwill impairment ³	—	15.4	19.5	—	34.9
Total for PE Films	\$ — \$	15.4 \$	24.1 \$	0.4	s 39.9
Flexible Packaging Films:					
(Gains) losses associated with plant shutdowns, asset impairments and restructurings:					
Other restructuring costs - severance	\$ 0.1 \$	— \$	— \$	\$	6 0.1
Total for Flexible Packaging Films	\$ 0.1 \$	— \$	— \$	— 5	6 0.1
Corporate:					
(Gain) losses from sale of assets, investment writedowns and other items:					
Professional fees associated with business development activities ¹	\$ 0.2 \$	1.5 \$	2.9 \$	0.7	5.3
Professional fees associated with remediation activities related to internal control over financial reporting ¹	0.5	0.5	0.2	0.8	2.0
Write-down of investment in Harbinger Capital Partners Special Situations Fund ²		0.2			0.2
Group annuity contract premium expense ²	—			2.0	2.0
Net periodic benefit cost for the frozen defined benefit pension plan in process of termination ⁴	3.4	3.4	3.1	0.9	10.8
Pension settlement loss ⁴	_	_	25.6	66.7	92.3
Total for Corporate	\$ 4.1 \$	5.6 \$	31.8 \$	71.1	5 112.0

Included in Setting, K&D and general expenses" in the consolidated statements of income.
 Included in "Other income (expense), net" in the consolidated statements of income.
 For more information, see the "PE Films" section below.
 For more information, see the "Status of Current Corporate Strategic Initiatives" section below and Note 4 "Retirement Plans and Other Postretirement Benefits to the Consolidated Financial Statements in Item 15.

Average total debt outstanding and interest rates were as follows:

(In millions, except percentages)	2023	2022	
Floating-rate debt with interest charged on a rollover basis plus a credit spread:			
Average total outstanding debt balance	\$ 152.3	\$	114.5
Average interest rate	7.2 %	1	3.5 %

Segment Operations Review

Aluminum Extrusions

A summary of results for Aluminum Extrusions is provided below:

		Year Ended December 31, 2023 2022			Favorable/ (Unfavorable)
(In thousands, except percentages)					% Change
Sales volume (lbs)		138,451		174,670	(20.7)%
Net sales	\$	474,803	\$	637,872	(25.6)%
Ongoing operations:					
EBITDA	\$	37,976	\$	66,800	(43.1)%
Depreciation & amortization		(17,927)		(17,414)	(2.9)%
EBIT	\$	20,049	\$	49,386	(59.4)%
Capital expenditures	\$	20,339	\$	23,664	

Net sales in 2023 decreased 25.6% versus 2022 primarily due to lower sales volume and the pass-through of lower metal costs.

EBITDA from ongoing operations decreased \$28.8 million in 2023 versus 2022, primarily due to:

- Lower volume (\$29.6 million), higher labor and employee-related costs (\$4.5 million), lower labor productivity in the first half of 2023 (\$0.9 million), higher supply expense, including higher paint expense associated with a shift to more painted product throughout 2023 and inflationary costs for other supplies (\$1.2 million), higher freight rates (\$0.8 million) and higher SG&A expenses (\$1.5 million); partially offset by higher pricing, primarily in the first quarter of 2023 (\$4.0 million), and lower utility costs (\$2.3 million);
- The timing of the flow-through under the FIFO method of aluminum raw material costs passed through to customers, previously acquired at higher prices in a quickly changing commodity pricing environment, resulted in a charge of \$1.1 million in 2023 versus a benefit of \$0.1 million in 2022; and
- Inventories accounted for under the last in, first out ("LIFO") method resulted in a benefit of \$1.2 million in 2023 versus a charge of \$2.9 million in 2022. In addition, the Company recorded an unfavorable out-of-period adjustment of \$0.6 million related to inventory and accrued labor costs in the third quarter and fourth quarters of 2022.

Aluminum Extrusions believes that it has adequate supply agreements for aluminum raw materials in 2024. See discussion of quantitative and qualitative disclosures about market risk in Item 7A in this Form 10-K for additional information on aluminum price trends.

Projected Capital Expenditures and Depreciation & Amortization

Capital expenditures for Bonnell Aluminum are projected to be \$9 million in 2024, including \$4 million for productivity projects and \$5 million for capital expenditures required to support continuity of operations. The projected spending reflects stringent spending measures that the Company has implemented to control its financial leverage (see the *Liquidity and Capital Resources* section for more information). The multi-year implementation of the new ERP/MES has been reorganized with an extended implementation period. As a result, the earliest "go-live" date for the new ERP/MES is 2025. The ERP/MES project commenced in 2022, with spending to-date of approximately \$21 million. Depreciation expense is projected to be \$16 million in 2024.

<u>PE Films</u>

A summary of results for PE Films is provided below:

	Year Ended December 31,			Favorable/ (Unfavorable)
(In thousands, except percentages)	 2023 2022		% Change	
Sales volume (lbs)	29,355		32,873	(10.7)%
Net sales	\$ 76,763	\$	97,571	(21.3)%
Ongoing operations:				
EBITDA	\$ 11,217	\$	11,949	(6.1)%
Depreciation & amortization	(6,522)		(6,280)	(3.9)%
EBIT	\$ 4,695	\$	5,669	(17.2)%
Capital expenditures	\$ 1,772	\$	3,289	

Net sales in 2023 decreased 21.3% versus 2022, primarily due to lower volume in Surface Protection, resulting from weak demand in the consumer electronics market and customer inventory corrections during 2023. Sales volume in 2023 for surface protection films declined 22% and increased 2% for overwrap films versus 2022.

EBITDA from ongoing operations in 2023 decreased \$0.7 million versus 2022 primarily due to:

- A \$5.7 million decrease from Surface Protection:
 - Lower contribution margin for non-transitioning products associated with a market slowdown and customer inventory corrections (\$11.1 million) and for previously disclosed customer product transitions (\$0.7 million), partially offset by favorable pricing (\$0.5 million), operating efficiencies (\$2.6 million) and cost improvements (\$3.2 million);
 - The pass-through lag associated with resin costs (\$0.3 million charge in 2023 versus a benefit of \$0.5 million in 2022);
 - A foreign currency transaction gain of \$0.2 million in 2023 versus a gain of \$0.8 million in 2022; and
 - Inventories accounted for under the LIFO method resulted in a benefit of \$1.0 million in 2023 versus a charge of \$0.1 million in 2022.
- A \$5.0 million increase from overwrap films primarily due:
 - Higher contribution margin associated with higher volume and favorable mix (\$1.3 million), cost improvements (\$3.1 million) and lower SG&A (\$0.4 million);
 - The pass-through lag associated with resin costs (a charge of \$0.2 million in 2023 versus a benefit of \$0.4 million in 2022); and
 - Inventories accounted for under the LIFO method resulted in a benefit of \$0.3 million in 2023 versus a charge of \$0.4 million in 2022.

In August 2023, the Company adopted a plan to close the PE Films technical center in Richmond, VA and reduce its efforts to develop and sell films supporting the semiconductor market. Future research and development activities for PE Films will be performed at the facility in Pottsville, PA. PE Films continues to have new business opportunities primarily relating to surface protection films that protect components of flat panel and flexible displays. The Company anticipates all activities to cease at the PE Films technical center in Richmond, VA, by the end of the first quarter of 2024. The Company recognized total expense incurred through December 31, 2023 associated with exit activities of \$1.3 million for: (i) severance and related costs (\$0.9 million) and (ii) building closure costs (\$0.4 million). In addition, the Company recognized a non-cash asset impairment (\$3.5 million), accelerated depreciation (\$0.3 million) and a gain on the lease modification (\$0.1 million). Net annual cash savings of \$3.4 million are anticipated, which began in the fourth quarter of 2023.

Projected Capital Expenditures and Depreciation & Amortization

Capital expenditures for PE Films are projected to be \$2 million in 2024, including \$1 million for productivity projects and \$1 million for capital expenditures required to support continuity of current operations. Depreciation expense is projected to be \$6 million in 2024. There is no amortization expense for PE Films.



Flexible Packaging Films

A summary of results for Flexible Packaging Films is provided below:

	Year Ended				F 11/
		December 31,			Favorable/ (Unfavorable)
(In thousands, except percentages)		2023		2022	% Change
Sales volume (lbs)		88,536		106,685	(17.0)%
Net sales	\$	126,326	\$	168,139	(24.9)%
Ongoing operations:					
EBITDA	\$	4,383	\$	27,452	(84.0)%
Depreciation & amortization		(2,865)		(2,444)	(17.2)%
EBIT	\$	1,518	\$	25,008	(93.9)%
Capital expenditures	\$	4,323	\$	8,151	

Net sales in 2023 decreased 24.9% compared to 2022, primarily due to lower sales volume and lower margin that the Company believes were driven by excess global capacity and competition in Brazil from imports, partially offset by favorable product mix.

EBITDA from ongoing operations in 2023 decreased by \$23.1 million versus 2022, primarily due to:

- Lower selling prices from the pass-through of lower resin costs and margin pressures (\$17.6 million), lower sales volume (\$9.7 million), higher fixed costs (\$1.0 million, primarily due to under absorption from lower production volumes) and higher variable costs (\$1.3 million, including higher costs resulting from quality issues), partially offset by lower raw material costs (\$5.9 million) and lower SG&A expenses (\$2.3 million);
- Foreign currency transaction losses (\$0.3 million) in 2023 compared to foreign currency transaction losses (\$0.2 million) in 2022; and
- Net unfavorable foreign currency translation of Real-denominated operating costs (\$1.4 million) in 2023 versus 2022.

Projected Capital Expenditures and Depreciation & Amortization

Capital expenditures are projected to be \$4 million in 2024, for capital expenditures required to support continuity of current operations. Depreciation expense is projected to be \$3 million in 2024. Amortization expense is projected to be \$0.1 million in 2024.

Corporate Expenses, Interest and Other

Corporate expenses, net in 2023 decreased by \$1.8 million compared to 2022, primarily due to lower pension expense as a result of the pension plan termination completed in 2023 (\$3.7 million), lower accruals for employee-related compensation (\$2.1 million) and lower stock-based compensation (\$1.4 million), partially offset by higher professional fees associated with business development activities (\$3.2 million) and a charge to adjust the initial purchase price of the nonparticipating single premium group annuity contract as a result of the routine administrative process to transition the pension plan (\$2.0 million).

Interest expense was \$11.6 million in 2023 in comparison to \$5.0 million in 2022, primarily due to higher weighted average total debt outstanding, higher interest rates and the write-off of \$1.1 million of deferred financing fees.

Status of Current Corporate Strategic Initiatives

The status of current corporate strategic initiatives is as follows:

Agreement to Sell Terphane

On September 1, 2023, the Company announced that it had entered into a definitive agreement to sell Terphane to Oben Group (the "Contingent Terphane Sale"). Completion of the sale is contingent upon the satisfaction of customary closing conditions, including the receipt of certain competition filing approvals by authorities in Brazil and Colombia. On October 27, 2023, the Company filed the requisite competition forms with the Administrative Council for Economic Defense ("CADE") in Brazil. The regulatory review process is ongoing and in line with the Company's expectations. CADE's maximum deadline for completing its review is no later than November 18, 2024. The merger review regarding the transaction was cleared by the Colombian authority in early February 2024.

As of December 31, 2023, the Company has reported results for Terphane as a continuing operation, given the early stage of the approval process by authorities. If the Contingent Terphane Sale transaction is completed, the Company expects to realize after-tax cash proceeds of \$85 million after deducting projected Brazil withholding taxes, escrow funds, U.S. capital



gains taxes and transaction costs. Actual after-tax net proceeds may differ from this estimate due to possible changes in deductions and the Company's tax situation during the potentially lengthy interim period to the closing date.

Pension Plan Termination

On September 27, 2023, the Company borrowed \$30 million under the Prior Credit Agreement (as defined below) in anticipation of the final funding expected for terminating its defined benefit pension plan obligation. On October 31, 2023, the Company used this cash to contribute \$27.7 million to fully fund the pension plan with the amount necessary to purchase from Massachusetts Mutual Life Insurance Company a nonparticipating single premium group annuity contract for \$157.5 million, subject to final premium adjustments. On November 3, 2023, the pension plan termination and settlement process was completed, and the Company's relevant pension plan obligation was transferred to Massachusetts Mutual Life Insurance Company. This completed the pension plan termination process that began in February 2022. During 2023, the Company recognized a pre-tax pension settlement loss of \$92.3 million.

Liquidity and Capital Resources

The Company continuously focuses on working capital management. Measures such as days sales outstanding ("DSO"), days inventory outstanding ("DIO") and days payables outstanding ("DPO") are used to evaluate changes in working capital. Changes in operating assets and liabilities from December 31, 2022 to December 31, 2023 are summarized below.

- Accounts and other receivables decreased \$16.6 million or 19.6%.
 - Accounts and other receivables in Aluminum Extrusions decreased \$15.4 million primarily due to lower sales volume and the pass-through of lower metal costs. DSO (computed using trailing 12 months net sales and a rolling 12-month average of accounts and other receivables balances) was approximately 45.1 days in 2023 and 48.7 days in 2022.
 - Accounts and other receivables in PE Films increased \$0.6 million primarily due to higher sales volume in overwrap films, partially offset by lower sales volume in Surface Protection. DSO was approximately 26.3 days in 2023 and 30.3 days in 2022.
 - Accounts and other receivables in Flexible Packaging Films decreased \$1.9 million primarily due to lower sales. DSO was approximately 38.1 days in 2023 and 41.1 days in 2022.
- Inventories decreased \$45.7 million or 35.8%.
 - Inventories in Aluminum Extrusions decreased \$24.1 million primarily due to decreased raw material levels which align to lower demand and strict working capital targets, partially offset by a LIFO inventory benefit of \$1.2 million in 2023 versus a charge of \$2.9 million in 2022. DIO (computed using trailing 12 months costs of goods sold calculated on a FIFO basis and a rolling 12-month average of inventory balances calculated on the FIFO basis) was approximately 51.6 days in 2023 and 53.6 days in 2022.
 - Inventories in PE Films decreased \$1.9 million due to lower raw materials costs, partially offset by a LIFO inventory benefit of \$1.3 million in 2023 versus a charge of \$0.5 million in 2022. The DIO was approximately 57.2 days in 2023 and 66.8 days in 2022.
 - Inventories in Flexible Packaging Films decreased \$19.7 million primarily due to lower raw material purchases, lower work-in-process and finished goods levels as a result of lower sales volume. DIO of approximately 117.7 days in 2023 was higher compared to 108.0 days for 2022 due to the lower 12-month average of costs of goods sold as a result of lower sales volume and lower margin that the Company believes are driven by excess global capacity and competition in Brazil from imports.
- Net property, plant and equipment decreased by \$3.0 million or 1.6% primarily due to depreciation expense (\$25.8 million) and the impairment of assets from the closure of the Richmond, VA technical center (\$3.5 million), partially offset by capital expenditures (\$25.6 million).
- Identifiable intangible assets, net decreased by \$1.8 million or 15.7% primarily due to amortization expense.
- Deferred income tax assets increased \$11.1 million or 80.1% primarily due to an increase in net operating loss, tax credit and interest limitation carryforwards. Deferred tax liabilities related to intangible amortization and depreciation decreased \$11.8 million while deferred taxes assets related to pension, employee benefits and inventory decreased \$10.6 million. See Note 12 "Income Taxes" to the Consolidated Financial Statements in Item 15 for additional information.
- Accounts payable decreased by \$19.9 million or 17.3%.
 - Accounts payable in Aluminum Extrusions decreased \$15.7 million, primarily due to lower raw material purchases to align with demand and strict working capital targets. DPO (computed using trailing 12 months costs of goods sold calculated on a FIFO basis and a rolling 12-month average of accounts payable balances) was approximately 49.8 days in 2023 and 64.2 days in 2022.



- Accounts payable in PE Films remained relatively flat. DPO of approximately 43.4 days in 2023 was lower compared to 51.0 days for 2022 due to lower raw materials associated with overwrap films.
- Accounts payable in Flexible Packaging Films decreased \$3.9 million, primarily due to lower raw material purchases, lower work-in-process, and finished goods levels as a result of lower sales volume. DPO was approximately 61.7 days in 2023 and 72.4 days in 2022.

Net cash provided by operating activities was \$24.0 million in 2023 compared to net cash used in operating activities of \$20.8 million in 2022. The change in operating activities is primarily due to pension plan contributions of \$27.7 million in 2023 compared to \$50 million in 2022 and improved working capital due to factors discussed earlier in this section relating to accounts and other receivables, inventories and accounts payable.

Net cash used in investing activities was \$26.2 million in 2023 compared to \$35.5 million in 2022. The change in investing activities is primarily due to lower capital expenditure spending (\$10.4 million).

Net cash used in financing activities was \$4.5 million in 2023 compared to net cash provided by financing activities of \$45.4 million in 2022. The change in financing activities is primarily due to lower net borrowings (\$55.6 million) under the ABL Facility and the Prior Credit Agreement and Terphane Brazil Loan (defined below), higher deferred financing costs (\$2.8 million), partially offset by lower dividends paid in 2023 (\$8.1 million).

At December 31, 2023, Tredegar had cash, cash equivalents and restricted cash of \$13.5 million, including funds held in locations outside the U.S. of \$9.8 million.

Debt and Credit Agreements

<u>ABL Facility</u>

On August 3, 2023, the Company entered into Amendment No. 2 to the Second Amended and Restated Credit Agreement (collectively the "Prior Credit Agreement"), which amended the financial covenants and decreased aggregate borrowings from \$375 million to \$200 million.

On December 27, 2023, the Company entered into Amendment No. 3 (the "ABL Facility") to the Prior Credit Agreement, which provides the Company with \$180 million senior secured asset-based revolving credit facility that will expire on June 30, 2026. The ABL Facility is secured by substantially all assets of the Company and its domestic subsidiaries, including equity in certain material first-tier foreign subsidiaries. Availability for borrowings under the ABL Facility is governed by a borrowing base, determined by the application of specified advance rates against eligible assets, including a portion of trade accounts receivable, inventory, cash and cash equivalents, owned real properties, and owned machinery and equipment. Upon the earlier of March 31, 2025 or the date the Company receives the proceeds from the sale of Terphane (the "ABL Adjustment Date"), the \$180 million ABL Facility will be reduced to \$125 million. As of December 31, 2023, availability under the ABL Facility was \$22.9 million, after reducing the availability by the aggregate outstanding borrowings of \$126.3 million, standby letters of credit of \$13.1 million and the Minimum Liquidity (as defined in the ABL Facility) financial covenant.

Under the terms of the ABL Facility, certain domestic bank accounts are subject to blocked account agreements, each of which contains a springing feature whereby the lenders may exercise control over those accounts during a cash dominion period (any such period, a "Cash Dominion Period"). A Cash Dominion Period was implemented on the date of the closing of the ABL Facility and will remain in effect at all times prior to the ABL Adjustment Date. After the ABL Adjustment Date, a Cash Dominion Period goes into effect if availability under the ABL Facility falls below 12.5% or an Event of Default (as defined in the ABL Facility) occurs. The Company would then be subject to the Cash Dominion Period until the Event of Default is waived or ABL Facility availability is above 12.5% of the \$125 million aggregate commitment for 30 consecutive days. Receipts that have not yet been applied to the ABL Facility are classified as restricted cash in the Company's consolidated balance sheets.

The financial covenants in the ABL Facility, which are reported to lenders on a monthly basis, include:

• Until the ABL Adjustment Date, the Company is required to maintain (i) minimum Credit EBITDA (as defined in the ABL Facility), as of the end of each fiscal month for the 12-month period then ended (presented below) and (ii) a Minimum Liquidity (as defined in the ABL Facility) of \$10.0 million.

December 2023	\$ 21	1,070
January 2024	2	1,110
February 2024	18	8,750
March 2024	16	6,640
April 2024	19	9,780
May 2024	19	9,660
June 2024	19	9,450
July 2024	21	1,860
August 2024	22	2,830
September 2024	25	5,370
October 2024	20	6,070
November 2024	27	7,640
December 2024	29	9,640
January 2025	29	9,740
February 2025	29	9,850
March 2025	\$ 29	9,980

• Following the ABL Adjustment Date, the foregoing financial covenants will cease to exist and will be replaced with a minimum fixed charge coverage ratio of 1.00:1.00 that will be triggered in the event that availability is less than 10% of \$125 million commitment amount and continuing thereafter until availability is greater than 10% of the \$125 million commitment amount for 30 consecutive days.

The computation of Credit EBITDA, as defined in the ABL Facility, is presented below.

Computations of Credit EBITDA (as defined in the ABL Facility) as of and for the Twelve Months Ended December 31, 2023 *	
omputations of Credit EBITDA for the twelve months ended December 31, 2023 (in thousands):	
Net income (loss)	(105,905
Plus:	(
After-tax losses related to discontinued operations	
Total income tax expense for continuing operations	
Interest expense	11,607
Depreciation and amortization expense for continuing operations	27,683
All non-cash losses and expenses, plus cash losses and expenses not to exceed \$10,000, for continuing operations that are classified as unusual, extraordinary or which are related to plant shutdowns, asset impairments and/or restructurings (cash-related of \$8,749)	139,860
Charges related to stock option grants and awards accounted for under the fair value-based method	231
Losses related to the application of the equity method of accounting	
Losses related to adjustments in the estimated fair value of assets accounted for under the fair value method of accounting	
Fees, costs and expenses incurred in connection with the amendment process	
Terphane sale transaction costs in an amount not to exceed \$10,000	5,038
Minus:	
After-tax income related to discontinued operations	
Total income tax benefits for continuing operations	(54,125
Interest income	(522
All non-cash gains and income, plus cash gains and income in excess of \$10,000, for continuing operations that are classified as unusual, extraordinary or which are related to plant shutdowns, asset impairments and/or restructurings	(100
Income related to changes in estimates for stock option grants and awards accounted for under the fair value-based method	
Income related to the application of the equity method of accounting	
Income related to adjustments in the estimated fair value of assets accounted for under the fair value method of accounting	(262
Plus cash dividends declared on investments in an amount not to exceed \$10,000 for such period	
Plus or minus, as applicable, pro forma EBITDA adjustments associated with acquisitions and asset dispositions	
Plus or minus, as applicable, pro forma EBITDA adjustments to pension expense associated with the early payment of pension obligations	10,664
Credit EBITDA \$	34,169

^c Credit EBITDA is not intended to represent net income (loss) or cash flow from operations as defined by GAAP and should not be considered as an alternative to either net income (loss) or to cash flow.

The computation of the ABL Facility availability and Minimum Liquidity covenant, as defined in the ABL Facility, is presented below.

		Year Ended	
	I	December 31,	
(In thousands, except percentages)		2023	
Maximum aggregate principal	\$	180,000	
Maximum borrowing limit per the Borrowing base as defined in the ABL Facility (includes eligible domestic cash and cash			
equivalents of \$3,846)	\$	172,286	
ABL Facility outstanding debt (matures on June 30, 2026)		126,322	
Outstanding standby letters of credit		13,080	
ABL Facility availability	\$	32,884	
Minimum Liquidity covenant		10,000	
ABL Facility availability in excess of Minimum Liquidity covenant	\$	22,884	

In addition to the financial covenants, the ABL Facility contains restrictive covenants, including covenants that restrict the Company's ability to pay dividends and repurchase shares of its common stock.

As of December 31, 2023, the Company was in compliance with all debt covenants.

Terphane Brazil Loan

On October 26, 2023, Terphane Ltda., the Company's wholly owned subsidiary in Brazil, borrowed \$20 million secured by certain of its assets ("Terphane Brazil Loan"). This U.S. Dollar borrowing matures on October 30, 2028. The Company expects that the Terphane Brazil Loan will be repaid (and collateral released) upon the closing of the Contingent Terphane Sale. On October 26, 2023, the Company borrowed \$20 million from Terphane Brazil (the "Intercompany Loan") at the same interest rate as the Terphane Brazil Loan, thereby transferring the funds to the U.S. The Company will repay the Intercompany Loan in conjunction with the closing of the Contingent Terphane Sale.

For more information on the ABL Facility and the Terphane Brazil Loan, see Note 7 "Debt and Credit Agreements" to the Consolidated Financial Statements in Item 15.

The Company believes that existing borrowing availability, current cash balances and cash flow from operations will be sufficient to satisfy short term material cash requirements related to working capital, capital expenditure, and debt repayments for at least the next 12 months. In the longer term, liquidity will depend on many factors, including the results of operations, the timing and extent of capital expenditures, changes in operating plans, or other events that would cause the Company to seek additional financing in future periods. In addition, the completion of the Contingent Terphane Sale would provide additional liquidity.

Material Cash Requirements for Known Contractual and Other Obligations

The Company's material cash requirements from known contractual and other obligations as of December 31, 2023 were as follows:

Debt and interest payments

As of December 31, 2023, the Company had outstanding debt from the ABL Facility of \$126.3 million with contractual payments due in June 2026. Estimated future interest payments associated with the ABL Facility total \$28.6 million, with \$11.5 million payable within the next 12 months.

As of December 31, 2023, Terphane Ltda., the Company's wholly owned subsidiary in Brazil, had outstanding debt of \$20.0 million under the Terphane Brazil Loan. Estimated future interest payments associated with the Terphane Brazil Loan total \$7.9 million, with \$2.3 million payable within the next 12 months.

Capital expenditure commitments

See "*Projected Capital Expenditures and Depreciation & Amortization*" within "*Segment Operations Overview*" above in this Item 7 for discussion of the Company's planned investment in capital expenditures in 2024, of which \$1.2 million are contractual commitments that existed as of December 31, 2023.

Operating Leases

The Company enters into various operating leases primarily for real estate, office equipment and vehicles. See Note 4 "Leases" to the Consolidated Financial Statements in Item 15 for additional information.



Uncertain Tax Positions

As of December 31, 2023, unrecognized tax benefits on uncertain tax positions were \$0.7 million. Tax payments resulting from the successful challenge by the taxing authority on uncertain tax positions taken by Tredegar would possibly result in the payment of estimated interest and penalties of \$0.2 million if tax payments were made as a result of a successful challenge by the taxing authority on uncertain tax positions. Due to uncertainties in the timing of potential tax audits, the timing of the resolution of these positions is uncertain. Therefore, the Company is unable to make a reasonably reliable estimate of the timing of payments beyond 12 months. See Note 12 "Income Taxes" to the Consolidated Financial Statements in Item 15 for additional information.

Off-Balance Sheet Arrangements

The Company has no material off-balance sheet arrangements that have had or are reasonably likely to have a material current or future effect on its financial condition, changes in financial condition, revenues or expenses, results of operations, liquidity, capital expenditures or capital resources.

From time to time, the Company enters into transactions with third parties in connection with the sale of assets or businesses in which it agrees to indemnify the buyers or third parties involved in the transaction, or the sellers or third parties involved in the transaction agree to indemnify Tredegar, for certain liabilities or risks related to the assets or business. Also, in the ordinary course of business, the Company may enter into agreements with third parties for the sale of goods or services that may contain indemnification provisions. In the event that an indemnification claim is asserted, liability for indemnification payments may be limited or barred by a monetary cap, a time limitation, or a deductible or basket. For these reasons, the Company is unable to estimate the maximum potential amount of the potential future liability under the indemnification provisions, when future payment is probable and the amount is reasonably estimable. The Company discloses contingent liabilities if the probability of loss is reasonably possible and material.

Critical Accounting Policies and Estimates

The preparation of financial statements in accordance with GAAP requires the Company to make estimates and assumptions that affect the reported amounts of assets, liabilities, revenues, expenses and related disclosures. Certain accounting policies, as described below, are considered "critical accounting policies" because they are particularly dependent on estimates made by management about matters that are inherently uncertain and could have a material impact on the Company's consolidated financial statements. Estimates and judgments are based on historical experience, forecasted events and various other assumptions that management believes are reasonable under the circumstances. Actual results could differ significantly from those estimates under different assumptions and conditions. A summary of all of our significant accounting policies is included in Note 1 "Nature of Operations and Summary of Significant Accounting Policies" to the Consolidated Financial Statements in Item 15.

Impairment of Goodwill

The Company assesses goodwill for impairment when events or circumstances indicate that the carrying value may not be recoverable, or, at a minimum, on an annual basis (December 1st of each year). When assessing goodwill for impairment, accounting guidance allows the Company to first perform a qualitative assessment ("Step 0 analysis"), which evaluates certain qualitative factors, including macroeconomic conditions, industry and market considerations, cost factors and overall financial performance, as well as company and reporting unit factors. If the Company's Step 0 analysis indicates that it is more likely than not that the fair value of a reporting unit is less than its carrying amount, then the Company would perform a quantitative impairment test ("Step 1 analysis").

During 2023, uncertainty about the timing of a recovery in the consumer electronics market persisted, and manufacturers in the supply chain for consumer electronics continued to experience reduced capacity utilization and inventory corrections. In light of the limited visibility on the timing of a recovery and the expected adverse future impact to the Surface Protection business, coupled with a cautious outlook on new product development opportunities, the Company performed a Step 1 goodwill impairment analysis, as of June 30, 2023 and September 30, 2023, of the Surface Protection component of PE Films. The analyses concluded that the fair value of Surface Protection was less than its carrying value, thus a non-cash partial goodwill impairment of \$34.9 million (\$27.0 million after deferred income tax benefits) was recognized during 2023.

The Company estimated the fair value of Surface Protection by: (i) computing an estimated enterprise value ("EV") utilizing the discounted cash flow method (the "DCF Method"), (ii) applying adjustments for any surplus or deficient working capital, (iii) adding cash and cash equivalents, and (iv) subtracting interest-bearing debt. The DCF Method was used, incorporating Surface Protection's latest projections, which reflect updated expected market recovery levels, feasibility of launching new product applications, competitive pricing and cash flows associated with production efficiencies, as well as consideration of cost savings and inventory corrections.



Key financial assumptions utilized to determine the fair value of the reporting unit include revenue growth projections and a weighted average cost of capital assumption. At September 30, 2023, the effect of a ten percent decrease in the revenue growth projections and a one percent increase to the weighted average cost of capital assumption would further decrease the fair value of the reporting unit's fair value by approximately \$1 million. Further impairment to the Surface Protection reporting unit's goodwill may be caused by factors outside the Company's control, such as increasing competitive pricing pressures, weak consumer electronic market demand, lower than expected sales and profit growth rates, and various other factors. Given the uncertain demand for Surface Protections products, it is reasonably possible that the cash flow estimates used in deriving such fair value measurements may change in the future.

As of December 1, 2023, the Company's reporting units with goodwill were Surface Protection in PE Films and Futura in Aluminum Extrusions. Both of these reporting units have separately identifiable operating net assets (operating assets including goodwill and identifiable intangible assets net of operating liabilities). The Company's Step 0 analysis of these reporting units concluded that it is more likely than not that the fair value of each reporting unit was greater than its carrying value. Therefore, the Step 1 quantitative goodwill impairment tests for these reporting units were not necessary. The Surface Protection and Futura reporting units had goodwill in the amounts of \$22.4 million and \$13.3 million, respectively, at December 31, 2023. See Note 1 "Nature of Operations and Summary of Significant Accounting Policies" to the Consolidated Financial Statements in Item 15 for additional information on the analysis of goodwill impairment.

Income Taxes

Current tax liabilities and assets are recognized for the estimated taxes payable or refundable, respectively, on the tax returns for the current year. Deferred tax assets and liabilities are determined based on differences between financial reporting and tax bases of assets and liabilities and are measured using the enacted tax rates and laws that will be in effect when the differences are expected to reverse. Accordingly, accounting for income taxes represents the Company's best estimate of various events and transactions. Tax laws are often complex and may be subject to differing interpretations by the taxpayer and the relevant governmental taxing authorities. In establishing a provision for income tax expense, Tredegar must make judgments and interpretations about the application of tax laws. The Company must also make estimates about when in the future certain items will affect taxable income in the various taxing jurisdictions.

A valuation allowance is recorded in the period when the Company determines that it is more likely than not that all or a portion of deferred income tax assets may not be realized. The establishment and removal of a valuation allowance requires the Company to consider all positive and negative evidence and make a judgmental decision regarding the amount of valuation allowance required as of a reporting date.

Tredegar may be required to change its provision for income taxes when estimates used in determining valuation allowances on deferred tax assets significantly change, or when new information indicates the need for adjustment in valuation allowances. Additionally, future events, such as changes in tax laws, tax regulations, or interpretations of such laws or regulations, could have an impact on the provision for income tax and the effective tax rate. Any such changes could significantly affect the amounts reported in the financial statements in the year these changes occur.

See Note 12 "Income Taxes" to the Consolidated Financial Statements in Item 15 for additional information on income taxes.

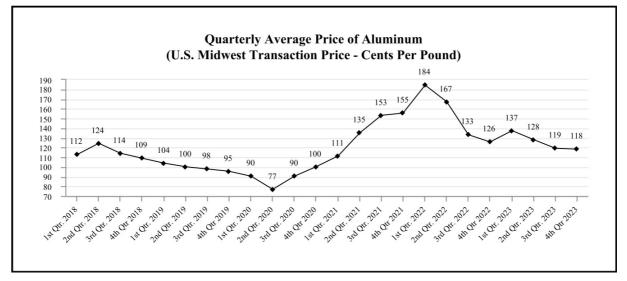
Item 7A. <u>QUANTITATIVE AND QUALITATIVE DISCLOSURES ABOUT MARKET RISK</u>

Tredegar has exposure to the volatility of interest rates, polyethylene and polypropylene resin prices, PTA and MEG prices, aluminum ingot and scrap prices, energy prices, foreign currencies and emerging markets. See *Liquidity and Capital Resources* regarding interest rate exposures related to borrowings under the ABL Facility.

Profit margins in Aluminum Extrusions are sensitive to fluctuations in aluminum ingot and scrap prices as well as natural gas prices (natural gas is the principal energy source used to operate its casting furnaces). Changes in polyethylene resin prices and the timing of those changes could have a significant impact on profit margins in PE Films. Changes in polyester resin, PTA and MEG prices, and the timing of those changes, could have a significant impact on profit margins in Flexible Packaging Films. There is no assurance of the Company's ability to pass through higher raw material and energy costs to its customers.

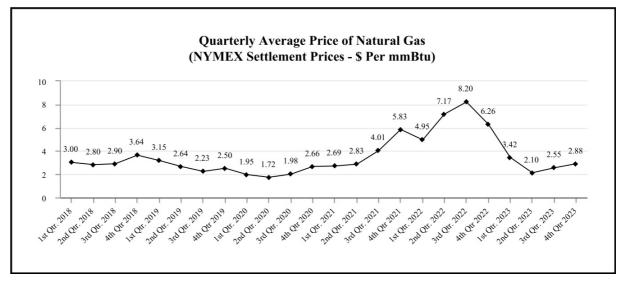
The purchase price of raw materials fluctuates on a monthly basis; therefore, Aluminum Extrusions pricing policies generally allow the Company to pass the underlying index cost of aluminum and certain alloys through to the vast majority of our customers so that we remain substantially neutral to metal pricing. In the normal course of business, Aluminum Extrusions enters into fixed-price forward sales contracts with certain customers for the sale of fixed quantities of aluminum extrusions at scheduled intervals. In order to hedge its exposure to aluminum price volatility (see the chart below) under these fixed-price arrangements, which generally have a duration of not more than 12 months, the Company enters into a combination of forward purchase commitments and futures contracts to acquire or hedge aluminum, based on the scheduled deliveries. See Note 10 "Derivatives" to the Consolidated Financial Statements in Item 15 for additional information.

The volatility of quarterly average aluminum prices is shown in the chart below.



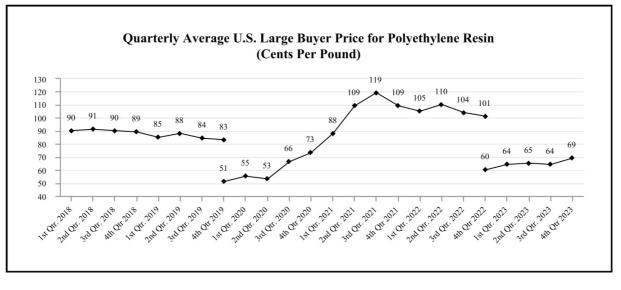
Source: Quarterly averages computed by the Company using daily Midwest average prices provided by Platts.

The volatility of quarterly average natural gas prices is shown in the chart below.



Source: Quarterly averages computed by Tredegar using monthly NYMEX settlement prices.

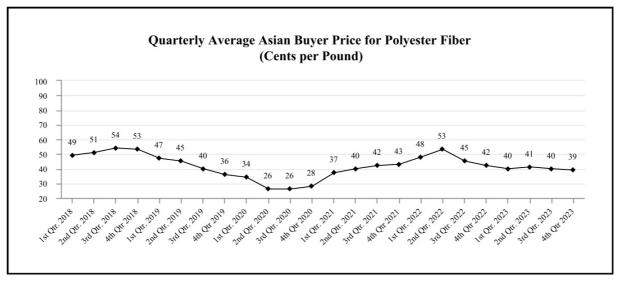
The volatility of average quarterly prices of polyethylene resin in the U.S. (a primary raw material for PE Films products) is shown in the chart below:



Source: Quarterly averages computed by Tredegar using monthly data provided by IHS, Inc. In February 2020, IHS reflected a 32 cents per pound non-market adjustment based on their estimate of the growth of discounts in prior periods. The 4th quarter 2019 average rate of \$0.51 per pound is shown on a pro forma basis as if the non-market adjustment was made in the fourth quarter of 2019. In January 2023, IHS reflected a 41 cents per pound non-market adjustment based on their estimate of the growth of discounts in the prior periods. The 4th quarter 2019 are provided to the fourth extended on their estimate of the growth of discounts in the prior periods. The 4th quarter 2022 average rate of \$0.60 per pound is shown on a pro forma basis as if the non-market adjustment was made in the fourth quarter of 2022.

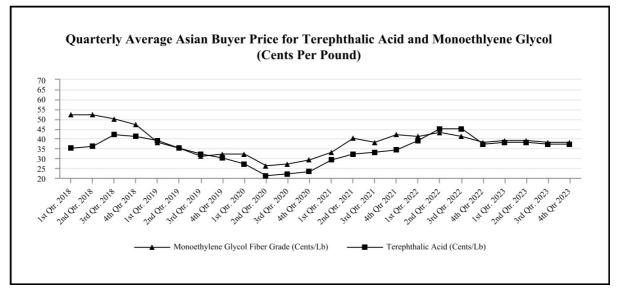
The price of resin is driven by several factors, including supply and demand and the price of oil, ethylene and natural gas. Selling prices to customers are set considering numerous factors, including the expected volatility of resin prices. In certain situations, PE Films has index-based pass-through raw material cost arrangements with customers. However, under certain agreements, changes in resin prices are not passed through for a period of 90 days or more. In response to unprecedented cost increases and supply issues for polyethylene and polypropylene resin, Tredegar Surface Protection implemented a quarterly resin cost pass-through mechanism, effective July 1, 2021, for all products and customers not previously covered by such arrangements. Pricing on the remainder of the business is based upon raw material costs and supply/demand dynamics within the markets in which the Company competes.

Polyester resins, MEG and PTA used in flexible packaging films produced in Brazil are primarily purchased domestically, with other sources available mostly from Asia and the U.S. Given the nature of these products as commodities, pricing is derived from Asian pricing indexes. The volatility of the average quarterly prices for polyester fibers in Asia, which is representative of polyester resin (a primary raw material for Flexible Packaging Films) pricing trends, is shown in the chart below:



Source: Quarterly averages computed by Tredegar using monthly data from CMAI Global Index data.

The volatility of average quarterly prices of PTA and MEG in Asia (raw materials used in the production of polyester resins produced by Flexible Packaging Films) is shown in the chart below:



Source: Quarterly averages computed by Tredegar using monthly data from CMAI Global Index data.



The Company sells to customers in foreign markets through its foreign operations and through exports from U.S. plants. The percentage of sales and total assets for manufacturing operations related to foreign markets for 2023, 2022 and 2021 are as follows:

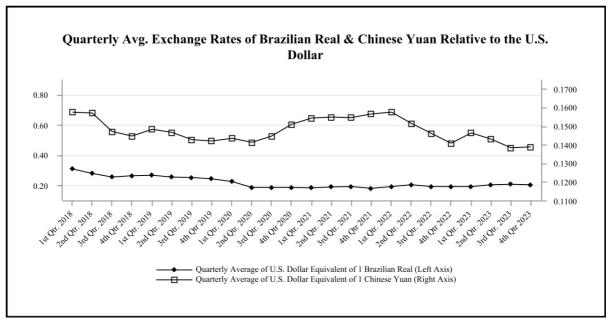
Tredegar Corporation Percentage of Consolidated Net Sales and Total Assets Related to Foreign Markets									
	2023			2022		2021			
	% of Total Net Sales % Total			% of Total		% of Total			
			% Total	Ne	t Sales	% Total	Net Sales		% Total
	Exports From U.S.	Foreign Operations	Assets - Foreign Operations	Exports From U.S.	Foreign Operations	Assets - Foreign Operations	Exports From U.S.	Foreign Operations	Assets - Foreign Operations
Canada	2			2	_	_	2	_	_
Europe	—		—	—	—	_	1	—	—
Latin America	1	13	15	1	13	13	1	12	10
Asia	4		2	5		2	7	_	3
Total	7	13	17	8	13	15	11	12	13

Tredegar attempts to match the pricing and cost of its products in the same currency and generally views the volatility of foreign currencies and the corresponding impact on earnings and cash flow as part of the overall risk of operating in a global environment (for additional information, see trends for the Brazilian Real and Chinese Yuan in the charts on the following page). Exports from the U.S. are generally denominated in U.S. Dollars. The Company's foreign currency exposure on income from continuing foreign operations relates to the Chinese Yuan and the Brazilian Real.

PE Films is generally able to match the currency of its sales and costs for its product lines. For flexible packaging films produced in Brazil, selling prices and key raw material costs are principally determined in U.S. Dollars and are impacted by local economic conditions and local and global competitive dynamics. Flexible Packaging Films is exposed to foreign exchange translation risk (its functional currency is the Brazilian Real) because almost 90% of the sales of Terphane Ltda. and substantially all of its related raw material costs are quoted or priced in U.S. Dollars while its variable conversion, fixed conversion and sales, general and administrative costs before depreciation and amortization (collectively "Terphane Ltda. Operating Costs") are quoted or priced in Brazilian Real. This mismatch, together with a variety of economic variables impacting currency exchange rates, causes volatility that could negatively or positively impact EBITDA from ongoing operations for Flexible Packaging Films.

The Company estimates annual net costs of R\$139 million for the net mismatch translation exposure between Terphane Ltda.'s U.S. Dollar quoted or priced sales and raw material costs and underlying Brazilian Real quoted or priced Terphane Ltda. Operating Costs. Terphane Ltda. has outstanding foreign exchange average forward rate contracts to purchase Brazilian Real and sell U.S. Dollars to hedge its exposure. See Note 10 "Derivatives" to the Consolidated Financial Statements in Item 15 for more information on outstanding hedging contracts and this hedging program.

Tredegar estimates that the change in the value of foreign currencies relative to the U.S. Dollar on PE Films had an unfavorable impact on EBITDA from ongoing operations in PE Films of \$0.6 million in 2023 compared to 2022.



Source: Quarterly averages computed by Tredegar using daily closing data provided by Bloomberg.

Item 8. FINANCIAL STATEMENTS AND SUPPLEMENTARY DATA

The information required by this Item 8 is set forth in Item 15 and is hereby incorporated herein by reference.

Item 9. CHANGES IN AND DISAGREEMENTS WITH ACCOUNTANTS ON ACCOUNTING AND FINANCIAL DISCLOSURE

None.

Item 9A. CONTROLS AND PROCEDURES

Evaluation of Disclosure Controls and Procedures

In connection with the preparation of this Form 10-K, pursuant to Rule 13a-15(b) under the Securities Exchange Act of 1934, as amended (the "Exchange Act"), the Company carried out an evaluation with the participation of its management, including its Chief Executive Officer (principal executive officer) and Chief Financial Officer (principal financial officer), of the effectiveness of the design and operation of the Company's disclosure controls and procedures (as defined under Rule 13a-15(e) and 15d-15(e) under the Exchange Act) as of December 31, 2023.

Based on the evaluation of our disclosure controls and procedures as of December 31, 2023, the Company's Chief Executive Officer and Chief Financial Officer concluded that, as of such date, our disclosure controls and procedures were effective.

Management's Report on Internal Control over Financial Reporting

The Company's management is responsible for establishing and maintaining adequate internal control over financial reporting, as such term is defined in Rules 13a-15(f) and 15d-15(f) under the Exchange Act. The Company's internal control over financial reporting is a process designed by or under the supervision of the Company's Chief Executive Officer and Chief Financial Officer, and overseen by the Board of Directors, to provide reasonable assurance regarding the reliability of financial reporting and the preparation of financial statements for external purposes in accordance with GAAP and includes policies and procedures that:

- Pertain to the maintenance of records that, in reasonable detail, accurately and fairly reflect the transactions and dispositions of the Company's assets;
- Provide reasonable assurance that transactions are recorded as necessary to permit preparation of financial statements in accordance with GAAP, and that the Company's receipts and expenditures are being made only in accordance with the authorization of its management and directors; and

• Provide reasonable assurance regarding prevention or timely detection of unauthorized acquisition, use or disposition of the Company's assets that could have a material effect on the financial statements.

Because of its inherent limitations, internal control over financial reporting is not intended to provide absolute assurance that a misstatement of the Company's consolidated financial statements would be prevented or detected. Also, projections of any evaluation of effectiveness to future periods are subject to the risk that controls may become inadequate because of changes in conditions, or that the degree of compliance with the policies or procedures may deteriorate.

Management conducted an evaluation of the effectiveness of the Company's internal control over financial reporting using the criteria in Internal Control - Integrated Framework 2013 issued by the Committee of Sponsoring Organizations of the Treadway Commission (the "2013 COSO Framework"). Based on management's assessment, the Company's Chief Executive Officer and Chief Financial Officer concluded that the Company's internal control over financial reporting was effective as of December 31, 2023.

The effectiveness of the Company's internal control over financial reporting as of December 31, 2023, has been audited by KPMG LLP, an independent registered public accounting firm, as stated in their report, which is included in Item 15 "Exhibits and Financial Statement Schedules".

Remediation of Previously Disclosed Material Weaknesses

As previously disclosed under "Item 9a – Controls and Procedures" in our annual report on Form 10-K for the period ended December 31, 2022, the Company did not sufficiently attract, develop, and retain competent resources to fulfill internal control responsibilities and did not have an effective information and communication process that identified and assessed the source of and controls necessary to ensure the reliability of information used in financial reporting. As a consequence of these material weaknesses, the Company did not effectively design, implement and operate process-level controls across its financial reporting processes. A material weakness is a deficiency, or combination of deficiencies, in internal control over financial reporting, such that there is a reasonable possibility that a material misstatement of the annual or interim financial statements will not be prevented or detected on a timely basis.

During the year ended December 31, 2023, the Company, with the oversight of the Audit Committee of our Board of Directors, continued to design and implement measures pursuant to management's overall internal controls over financial reporting remediation plan and also completed testing of the design and operating effectiveness of all remediated controls. The remediation efforts to date included the following:

- Performed walkthroughs of the Company's financial reporting processes including identifying all information used within the Company's control environment;
- Completed a comprehensive review of, and update to, the documentation of relevant processes with respect to the Company's internal control over financial reporting;
- Developed internal control remediation plans to enhance controls for deficiencies associated with the material weaknesses above, including an
 assessment of personnel skills and experience related to the design and operation of internal control activities;
- Implemented all new and revised internal controls to address the previously identified deficiencies associated with the material weaknesses above;
- Expanded the internal control compliance department with personnel who have appropriate internal control experience and identified resources for control owner positions that had previously experienced turnover; and
- Executed a targeted training program to educate control owners on the requirements of internal control activities, including maintaining adequate documentary evidence for internal control activities.

Based on management's evaluation of the effectiveness of the Company's internal controls as of December 31, 2023, including newly remediated controls, management concluded that the Company's internal control over financial reporting framework was effectively designed and operated effectively for a sufficient period of time to enable us to conclude that all previously identified material weaknesses have been remediated as of December 31, 2023.

Changes in Internal Control Over Financial Reporting

Except as noted above with respect to the completion of the steps in the remediation plan, there has been no change in the Company's internal control over financial reporting during the year ended December 31, 2023, that has materially affected, or is reasonably likely to materially affect, its internal control over financial reporting (as defined in Rules 13a-15(f) and 15d-15(f) under the Exchange Act).

Item 9B. OTHER INFORMATION

None.



Item 9C. DISCLOSURE REGARDING FOREIGN JURISDICTIONS THAT PREVENT INSPECTIONS

None.

PART III

Item 10. DIRECTORS, EXECUTIVE OFFICERS AND CORPORATE GOVERNANCE

The information concerning directors and persons nominated to become directors of Tredegar to be included in the Proxy Statement under the headings "Proposal 1: Election of Directors" and "Tredegar's Board of Directors" is incorporated herein by reference.

The information concerning corporate governance to be included in the Proxy Statement under the headings "Board Meetings, Meetings of Independent Directors and Board Committees" and "Corporate Governance and Risk Oversight" is incorporated herein by reference.

Set forth below are the names, ages and titles of the Company's executive officers:

<u>Name</u>	<u>Age</u>	<u>Title</u>
John M. Steitz	65	President and Chief Executive Officer
D. Andrew Edwards	65	Executive Vice President and Chief Financial Officer
Kevin C. Donnelly	49	Vice President, General Counsel and Corporate Secretary

John M. Steitz. Mr. Steitz was elected President and Chief Executive Officer effective March 19, 2019. He previously served as President and Chief Executive Officer of Addivant Corporation, a leading global supplier of antioxidants, intermediates, inhibitors, modifiers, UV stabilizers and other additives to the plastic and rubber industries, from March 2015 until January 2019, as President and Chief Operating Officer of PQ Corporation, a leading worldwide producer of specialty inorganic performance chemicals and catalysts, from October 2013 until March 2015, as President and Chief Executive Officer of Avantor Performance Materials, a global supplier of ultra-high-purity life sciences materials with strict regulatory and performance specifications, from September 2012 through September 2013, as President and Chief Operating Officer of Albemarle Corporation, a global specialty chemicals company, from March 2012 through August 2012, and as Chief Operating Officer and Executive Vice President of Albemarle from April 2007 until March 2012.

D. Andrew Edwards. Mr. Edwards was named Executive Vice President and Chief Financial Officer effective August 6, 2020. Mr. Edwards served as Vice President and Chief Financial Officer from July 20, 2015 until August 2020. He previously served as the Chief Financial Officer of United Sporting Companies, Inc., a wholesale distributor of outdoor sporting goods, from February 2013 until July 2015 and as Vice President, Controller and Chief Accounting Officer of Owens & Minor, Inc., a distributor of acute medical products, from April 2010 to February 2013 and as Acting Chief Financial Officer of Owens & Minor, Inc. from March 2012 to February 2013. Mr. Edwards also served as Vice President, Finance, of Owens & Minor, Inc. from December 2009 until April 2010. Mr. Edwards previously served as the Company's Vice President, Chief Financial Officer and Treasurer from August 2003 to December 2009 and as the Company's Vice President, Finance from November 1998 to August 2003. Mr. Edwards also served as the Company's Treasurer from May 1997 to December 2009 and as the Company's Controller from October 1992 until July 2000.

Kevin C. Donnelly. Mr. Donnelly was elected Vice President, General Counsel and Corporate Secretary effective January 1, 2021. He joined Tredegar in 2010 and served as its Associate General Counsel from 2013 to 2020. Prior to joining Tredegar, Mr. Donnelly was an associate at Hunton & Williams LLP (now Hunton Andrews Kurth LLP). He received a B.A. degree from the University of Richmond and a J.D. from the University of Virginia.

Tredegar has a Code of Conduct that applies to all of its directors, officers and employees (including its chief executive officer, chief financial officer and principal accounting officer) and has posted the Code of Conduct on its website. All amendments to or waivers from any provision of the Company's Code of Conduct applicable to the chief executive officer, chief financial officer and principal accounting officer will be disclosed on the Company's website. The Company's internet address is <u>www.tredegar.com</u>.

Item 11. EXECUTIVE COMPENSATION

The information to be included in the Proxy Statement under the headings "Compensation of Directors," "Compensation Discussion and Analysis," "Executive Compensation Committee Report" and "Compensation of Executive Officers" is incorporated herein by reference.

Item 12. <u>SECURITY OWNERSHIP OF CERTAIN BENEFICIAL OWNERS AND MANAGEMENT AND RELATED STOCKHOLDER</u> <u>MATTERS</u>

The information to be included in the Proxy Statement under the heading "Equity Compensation Plan Information" is incorporated herein by reference.



Item 13. CERTAIN RELATIONSHIPS AND RELATED TRANSACTIONS, AND DIRECTOR INDEPENDENCE

The information to be included in the Proxy Statement under the headings "Certain Relationships and Related Transactions," "Tredegar's Board of Directors" and "Board Meetings, Meetings of Independent Directors and Board Committees" is incorporated herein by reference.

Item 14. PRINCIPAL ACCOUNTING FEES AND SERVICES

Our independent registered public accounting firm is KPMG LLP, Richmond, Virginia, Audit Firm ID: 185.

The following is incorporated herein by reference:

- Information on accounting fees and services to be included in the Proxy Statement under the heading "Audit and Non-Audit Fees;" and
- Information on the Audit Committee's procedures for pre-approving certain audit and non-audit services to be included in the Proxy Statement under the heading "Board Meetings, Meetings of Non-Management Directors and Board Committees—Audit Committee Matters."

PART IV

Item 15. EXHIBITS AND FINANCIAL STATEMENT SCHEDULES

(a) List of documents filed as a part of the report:

(1) Financial statements:

Tredegar Corporation

Index to Financial Statements and Supplementary Data

	Page
Auditors' Opinions:	
Report of Independent Registered Public Accounting Firm	<u>38</u>
Opinion on Internal Control Over Financial Reporting	<u>40</u>
Financial Statements:	
Consolidated Balance Sheets	<u>41</u>
Consolidated Statements of Income (Loss)	<u>42</u>
Consolidated Statements of Comprehensive Income (Loss)	<u>43</u>
Consolidated Statements of Cash Flows	<u>44</u>
Consolidated Statements of Shareholders' Equity	<u>45</u>
Notes to Financial Statements	<u>46</u>
Financial statement schedules:	
None	
Exhibit Index	<u>74</u>

Report of Independent Registered Public Accounting Firm

To the Shareholders and Board of Directors Tredegar Corporation:

Opinion on the Consolidated Financial Statements

We have audited the accompanying consolidated balance sheets of Tredegar Corporation and subsidiaries (the Company) as of December 31, 2023 and 2022, the related consolidated statements of income (loss), comprehensive income (loss), cash flows, and shareholders' equity for each of the years in the three-year period ended December 31, 2023, and the related notes (collectively, the consolidated financial statements). In our opinion, the consolidated financial statements present fairly, in all material respects, the financial position of the Company as of December 31, 2023, and the results of its operations and its cash flows for each of the years in the three-year period ended December 31, 2023, in conformity with U.S. generally accepted accounting principles.

We also have audited, in accordance with the standards of the Public Company Accounting Oversight Board (United States) (PCAOB), the Company's internal control over financial reporting as of December 31, 2023, based on criteria established in Internal Control – Integrated Framework (2013) issued by the Committee of Sponsoring Organizations of the Treadway Commission, and our report dated March 15, 2024 expressed an unqualified opinion on the effectiveness of the Company's internal control over financial reporting.

Basis for Opinion

These consolidated financial statements are the responsibility of the Company's management. Our responsibility is to express an opinion on these consolidated financial statements based on our audits. We are a public accounting firm registered with the PCAOB and are required to be independent with respect to the Company in accordance with the U.S. federal securities laws and the applicable rules and regulations of the Securities and Exchange Commission and the PCAOB.

We conducted our audits in accordance with the standards of the PCAOB. Those standards require that we plan and perform the audit to obtain reasonable assurance about whether the consolidated financial statements are free of material misstatement, whether due to error or fraud. Our audits included performing procedures to assess the risks of material misstatement of the consolidated financial statements, whether due to error or fraud, and performing procedures that respond to those risks. Such procedures included examining, on a test basis, evidence regarding the amounts and disclosures in the consolidated financial statements. Our audits also included evaluating the accounting principles used and significant estimates made by management, as well as evaluating the overall presentation of the consolidated financial statements. We believe that our audits provide a reasonable basis for our opinion.

Critical Audit Matter

The critical audit matter communicated below is a matter arising from the current period audit of the consolidated financial statements that was communicated or required to be communicated to the audit committee and that: (1) relates to accounts or disclosures that are material to the consolidated financial statements and (2) involved our especially challenging, subjective, or complex judgments. The communication of a critical audit matter does not alter in any way our opinion on the consolidated financial statements, taken as a whole, and we are not, by communicating the critical audit matter below, providing a separate opinion on the critical audit matter or on the accounts or disclosures to which it relates.

Goodwill impairment in the Surface Protection reporting unit

As discussed in Notes 1 and 5 to the consolidated financial statements, the Company's goodwill balance as of December 31, 2023 was \$35.7 million, including \$22.4 million related to the Surface Protection reporting unit, within the PE Films reportable segment. The Company assesses goodwill for impairment when events or circumstances indicate that the carrying value may not be recoverable, or, at a minimum, on an annual basis (December 1st of each year). During the three months ended June 30, 2023 and September 30, 2023, events and circumstances indicated that the Surface Protection reporting unit might be impaired. The Company performed quantitative impairment tests of the Surface Protection reporting unit as of June 30, 2023 and September 30, 2023, and concluded that an impairment existed as of June 30, 2023 and September 30, 2023. Management estimated the fair value of the Surface Protection reporting unit utilizing the discounted cash flow method.

We identified the assessment of goodwill impairment of the Surface Protection reporting unit as a critical audit matter. The estimation of fair value of the reporting unit is complex and includes estimation uncertainties that required a higher level of subjective auditor judgment. Specifically, the revenue growth projections used in the discounted cash flow method required subjective and challenging auditor judgment as they represented subjective determinations of market and economic conditions. Additionally, the audit effort associated with the discount rate and the revenue growth projections required specialized skills

and knowledge. Changes to those assumptions could have had a significant effect on the Company's estimate of the fair value of the reporting unit.

The following are the primary procedures we performed to address this critical audit matter. We evaluated the design and tested the operating effectiveness of certain internal controls related to the Company's goodwill impairment assessment process, including controls over the selection of the discount rate and development of the revenue growth projections. We assessed the revenue growth projections by considering correspondence with customers, as well as the underlying business strategies and growth plans of the Company. We also evaluated the revenue growth projections by comparing them to third-party market data and to historical actual results. In addition, we involved valuation professionals with specialized skills and knowledge, who assisted in:

- evaluating the Company's discount rate by comparing it to a discount rate that was independently developed using publicly available third-party market data for comparable entities
- evaluating the Company's revenue growth projections by comparing them to projections that were independently developed using external market and industry data.

/s/ KPMG LLP

We have served as the Company's auditor since 2018.

Richmond, Virginia March 15, 2024



Report of Independent Registered Public Accounting Firm

To the Shareholders and Board of Directors Tredegar Corporation:

Opinion on Internal Control Over Financial Reporting

We have audited Tredegar Corporation and subsidiaries' (the Company) internal control over financial reporting as of December 31, 2023, based on criteria established in Internal Control – Integrated Framework (2013) issued by the Committee of Sponsoring Organizations of the Treadway Commission. In our opinion, the Company maintained, in all material respects, effective internal control over financial reporting as of December 31, 2023, based on criteria established in Internal Control – Integrated Framework (2013) issued by the Committee of Sponsoring Organizations of the Treadway Commission.

We also have audited, in accordance with the standards of the Public Company Accounting Oversight Board (United States) (PCAOB), the consolidated balance sheets of the Company as of December 31, 2023 and 2022, the related consolidated statements of income (loss), comprehensive income (loss), cash flows, and shareholders' equity for each of the years in the three-year period ended December 31, 2023, and the related notes (collectively, the consolidated financial statements), and our report dated March 15, 2024 expressed an unqualified opinion on those consolidated financial statements.

Basis for Opinion

The Company's management is responsible for maintaining effective internal control over financial reporting and for its assessment of the effectiveness of internal control over financial reporting, included in the accompanying Management's Report on Internal Control Over Financial Reporting. Our responsibility is to express an opinion on the Company's internal control over financial reporting based on our audit. We are a public accounting firm registered with the PCAOB and are required to be independent with respect to the Company in accordance with the U.S. federal securities laws and the applicable rules and regulations of the Securities and Exchange Commission and the PCAOB.

We conducted our audit in accordance with the standards of the PCAOB. Those standards require that we plan and perform the audit to obtain reasonable assurance about whether effective internal control over financial reporting was maintained in all material respects. Our audit of internal control over financial reporting, assessing the risk that a material weakness exists, and testing and evaluating the design and operating effectiveness of internal control based on the assessed risk. Our audit also included performing such other procedures as we considered necessary in the circumstances. We believe that our audit provides a reasonable basis for our opinion.

Definition and Limitations of Internal Control Over Financial Reporting

A company's internal control over financial reporting is a process designed to provide reasonable assurance regarding the reliability of financial reporting and the preparation of financial statements for external purposes in accordance with generally accepted accounting principles. A company's internal control over financial reporting includes those policies and procedures that (1) pertain to the maintenance of records that, in reasonable detail, accurately and fairly reflect the transactions and dispositions of the assets of the company; (2) provide reasonable assurance that transactions are recorded as necessary to permit preparation of financial statements in accordance with generally accepted accounting principles, and that receipts and expenditures of the company are being made only in accordance with authorizations of management and directors of the company; and (3) provide reasonable assurance regarding prevention or timely detection of unauthorized acquisition, use, or disposition of the company's assets that could have a material effect on the financial statements.

Because of its inherent limitations, internal control over financial reporting may not prevent or detect misstatements. Also, projections of any evaluation of effectiveness to future periods are subject to the risk that controls may become inadequate because of changes in conditions, or that the degree of compliance with the policies or procedures may deteriorate.

/s/ KPMG LLP

Richmond, Virginia March 15, 2024

CONSOLIDATED BALANCE SHEETS Tredegar Corporation and Subsidiaries

	December 3			1	
		2023		2022	
(In thousands, except share data)					
Assets					
Current assets:					
Cash and cash equivalents	\$	9,660	\$	19,232	
Restricted cash		3,795			
Accounts and other receivables, net		67,938		84,544	
Income taxes recoverable		1,182		733	
Inventories		82,037		127,771	
Prepaid expenses and other		12,065		10,304	
Total current assets		176,677		242,584	
Property, plant and equipment, at cost:					
Land and land improvements		4,867		4,832	
Buildings		73,160		71,129	
Machinery and equipment		463,019		455,960	
Total property, plant and equipment		541,046		531,921	
Less: accumulated depreciation		(357,591)		(345,510)	
Net property, plant and equipment		183,455		186,411	
Right-of-use leased assets		11,848		14,021	
Identifiable intangible assets, net		9,851		11,690	
Goodwill		35,717		70,608	
Deferred income tax assets		25,034		13,900	
Other assets		3,879		2,879	
Total assets	\$	446,461	\$	542,093	
Liabilities and Shareholders' Equity		,			
Current liabilities:					
Accounts payable	\$	95,023	\$	114,938	
Accrued expenses		24,442		31,603	
Lease liability, short-term		2,107		2,035	
ABL revolving facility (matures on June 30, 2026)		126,322			
Income taxes payable		1,210		1,137	
Total current liabilities		249,104		149,713	
Lease liability, long-term		10,942		12,738	
Long-term debt		20,000		137,000	
Pension and other postretirement benefit obligations, net		6,643		35,046	
Other non-current liabilities		4,119		5,834	
Total liabilities		290,808		340,331	
Contingencies (Note 16)				5.0,551	
Shareholders' equity:					
Common stock, no par value (authorized 150,000,000 shares, issued and outstanding— 34,408,638 shares at					
December 31, 2023 and 34,000,642 at December 31, 2022)		61,606		58,824	
Common stock held in trust for savings restoration plan (118,543 shares at December 31, 2023 and 113,316 at		01,000		50,024	
December 31, 2022)		(2,233)		(2,188)	
Accumulated other comprehensive income (loss):		(2,200)		(2,100)	
Foreign currency translation adjustment		(83,037)		(86,079)	
Gain (loss) on derivative financial instruments		801		(30,079)	
Pension and other postretirement benefit adjustments		539		(59,036)	
Retained earnings		177,977		292,721	
Total shareholders' equity		155,653		292,721	
	đ		¢		
Total liabilities and shareholders' equity	\$	446,461	\$	542,093	

See accompanying notes to financial statements.

CONSOLIDATED STATEMENTS OF INCOME (LOSS) Tredegar Corporation and Subsidiaries

	Years Ended December 31				
		2023	2022		2021
(In thousands, except share data)					
Revenues and other:					
Sales	\$	704,825 \$	938,564	\$	826,455
Other income (expense), net		(2,147)	1,009		20,265
		702,678	939,573		846,720
Costs and expenses:					
Cost of goods sold		599,110	764,042		649,690
Freight		26,933	34,982		28,232
Selling, general and administrative		76,207	78,790		74,964
Research and development		3,761	6,214		6,347
Amortization of identifiable intangibles		1,897	2,520		1,704
Pension and postretirement benefits		10,844	14,569		14,160
Interest expense		11,607	4,990		3,386
Asset impairments and costs associated with exit and disposal activities, net of adjustments		5,167	622		1,127
Pension settlement loss		92,291			
Goodwill impairment		34,891	_		
Total		862,708	906,729		779,610
Income (loss) before income taxes		(160,030)	32,844		67,110
Income tax expense (benefit)		(54,125)	4,389		9,284
Net income (loss)	\$	(105,905) \$	28,455	\$	57,826
Earnings (loss) per share:					
Basic	\$	(3.10) \$	0.84	\$	1.72
Diluted	\$	(3.10) \$	0.84	•	1.72
Shares used to compute earnings (loss) per share:					
Basic		34,133	33,806		33,56
Diluted		34,133	33,826		33,67

See accompanying notes to financial statements.

CONSOLIDATED STATEMENTS OF COMPREHENSIVE INCOME (LOSS) Tredegar Corporation and Subsidiaries

	Years Ended December 31			
	2023	2022	2021	
(In thousands)				
Net income (loss)	\$ (105,905) \$	28,455 \$	57,826	
Other comprehensive income (loss):				
Unrealized foreign currency translation adjustment (net of tax expense of \$469 in 2023, net of tax expense of \$290 in 2022 and net of tax benefit of \$365 in 2021)	3,042	(287)	(1,643)	
Derivative financial instruments adjustment (net of tax expense of \$933 in 2023, net of tax benefit of \$336 in 2022 and net of tax benefit of \$351 in 2021)	3,281	(3,381)	(1,363)	
Pension & other postretirement benefit adjustments:				
Recognition in earnings of actuarial loss for pension settlement (net of tax expense of \$41,294)	50,997	_	_	
Net gains (losses) and prior service costs (net of tax expense of \$422 in 2023, net of tax benefit of \$1,400 in 2022 and net of tax expense of \$5,212 in 2021)	1,513	(5,064)	18,720	
Amortization of prior service costs and net gains or losses (net of tax expense of \$1,968 in 2023, net of tax expense of \$2,965 in 2022 and net of tax expense of				
\$3,676 in 2021)	 7,065	10,641	13,186	
Other comprehensive income (loss)	65,898	1,909	28,900	
Comprehensive income (loss)	\$ (40,007) \$	30,364 \$	86,726	

See accompanying notes to financial statements.

CONSOLIDATED STATEMENTS OF CASH FLOWS Tredegar Corporation and Subsidiaries

			Ended December 31	2021	
		2023	2022	2021	
(In thousands)					
Cash flows from operating activities:					
Net income (loss)	\$	(105,905)	5 28,455 \$	57,826	
Adjustments for noncash items:					
Depreciation		25,786	23,882	22,080	
Amortization of identifiable intangibles		1,897	2,520	1,704	
Goodwill impairment		34,891	—		
Reduction of right-of-use lease asset		2,220	2,098	2,086	
Deferred income taxes		(56,098)	544	(4,944)	
Accrued pension and postretirement benefits		10,844	14,602	14,160	
Pension settlement loss		92,291	—		
Stock-based compensation expense		1,978	3,619	5,167	
Gain on investment in kaléo		(262)	(1,406)	(12,462)	
Impairment of Richmond, Virginia Technical Center assets		3,454	—	—	
Changes in assets and liabilities:					
Accounts and other receivables		17,400	18,569	(16,993)	
Inventories		47,607	(37,771)	(23,132)	
Income taxes recoverable/payable		(406)	(6,423)	8,956	
Prepaid expenses and other		1,204	(2,526)	3,612	
Accounts payable and accrued expenses		(25,165)	(14,916)	19,835	
Lease liability		(2,299)	(2,301)	(1,935)	
Pension and postretirement benefit plan contributions		(28,269)	(50,660)	(5,687)	
Other, net		2,827	870	310	
Net cash provided by (used in) operating activities		23,995	(20,844)	70,583	
Cash flows from investing activities:			· · ·		
Capital expenditures		(26,446)	(36,875)	(27,361)	
Proceeds from the sale of kaléo		262	1,406	47,062	
Proceeds from the sale of assets and other		_	10	4,749	
Net cash provided by (used in) investing activities		(26,184)	(35,459)	24,450	
Cash flows from financing activities:				,	
Borrowings		116,134	313,500	75,500	
Debt principal payments		(107,713)	(249,500)	(136,500)	
Dividends paid		(8,884)	(16,974)	(16,167)	
Debt financing costs		(4,021)	(1,245)		
Other			(396)	325	
Net cash provided by (used in) financing activities:		(4,484)	45,385	(76,842)	
Effect of exchange rate changes on cash		896	(371)	484	
Increase (decrease) in cash, cash equivalents and restricted cash		(5,777)	(11,289)	18,675	
Cash, cash equivalents and restricted cash at beginning of period		19,232	30,521	11,846	
Cash, cash equivalents and restricted cash at end of period	\$	13,455		30,521	
Supplemental cash flow information:	φ	10,100	, τ <i>γ</i> ,252 φ	50,521	
Interest payments	\$	10,499	5 4,423 \$	2,923	
				-	
Income tax payments, net	\$	2,282	5 10,814 \$	4,706	

See accompanying notes to financial statements.

CONSOLIDATED STATEMENTS OF SHAREHOLDERS' EQUITY Tredegar Corporation and Subsidiaries

(In thousands, except share and per-share data)	Common Shares	Stock Amount	Retained Earnings	Trust for Savings Restoration Plan	Accumulated Other Comprehensive Income (Loss)	Total Shareholders' Equity
Balance at January 1, 2021	33,457,176	\$ 50,066	\$ 239,480	\$ (2,087)		1 2
Net income (loss)			57,826	÷ (_,,	+ (110,101) 	57,826
Foreign currency translation adjustment		_		_	(1,643)	(1,643)
Derivative financial instruments adjustment		_		_	(1,363)	(1,363)
Net gains or (losses) and prior service costs		_			18,720	18,720
Amortization of prior service costs and net gains or						,
losses	_	_	_		13,186	13,186
Cash dividends declared (\$0.48 per share)		—	(16,167)	_	_	(16,167)
Stock-based compensation expense	229,014	4,783	_			4,783
Repurchase of employee common stock for tax withholdings	(17,266)	(590)		_		(590)
Issued upon exercise of stock options	67,705	915		_	_	915
Tredegar common stock purchased by trust for savings restoration plan	_	_	48	(48)	_	_
Balance at December 31, 2021	33,736,629	55,174	281.187	(2,135)	(149,504)	184,722
Net income (loss)			28,455	(_,)	(- · · ,- · · ·)	28,455
Foreign currency translation adjustment	_	_		_	(287)	(287)
Derivative financial instruments adjustment		_			(3,381)	(3,381)
Net gains or (losses) and prior service costs		_			(5,064)	(5,064)
Amortization of prior service costs and net gains or losses	_	_	_	_	10.641	10.641
Cash dividends declared (\$0.50 per share)	_	_	(16,974)	_		(16,974)
Stock-based compensation expense	294,764	4.046	(- c,, ,	_	_	4,046
Repurchase of employee common stock for tax withholdings	(30,751)	(396)		_	_	(396)
Tredegar common stock purchased by trust for savings restoration plan	_	_	53	(53)	_	_
Balance at December 31, 2022	34,000,642	58,824	292,721	(2,188)	(147,595)	201,762
Net income (loss)			(105,905)	_	_	(105,905)
Foreign currency translation adjustment	_				3,042	3,042
Derivative financial instruments adjustment	_		_	_	3,281	3,281
Net gains or (losses) and prior service costs	—	_			1,513	1,513
Amortization of prior service costs and net gains or losses	_	_	_	_	7,065	7,065
Recognition in earnings of net actuarial loss for pension settlement	_		_	_	50,997	50,997
Cash dividends declared (\$0.26 per share)	_		(8,884)	_	—	(8,884)
Stock-based compensation expense	407,996	3,036	_		_	3,036
Repurchase of employee common stock for tax withholdings	_	(254)	_	_	_	(254)
Tredegar common stock purchased by trust for savings restoration plan	_		45	(45)	_	
Balance at December 31, 2023	34,408,638	\$ 61,606	\$ 177,977	\$ (2,233)	\$ (81,697)	\$ 155,653

See accompanying notes to financial statements.

NOTES TO FINANCIAL STATEMENTS

Tredegar Corporation and Subsidiaries

1. NATURE OF OPERATIONS AND SUMMARY OF SIGNIFICANT ACCOUNTING POLICIES

Nature of Operations. Tredegar Corporation and subsidiaries (collectively "Tredegar," "the Company," "we," "us" or "our") is an industrial manufacturer with three primary businesses: custom aluminum extrusions for the North American building & construction, automotive and specialty end-use markets; surface protection films for high-technology applications in the global electronics industry and polyethylene overwrap films used for bathroom tissue and paper towels; and polyester-based films for use in packaging applications that have specialized properties primarily for the Latin American and the United States ("U.S.") flexible packaging markets. The Company's business segments are Aluminum Extrusions (also referred to as Bonnell Aluminum), PE Films, and Flexible Packaging Films (also referred to as Terphane). More information on the Company's business segments is provided in Note 13.

On September 1, 2023, the Company announced that it had entered into a definitive agreement to sell Terphane to Oben Group (the "Contingent Terphane Sale"). Completion of the sale is contingent upon the satisfaction of customary closing conditions, including the receipt of certain competition filing approvals by authorities in Brazil and Colombia. On October 27, 2023, the Company filed the requisite competition forms with the Administrative Council for Economic Defense ("CADE") in Brazil. The regulatory review process is ongoing and in line with the Company's expectations. CADE's maximum deadline for completing its review is no later than November 18, 2024. The merger review regarding the transaction was cleared by the Colombian authority in early February 2024.

Basis of Presentation and Principles of Consolidation. The consolidated financial statements include the accounts and operations of the Company and have been prepared in accordance with U.S. generally accepted accounting principles ("GAAP"). Intercompany balances and transactions have been eliminated in consolidation. Certain amounts for the prior years have been reclassified to conform to current year presentation.

Fiscal Year End. The Company operates on a calendar fiscal year except for the Aluminum Extrusions segment, which operates on a 52/53-week fiscal year basis. References to Aluminum Extrusions for 2023, 2022 and 2021 relate to the 53-week fiscal years ended December 31, 2023 and 52-week fiscal years ended December 25, 2022 and December 26, 2021, respectively. The Company does not believe the impact of reporting the results of this segment in this manner is material to the consolidated financial results. The Company may fund or receive cash from the Aluminum Extrusions segment based on Aluminum Extrusion's cash flows from operations during the intervening period from Aluminum Extrusion's fiscal year end to the Company's calendar year end. There was no intercompany funding with Aluminum Extrusions between December 25, 2022 and December 31, 2022.

Use of Estimates. The preparation of financial statements in conformity with GAAP requires management to make estimates and assumptions that affect the reported amounts of assets, liabilities, revenue, expenses and disclosure of contingent assets and liabilities (if any). On an ongoing basis, the Company evaluates its estimates, including those related to provisions for transaction and credit losses, income taxes, pension, and the valuation of goodwill and intangible assets, among others. Tredegar bases its estimates on historical experience and various other assumptions which the Company believes to be reasonable under the circumstances. Actual results could differ from those estimates.

Foreign Currency Translation. The financial statements of subsidiaries located outside the U.S., where the local currency is the functional currency, are translated into U.S. Dollars using exchange rates in effect at the period end for assets and liabilities and average exchange rates during each reporting period for results of operations. Adjustments resulting from the translation of these financial statements are reflected as a separate component of shareholders' equity. There are no operating subsidiaries located outside the U.S. where the U.S. Dollar is the functional currency. Transaction and remeasurement gains or losses included in income were gains of \$0.2 million, losses of \$0.4 million and losses of \$0.5 million in 2023, 2022 and 2021, respectively. These amounts do not include the effects between reporting periods that exchange rate changes have on income of the locations outside the U.S. that result from translation into U.S. Dollars.

Cash, Cash Equivalents and Restricted cash. Cash, cash equivalents and restricted cash consist of cash on hand in excess of daily operating requirements and highly liquid investments with original maturities of three months or less. At December 31, 2023 and 2022, Tredegar had cash, cash equivalents and restricted cash of \$13.5 million and \$19.2 million, respectively, including funds held in locations outside the U.S. of \$9.8 million and \$10.3 million, respectively.

The Company's policy permits investment of excess cash in marketable securities that have the highest credit ratings and maturities of less than one year. The primary objectives of the policy are safety of principal and liquidity.

The following table provides a reconciliation of cash, cash equivalents and restricted cash to amounts shown in the consolidated statements of cash flows:

	D	ecember 31,	December 31,
(In thousands)		2023	2022
Cash and cash equivalents	\$	9,660	\$ 19,232
Restricted cash		3,795	—
Total cash, cash equivalents and restricted cash	\$	13,455	\$ 19,232

Restricted cash as of December 31, 2023 consists of \$3.4 million of receipts that have not yet been applied to the ABL Facility (defined below). See Note 7 for additional information.

Accounts and Other Receivables, net. Accounts receivables are stated at the amount invoiced to customers less allowances for doubtful accounts. Accounts receivables are non-interest bearing and arise from the sale of products to customers under typical industry trade terms. Notes receivables are immaterial. Past due amounts are determined based on established terms and charged-off when deemed uncollectible. The allowance for doubtful accounts is determined based on an assessment of probable losses taking into account past due amounts, customer credit profile, historical experience and current economic conditions. For receivables that do not have a specific allowance, the loss rate is computed by segment to apply to the remaining receivables balance, using each segment's historic loss rate. Other receivables include value-added taxes related to certain foreign subsidiaries and other miscellaneous receivables due within one year. For certain customers, the Company has arrangements in place with financial institutions whereby certain customer receivables are sold to the financial institution at a discount and without recourse. Upon sale, the associated receivable is unrecognized, and the discount is recognized. For more information on accounts and other receivables, net, see Note 2.

Inventories. Inventories are stated at the lower of cost or market, with cost determined using the last in, first out ("LIFO") method, the weighted average cost or the first in, first out ("FIFO") method. Cost elements included in work-in-process and finished goods inventories are raw materials, direct labor and manufacturing overhead. Finished goods, work-in-process, raw materials and supplies, stores and other inventory are reviewed to determine if inventory quantities are in excess of forecasted usage or if they have become obsolete.

Property, Plant and Equipment. Accounts include costs of assets constructed or purchased, related delivery and installation costs and interest incurred on significant capital projects during their construction periods. Expenditures for renewals and betterments also are capitalized, but expenditures for repairs and maintenance are expensed as incurred. The cost and accumulated depreciation applicable to assets retired or sold are removed from the respective accounts, and gains or losses thereon are included in income. Capital expenditures for property, plant and equipment include capitalized interest. Capitalized interest included in capital expenditures for property, plant and equipment was immaterial. Depreciation is computed primarily by the straightline method based on the estimated useful lives of the assets that generally range from 5 to 40 years for buildings and land improvements and 2 to 20 years for machinery and equipment.

Goodwill and Identifiable Intangibles. The excess of the purchase price over the fair value of identifiable net assets of acquired companies is allocated to goodwill. The Company assesses goodwill for impairment when events or circumstances indicate that the carrying value may not be recoverable, or, at a minimum, on an annual basis (December 1st of each year). When assessing goodwill for impairment, accounting guidance allows the Company to first perform a qualitative assessment ("Step 0 analysis"), which evaluates certain qualitative factors, including macroeconomic conditions, industry and market considerations, cost factors and overall financial performance, as well as company and reporting unit factors. If the Company's Step 0 analysis indicates that it is more likely than not that the fair value of a reporting unit is less than its carrying amount, then the Company would perform a quantitative impairment test ("Step 1 analysis").

During 2023, uncertainty about the timing of a recovery in the consumer electronics market persisted, and manufacturers in the supply chain for consumer electronics continued to experience reduced capacity utilization and inventory corrections. In light of the limited visibility on the timing of a recovery and the expected adverse future impact to the Surface Protection business, coupled with a cautious outlook on new product development opportunities, the Company performed a Step 1 goodwill impairment analysis, as of June 30, 2023 and September 30, 2023, of the Surface Protection component of PE Films. The analyses concluded that the fair value of Surface Protection was less than its carrying value, thus a non-cash partial goodwill impairment of \$34.9 million (\$27.0 million after deferred income tax benefits) was recognized during 2023.

The Company estimated the fair value of Surface Protection by: (i) computing an estimated enterprise value ("EV") utilizing the discounted cash flow method (the "DCF Method"), (ii) applying adjustments for any surplus or deficient working capital, (iii) adding cash and cash equivalents, and (iv) subtracting interest-bearing debt. The DCF Method was used, incorporating Surface Protection's latest projections, which reflect updated expected market recovery levels, feasibility of



launching new product applications, competitive pricing and cash flows associated with production efficiencies, as well as consideration of cost savings and inventory corrections.

As of December 1, 2023, the Company's reporting units with goodwill were Surface Protection in PE Films and Futura in Aluminum Extrusions. Both of these reporting units have separately identifiable operating net assets (operating assets including goodwill and identifiable intangible assets net of operating liabilities). The Company's Step 0 analysis of these reporting units concluded that it is more likely than not that the fair value of each reporting unit was greater than its carrying value. Therefore, the Step 1 quantitative goodwill impairment tests for these reporting units were not necessary. The Surface Protection and Futura reporting units had goodwill in the amounts of \$22.4 million and \$13.3 million, respectively, at December 31, 2023.

For more information on goodwill and identifiable intangibles, see Note 5.

Impairment of Long-Lived Assets. The Company reviews long-lived assets for possible impairment when events indicate that an impairment may exist. For assets that are held and used in operations, if events indicate that an asset may be impaired, the Company estimates the future unlevered pre-tax cash flows expected to result from the use of the asset and its eventual disposition. Assets are grouped for this purpose at the lowest level for which there are identifiable and independent cash flows. If the sum of these undiscounted pre-tax cash flows is less than the carrying amount of the asset group, an impairment loss is calculated. Measurement of the impairment loss is the amount by which the carrying amount exceeds the estimated fair value of the asset group. Assets that are held for sale are reported at the lower of their carrying amount or estimated fair value less cost to sell, with an impairment loss recognized for any write-down required.

As of December 31, 2023 and 2022, no events, other than the Richmond Technical Center assets that went held for sale in the third quarter of 2023, were identified that indicated long-lived assets may be impaired.

Pension Costs and Postretirement Benefit Costs Other than Pensions. Pension costs and postretirement benefit costs other than pensions have been accrued over the period employees provided service to Tredegar. Liabilities and expenses for pension plans and other postretirement benefits are determined using actuarial methodologies and incorporate significant assumptions, including the rate used to discount the future estimated liability, the long-term rate of return on plan assets, and several assumptions relating to the employee workforce. The Company recognizes the funded status of its pension and other postretirement plans in the accompanying consolidated balance sheets. Tredegar's policy has been to fund its pension plans at amounts not less than the minimum requirements of the Employee Retirement Income Security Act ("ERISA") of 1974 and to fund postretirement benefits other than pensions when claims are incurred.

In February 2022, Tredegar announced the initiation of a process to terminate and settle its frozen defined benefit pension plan through lump sum distributions and the purchase of annuity contracts. On November 3, 2023, the pension plan termination and settlement process for the Company was completed. For more information, see Note 8.

Revenue Recognition. The Company's revenue is primarily generated from the sale of finished products to customers. Those sales predominantly contain a single performance obligation and revenue is recognized at the point in time when control of the product is transferred to customers, along with the title, risk of loss and rewards of ownership. Depending on the arrangement with the customer, these criteria are met either at the time the product is shipped or when the product is made available or delivered to the destination specified in the agreement with the customer.

Sales revenue is recognized in an amount that reflects the consideration the Company expects to be entitled to in exchange for that finished product. The Company offers various discounts, rebates and allowances to customers, (collectively, "allowances"), all of which are considered when determining the transaction price. Certain allowances are fixed and determinable at the time of sale and are recorded at the time of sale as a reduction to revenues. Other allowances can vary depending on future outcomes such as sales returns and customer sales volume, thus representing variable consideration.

Amounts billed to customers related to freight are classified as sales revenue and the cost of freight is classified as a separate line in the accompanying consolidated statements of income. Taxes assessed by a governmental authority that are both imposed on and concurrent with a specific revenue-producing transaction between Tredegar and its customers (such as value-added taxes) are accounted for on a net basis and therefore excluded from revenues. See Note 13 for disaggregation of revenue by segment and type. See Note 2 for a table showing accounts and other receivables, net of allowance for bad debts.

Revenue expected to be recognized in any future period related to remaining performance obligations, excluding i) revenue pertaining to contracts that have an original expected duration of one year or less, ii) contracts where revenue is recognized as invoiced and iii) variable consideration related to unsatisfied performance obligations, is not expected to materially impact the Company's financial results.

Research and Development ("R&D") Costs. R&D costs are expensed as incurred and include primarily salaries, wages, employee benefits, equipment depreciation, facility costs and the cost of materials consumed relating to R&D efforts. R&D costs include a reasonable allocation of indirect costs.

In August 2023, the Company adopted a plan to close the PE Films technical center in Richmond, VA and reduce its efforts to develop and sell films supporting the semiconductor market. Future research and development activities for PE Films will be performed at the facility in Pottsville, PA. PE Films continues to have new business opportunities primarily relating to surface protection films that protect components of flat panel and flexible displays. The Company anticipates all activities to cease at the PE Films technical center in Richmond, VA, by the end of the first quarter of 2024. The Company recognized total expense incurred through December 31, 2023 associated with exit activities of \$1.3 million for: (i) severance and related costs (\$0.9 million) and (ii) building closure costs (\$0.4 million). In addition, the Company recognized a non-cash asset impairment (\$3.5 million), accelerated depreciation (\$0.3 million) and a gain on the lease modification (\$0.1 million).

A reconciliation of the beginning and ending balances of accrued expense associated with exit and disposal activities and charges associated with asset impairments reported as "Asset impairments and costs associated with exit and disposal activities, net of adjustments" in the consolidated statements of income for the year ended December 31, 2023 is shown below.

(In thousands)	Severar	nce	Asset impairme	nt	Ot	her	Total	
Balance at January 1, 2023	\$	—	\$	_	\$	_	\$	—
Richmond Technical Center		895		3,454		628		4,977
Charges		895		3,454		628		4,977
Cash Spend		510				312		822
Charges against assets				3,454		188		3,642
Balance at December 31, 2023	\$	385	\$	_	\$	128	\$	513

Leases. At inception, the Company determines if an arrangement contains a lease and whether that lease meets the classification criteria of a finance or operating lease. The Company has elected to not record short-term leases with an original lease term of one year or less in the consolidated balance sheet. To the extent such leases contain renewal options that the Company intends to exercise, the related Right-of-Use ("ROU") asset and lease liability are included in the consolidated balance sheet. Some of the Company's lease arrangements contain lease components (e.g., minimum rent payments) and non-lease components (e.g., maintenance, labor charges, etc.). The Company generally accounts for the lease and non-lease components as a single lease component.

Certain of the Company's lease agreements include rental payments that are adjusted periodically for an index or rate. The leases are initially measured using the projected payments adjusted for the index or rate in effect at the commencement date. The Company's lease agreements do not contain any material residual value guarantees or material restrictive covenants.

Operating leases are included in "Right-of-use lease assets", "Lease liabilities - short-term" and "Lease liabilities - long-term" on the consolidated balance sheets. These assets and liabilities are recognized at the commencement date based on the present value of remaining lease payments over the lease term using the Company's secured incremental borrowing rates, adjusted for term and geographic location using country-based swap rates. As a result of the Company's review of new and existing lease contracts, there were no instances where the Company could readily determine a rate implicit in the lease.

Lease expense for operating leases is recognized on a straight-line basis over the lease term. Variable lease expense is recognized in the period in which the obligation for those payments is incurred. Depending upon the specific use of the ROU asset, lease expense is included in the "Cost of goods sold", "Freight", "Selling, general and administrative", and "Research and development" line items on the consolidated statements of income. Lease income is not material to the results of operations for the years ended December 31, 2023 and 2022, respectively. Additional disclosure regarding Tredegar's leases is included in Note 4.

Income Taxes. Income taxes are recognized during the period in which transactions enter into the determination of income for financial reporting purposes, with deferred income taxes being provided at enacted statutory tax rates on the differences between the financial reporting and tax bases of assets and liabilities (see Note 12). Tredegar's policy is to accrue U.S. federal income taxes to the extent required under GAAP on unremitted earnings of all foreign subsidiaries where required. However, Tredegar only records U.S. federal income taxes on unremitted earnings of its foreign subsidiaries where Tredegar cannot take steps to eliminate any potential tax on future distributions from its foreign subsidiaries. Because of the accumulation of significant losses related to foreign currency translations at Terphane Limitada, there were no unrecorded deferred income tax liabilities associated with U.S. federal income taxes and foreign withholding taxes on Terphane Limitada's undistributed earnings as of December 31, 2023 and December 31, 2022.

A valuation allowance is recorded in the period when the Company determines that it is more likely than not that all or a portion of deferred income tax assets may not be realized. The establishment and removal of a valuation allowance requires the Company to consider all positive and negative evidence and make a judgmental decision regarding the amount of valuation allowance required as of a reporting date. The benefit of an uncertain tax position is included in the accompanying financial statements when the Company determines that it is more likely than not that the position will be sustained, based on the



technical merits of the position, if the taxing authority examines the position and the dispute is litigated. This determination is made on the basis of all the facts, circumstances and information available as of the reporting date.

Earnings Per Share. Basic earnings per share is computed using the weighted average number of shares of common stock outstanding. Diluted earnings per share is computed using the weighted average common and potentially dilutive common equivalent shares outstanding, determined as follows:

	2023	2022	2021
Weighted average shares outstanding used to compute basic earnings per share	34,133,078	33,805,530	33,562,684
Incremental shares attributable to stock options and restricted stock	—	20,900	107,566
Shares used to compute diluted earnings per share	34,133,078	33,826,430	33,670,250

Incremental shares attributable to stock options and restricted stock are computed under the treasury stock method using the average market price during the related period. The Company had a net loss for the year ended December 31, 2023, so there is no dilutive impact for such shares. If the Company had reported net income for the year ended December 31, 2023, average out-of-the-money options to purchase shares that were excluded from the calculation of incremental shares attributable to stock options and restricted stock would have been 2,925,091. The average out-of-the-money options to purchase shares that were excluded from the calculation of incremental shares attributable to stock options and restricted stock were 2,760,983 and 1,582,222 for the years ended December 31, 2022 and 2021, respectively.

Stock-Based Employee Compensation Plans. The cost of all share-based payments is recognized using the calculated fair value at the grant date, or the date of any later modification, over the requisite service period under the graded-vesting method. See Note 11 for additional information.

Financial Instruments. Tredegar uses derivative financial instruments for the purpose of hedging aluminum price volatility and currency exchange rate exposures that exist as part of transactions associated with ongoing business operations. The Company's derivative financial instruments are designated as and qualify as cash flow hedges and are recognized in the accompanying balance sheet at fair value. A change in the fair value of the derivative that is highly effective and that is designated and qualifies as a cash flow hedge is recorded in other comprehensive income. Gains and losses reported in other comprehensive income (loss) are reclassified to earnings in the periods in which earnings are affected by the variability of cash flows of the hedged transaction. Such gains and losses are reported in the same line as the underlying hedged item, and the cash flows related to financial instruments are classified in the consolidated statements of cash flows in a manner consistent with those of the transactions being hedged.

The Company's policy requires that it formally document all relationships between hedging instruments and hedged items, as well as its risk management objective and strategy for undertaking various hedge transactions. The Company also uses regression analysis, unless the hedge qualifies for other methods of assessing effectiveness, to formally assess (both at the hedge's inception and on an ongoing basis) whether the derivatives that are used in hedging transactions have been highly effective in offsetting changes in the fair value or cash flows of hedged items and whether those derivatives may be expected to remain highly effective in future periods. When it is determined that a derivative is not (or has ceased to be) highly effective as a hedge, the Company discontinues hedge accounting prospectively.

As a policy, Tredegar does not engage in speculative or leveraged transactions, nor does it hold or issue financial instruments for trading purposes. Additional disclosure of the utilization of derivative hedging instruments is included in Note 10.

Comprehensive Income (Loss). Comprehensive income (loss) is defined as net income or loss as adjusted by other comprehensive income or loss items. Other comprehensive income (loss) includes changes in foreign currency translation adjustments; unrealized gains and losses on derivative financial instruments; prior service costs and net gains or losses from pension and other postretirement benefit plans arising during the period; and amortization of these prior service costs and net gain or loss adjustments; and during the period, realized net actuarial loss for pension settlement all recorded net of deferred income taxes.

The changes in accumulated other comprehensive income (loss) by component are summarized as follows:

(In thousands)	Foreign Currency Translation	Gain (Loss) on Derivative Financial Instruments	Adjust	Total Accumulated Other Comprehensive Income (Loss)
Balance at January 1, 2021	\$ (84,149)	\$ 2,264	\$ (96,519)	\$ (178,404)
Other comprehensive income (loss)	(2,008)	3,800	23,932	25,724
Income tax (expense) benefit	365	(842)	(5,212)	(5,689)
Other comprehensive income (loss), net of tax	(1,643)	2,958	18,720	20,035
Reclassification adjustment to net income (loss)	_	(5,513)	16,862	11,349
Income tax (expense) benefit		1,192	(3,676)	(2,484)
Reclassification adjustment to net income (loss), net of tax		(4,321)	13,186	8,865
Other comprehensive income (loss), net of tax	(1,643)	(1,363)	31,906	28,900
Balance at December 31, 2021	(85,792)	901	(64,613)	(149,504)
Other comprehensive income (loss)	3	(1,256)	(6,464)	(7,717)
Income tax (expense) benefit	(290)	(374)	1,400	736
Other comprehensive income (loss), net of tax	(287)	(1,630)	(5,064)	(6,981)
Reclassification adjustment to net income (loss)	_	(2,461)	13,606	11,145
Income tax (expense) benefit	_	710	(2,965)	(2,255)
Reclassification adjustment to net income (loss), net of tax	_	(1,751)	10,641	8,890
Other comprehensive income (loss), net of tax	(287)	(3,381)	5,577	1,909
Balance at December 31, 2022	(86,079)	(2,480)	(59,036)	(147,595)
Other comprehensive income (loss)	3,511	11,794	1,935	17,240
Income tax (expense) benefit	(469)	(2,977)	(422)	(3,868)
Other comprehensive income (loss), net of tax	3,042	8,817	1,513	13,372
Reclassification adjustment to net income (loss)	—	(7,580)	101,323	93,743
Income tax (expense) benefit		2,044	(43,261)	(41,217)
Reclassification adjustment to net income (loss), net of tax		(5,536)	58,062	52,526
Other comprehensive income (loss), net of tax	3,042	3,281	59,575	65,898
Balance at December 31, 2023	\$ (83,037)		\$ 539	\$ (81,697)

The amounts reclassified out of accumulated other comprehensive income (loss) related to pension and other postretirement benefits are included in the computation of net periodic pension costs, see Note 8 for additional details.

Recently Issued Accounting Standards.

New accounting pronouncements adopted in 2023:

In July 2023, the Financial Accounting Standard Board ("FASB") issued Accounting Standards Updated ("ASU") 2023-03 to amend various Securities and Exchange Commission ("SEC") paragraphs in the Accounting Standards Codification ("ASC") to primarily reflect the issuance of SEC Staff Accounting Bulletin No. 120. ASU No. 2023-03, "Presentation of Financial Statements (Topic 205), Income Statement—Reporting Comprehensive Income (Topic 220), Distinguishing Liabilities from Equity (Topic 480), Equity (Topic 505), and Compensation—Stock Compensation (Topic 718): Amendments to SEC Paragraphs Pursuant to SEC Staff Accounting Bulletin No. 120, SEC Staff Announcement at the March 24, 2022 Emerging Issues Task Force ("EITF") Meeting, and Staff Accounting Bulletin Topic 6.B, Accounting Series Release 280—General Revision of Regulation S-X: Income or Loss Applicable to Common Stock." ASU 2023-03 amends the ASC for SEC updates pursuant to SEC Staff Accounting Bulletin No. 120; SEC Staff Accounting Bulletin No. 120; SEC Staff Accounting Bulletin Series Release 280 – General Revision of Regulation of Regulation S-X: Income or Loss Applicable to Common Stock. These updates were immediately effective and did not have a material impact on the Company's consolidated financial statements.

Accounting standards not yet adopted:

In October 2023, the FASB issued ASU 2023-06 to amend various paragraphs in the ASC to primarily reflect the issuance of SEC Staff Bulletin No. 33-10532. ASU 2023-06 will impact various disclosure areas, including the statement of cash flows, accounting changes and error corrections, earnings per share, debt, equity, derivatives, and transfers of financial assets. The amendments in this ASU 2023-06 will be effective on the date the related disclosures are removed from Regulation S-X or Regulation S-K by the SEC and will no longer be effective if the SEC has not removed the applicable disclosure requirement by June 30, 2027. Early adoption is not permitted. The Company does not expect a material impact from the adoption of this standard on our consolidated financial statements and related disclosures.

In November 2023, the FASB issued ASU 2023-07 to improve reportable segment disclosure and requirements, primarily through the enhanced disclosures about significant segment expenses. ASU 2023-07 expands public entities' segment disclosures by requiring disclosure of significant segment expenses that are regularly provided to the chief operating decision maker and included within each reported measure of segment profit or loss, an amount and description of its composition for other segment items, and interim disclosures of a reportable segment's profit or loss and assets. All disclosure requirements of ASU 2023-07 are required for entities with a single reportable segment. This ASU is effective for fiscal years beginning after December 15, 2023 and interim period beginning after December 15, 2024, with early adoption permitted. The amendments in this ASU are to be applied retrospectively to all prior periods presented in the financial statements. The Company is currently evaluating the impact of this standard on our consolidated financial statements and related disclosures.

In December 2023, the FASB issued ASU 2023-09 to improve the income tax disclosures related to the rate reconciliation and income taxes paid information and to improve the effectiveness of income tax disclosures. The amendments in this ASU will require the Company to disclose specified additional information in its income tax rate reconciliation and provide additional information for reconciling items that meet a quantitative threshold. ASU 2023-09 will also require the Company to disaggregate its income taxes paid disclosure by federal, state and foreign taxes, with further disaggregation required for significant individual jurisdictions. This ASU is effective for annual periods beginning after December 15, 2024, early adoption is permitted. The Company is currently evaluating the impact of this standard on our consolidated financial statements and related disclosures.

2. ACCOUNTS AND OTHER RECEIVABLES

As of December 31, 2023 and 2022, accounts receivable and other receivables, net, include the following:

(In thousands)	2023	2022
Customer receivables	\$ 67,183 \$	83,667
Other receivables	3,056	3,874
Total accounts and other receivables	70,239	87,541
Less: Allowance for bad debts	(2,301)	(2,997)
Total accounts and other receivables, net	\$ 67,938 \$	84,544

A reconciliation of the beginning and ending balances of the allowance for doubtful accounts for the three years ended December 31, 2023 is as follows:

(In thousands)	 2023	2022	2021
Balance, beginning of year	\$ 2,997 \$	1,736 \$	5 2,797
Charges to expense	882	1,926	1,440
Recoveries	102	2	35
Write-offs and settlements	(1,734)	(639)	(1,246)
Foreign exchange and other	54	(28)	(1,290)
Balance, end of year	\$ 2,301 \$	2,997 \$	5 1,736

3. INVENTORIES

Inventories consist of the following:

(In thousands)	2023	2022
Finished goods	\$ 29,821	\$ 34,686
Work-in-process	7,830	15,604
Raw materials	21,939	58,262
Stores, supplies and other	22,447	19,219
Total	\$ 82,037	\$ 127,771

Inventories stated on the LIFO basis amounted to \$7.2 million at December 31, 2023 and \$25.3 million at December 31, 2022, which were below replacement costs by \$13.2 million at December 31, 2023 and \$15.6 million at December 31, 2022. Inventories stated on the weighted average cost basis were \$45.3 million and \$62.9 million at December 31, 2023 and 2022, respectively, while inventories stated on the FIFO method amounted to \$29.6 million and \$39.5 million at December 31, 2023 and 2022, respectively.

4. LEASES

Tredegar has various operating lease agreements with remaining terms up to 9 years, including leases of real estate, office equipment and vehicles. As of December 31, 2023 and 2022, the Company had no finance lease agreements. Some leases include options to purchase the leased asset, terminate the agreement or extend the term of the agreement for one or more years. These options are included in the lease term when it is reasonably certain that the option will be exercised.

The following table presents a maturity analysis of the Company's operating leases as of December 31, 2023:

	Future Le	ase Payments
2024	\$	2,635
2025		2,458
2026		2,078
2027		1,786
2028		1,557
Thereafter		4,600
Total undiscounted operating lease payments		15,114
Less: Imputed interest		2,065
Present value of operating lease liabilities	\$	13.049



The following table summarizes lease costs, related cash flow and other information for the years ended December 31, 2023 and 2022. These costs are primarily related to long-term operating leases, but also include amounts for variable leases and short-term leases.

(In thousands)	2	2023		2022	
Operating lease expense	\$	2,882	\$		2,718
Other Information:					
Weighted-average remaining lease term for operating leases		7 years			8 years
Weighted-average discount rate for operating leases		4.46 %			4.27 %

5. GOODWILL AND IDENTIFIABLE INTANGIBLE ASSETS

A reconciliation of goodwill at December 31, 2023 and 2022 is as follows:

(In thousands)	 ıminum rusions ^(a)	PE Films ^(a)	Total
Net carrying value of goodwill at December 31, 2021	\$ 13,270	\$ 57,338	\$ 70,608
Net carrying value of goodwill at December 31, 2022	13,270	57,338	70,608
Goodwill impairment	_	(34,891)	(34,891)
Net carrying value of goodwill at December 31, 2023	\$ 13,270	\$ 22,447	\$ 35,717

(a) The goodwill of Aluminum Extrusions and PE Films is carried by the Futura and Surface Protection reporting units, respectively.

A reconciliation of identifiable intangibles at December 31, 2023 and 2022 is as follows:

(In thousands)	Customer Relationships	Proprietary Technology	Trade Names	Total
Gross carrying value at December 31, 2022	\$ 26,549	\$ 3,726	\$ 13,394	\$ 43,669
Accumulated amortization	(15,467)	(3,672)	(12,840)	(31,979)
Net carrying value at December 31, 2022	\$ 11,082	\$ 54	\$ 554	\$ 11,690
Gross carrying value at December 31, 2023	\$ 26,575	\$ 3,732	\$ 13,460	\$ 43,767
Accumulated amortization	(17,270)	(3,687)	(12,959)	(33,916)
Net carrying value at December 31, 2023	\$ 9,305	\$ 45	\$ 501	\$ 9,851

Amortization expense over the next five years is expected to be as \$1.9 million per year.

6. ACCRUED EXPENSES

Accrued expenses consist of the following:

(In thousands)	2023	2022
Payrolls, related taxes and medical and other benefits	6,261	5,916
Vacation	2,602	3,502
Workers' compensation and disabilities	2,178	2,051
Group annuity contract premium liability	2,000	
Customer rebates	1,891	1,154
Environmental liabilities	1,563	1,627
Accrued utilities	1,321	2,099
Accrued interest	1,236	407
Incentive compensation	612	6,103
Derivative contract liability	483	3,260
Accrued freight	440	2,298
Other	3,855	3,186
Total	\$ 24,442	\$ 31,603

7. DEBT AND CREDIT AGREEMENTS

ABL Facility

On August 3, 2023, the Company entered into Amendment No. 2 to the Second Amended and Restated Credit Agreement (collectively the "Prior Credit Agreement"), which amended the financial covenants and decreased aggregate borrowings from \$375 million to \$200 million.

On December 27, 2023, the Company entered into Amendment No. 3 (the "ABL Facility") to the Prior Credit Agreement, which provides the Company with \$180 million senior secured asset-based revolving credit facility that will expire on June 30, 2026. The ABL Facility is secured by substantially all assets of the Company and its domestic subsidiaries, including equity in certain material first-tier foreign subsidiaries. Availability for borrowings under the ABL Facility is governed by a borrowing base, determined by the application of specified advance rates against eligible assets, including a portion of trade accounts receivable, inventory, cash and cash equivalents, owned real properties, and owned machinery and equipment. Upon the earlier of March 31, 2025 or the date the Company receives the proceeds from the sale of Terphane (the "ABL Adjustment Date"), the \$180 million ABL Facility will be reduced to \$125 million. As of December 31, 2023, availability under the ABL Facility was \$22.9 million, after reducing the availability by the aggregate outstanding borrowings of \$126.3 million, standby letters of credit of \$13.1 million, and the Minimum Liquidity (as defined in the ABL Facility) financial covenant. The Company incurred \$2.6 million of debt issuance costs in conjunction with the ABL Facility, which are being amortized on a straight-line basis over the remaining term of the ABL Facility.

Outstanding borrowings accrue interest at the rates elected by the Company depending on the type of loan and denomination of such borrowing. With respect to revolving loans denominated in U.S. Dollars, the Company may elect interest rates at:

- Alternate Base Rate ("ABR") plus 2.50% before the ABL Adjustment Date and the applicable ABR Spread (as defined in the ABL Facility) after the ABL Adjustment Date are determined in accordance with an excess availability-based pricing grid. ABR is defined, in part, as the greater of (a) the Prime Rate in effect on such day, (b) the Federal Reserve Bank of New York Rate in effect on such day plus ½ of 1% and (c) the Adjusted Term SOFR Rate (defined below) for a one-month period plus 1%; or
- The Adjusted Term SOFR Rate plus 3.50% before the ABL Adjustment Date and the applicable Term Benchmark Spread (as defined in the ABL Facility) are determined in accordance with an excess availability-based pricing grid after the ABL Adjustment Date. Adjusted Term SOFR Rate is defined as the Term SOFR Rate plus 0.10%, subject to an initial Floor (as defined in the ABL Facility) of 0%.

Interest rate indices for select non-U.S. dollar borrowings, including borrowings denominated in Euro, Pounds Sterling, Swiss Francs and Japanese Yen, remain consistent with the terms of the Prior Credit Agreement.

Based upon the quarterly average of daily availability under the ABL Facility, the interest rate pricing grid applicable after the ABL Adjustment Date will be as follows:

Pricing under the ABL Facility (Basis Points)										
Quarter Average of Daily Availability	Term Benchmark Spread	ABR Spread	Commitment Fee*							
> 66% of \$125 million aggregate commitment	225.0	125.0	40.0							
\leq 66% but > 33% of \$125 million aggregate commitment	250.0	150.0	40.0							
\leq 33% of \$125 million aggregate commitment	275.0	175.0	40.0							

* The Commitment Fee before the ABL Adjustment Date and after the ABL Adjustment Date remain the same as reflected in this table.

Under the terms of the ABL Facility, certain domestic bank accounts are subject to blocked account agreements, each of which contains a springing feature whereby the lenders may exercise control over those accounts during a cash dominion period (any such period, a "Cash Dominion Period"). A Cash Dominion Period was implemented on the date of the closing of the ABL Facility and will remain in effect at all times prior to the ABL Adjustment Date. After the ABL Adjustment Date, a Cash Dominion Period goes into effect if availability under the ABL Facility falls below 12.5% or an Event of Default (as defined in the ABL Facility) occurs. The Company would then be subject to the Cash Dominion Period until the Event of Default is waived or ABL Facility availability is above 12.5% of the \$125 million aggregate commitment for 30 consecutive days. Receipts that have not yet been applied to the ABL Facility are classified as restricted cash in the Company's consolidated balance sheets.



The financial covenants in the ABL Facility, which are reported to lenders on a monthly basis, include:

Until the ABL Adjustment Date, the Company is required to maintain (i) minimum Credit EBITDA (as defined in the ABL Facility), as of the end of each fiscal month for the 12-month period then ended (presented below) and (ii) a Minimum Liquidity (as defined in the ABL Facility) of \$10.0 million.

Minimum Credit EBITDA	A (In thousands)	
December 2023	\$	21,070
January 2024		21,110
February 2024		18,750
March 2024		16,640
April 2024		19,780
May 2024		19,660
June 2024		19,450
July 2024		21,860
August 2024		22,830
September 2024		25,370
October 2024		26,070
November 2024		27,640
December 2024		29,640
January 2025		29,740
February 2025		29,850
March 2025	\$	29,980

• Following the ABL Adjustment Date, the foregoing financial covenants will cease to exist and will be replaced with a minimum fixed charge coverage ratio of 1.00:1.00 that will be triggered in the event that availability is less than 10% of \$125 million commitment amount and continuing thereafter until availability is greater than 10% of the \$125 million commitment amount for 30 consecutive days.

In addition to the financial covenants, the ABL Facility contains restrictive covenants, including covenants that restrict the Company's ability to pay dividends and repurchase shares of its common stock.

If at any time the availability under the ABL facility is less than 10% (but on and after the ABL Adjustment Date, 20%) of the maximum aggregate principal amount in effect at such time or an Event of Default occurs, the Company's current monthly reporting requirements to lenders changes to a weekly cadence until the Event of Default is waived, cured or the availability under the ABL facility is above 10% (but on and after the ABL Adjustment Date, 20%) of the maximum aggregate principal amount for 30 consecutive days.

The ABL Facility has customary representations and warranties including, as a condition to each borrowing, that all such representations and warranties are true and correct in all material respects (including a representation that no Material Adverse Effect (as defined in the ABL Facility) has occurred since December 31, 2022). In the event that the Company cannot certify that all conditions to the borrowing have been met, the lenders can restrict the Company's future borrowings under the ABL Facility. Because a Cash Dominion Period is currently in effect and the Company is required to represent that no Material Adverse Effect has occurred as a condition to borrowing, the outstanding debt under the ABL Facility (all contractual payments due on June 30, 2026) is classified as a current liability in the consolidated balance sheets.

In accordance with the ABL Facility, the lenders have been provided with the Company's financial statements, covenant compliance certificates and projections to facilitate their ongoing assessment of the Company. Accordingly, the Company believes the likelihood that lenders would exercise the subjective acceleration clause whereby prohibiting future borrowings is remote. As of December 31, 2023, the Company was in compliance with all debt covenants.

Terphane Brazil Loan

On October 26, 2023, Flexible Packaging Film's business unit in Brazil ("Terphane Ltda."), the Company's wholly owned subsidiary in Brazil, borrowed \$20 million secured by certain of its assets ("Terphane Brazil Loan"). This U.S. Dollar borrowing matures on October 30, 2028, with interest payable quarterly at an annual floating interest rate of the Secured Overnight Financing Rate ("SOFR") plus 5.99%. The SOFR rate was 5.36% as of December 31, 2023. Quarterly principal payments of \$1.7 million begin starting in year 3 of the loan. There are no prepayment penalties. The Company expects that the Terphane Brazil Loan will be repaid (and collateral released) upon the closing of the Contingent Terphane Sale. On October 26, 2023, the Company borrowed \$20 million from Terphane Brazil (the "Intercompany Loan") at the same interest rate as the Terphane Brazil Loan, thereby transferring the funds to the U.S. The Company will repay the Intercompany Loan in conjunction with the closing of the Contingent Terphane Sale.

8. RETIREMENT PLANS AND OTHER POSTRETIREMENT BENEFITS

Tredegar sponsored a noncontributory defined benefit (pension) plan covering certain current and former U.S. employees. The plan for salaried and hourly employees was based on a formula using the participant's years of service and compensation or using the participant's years of service and a dollar amount. The plan is closed to new participants and pay for active plan participants for benefit calculations was frozen as of December 31, 2007. As of January 31, 2018, the plan no longer accrued benefits associated with crediting employees for service, thereby freezing all future benefits under the plan. On February 10, 2022, Tredegar announced the initiation of a process to terminate and settle its frozen defined benefit pension plan through lump sum distributions and the purchase of annuity contracts. In connection therewith, on February 9, 2022, the Company contributed \$50 million to the pension plan.

During the third quarter of 2023, the Company remeasured the pension plan, which resulted in a pre-tax pension settlement loss in the consolidated results of operation of \$25.6 million. The remeasurement of the pension benefit obligation and plan assets was triggered by \$64.5 million of lump sum distributions from the pension plan assets which exceeded the pension plan's service and interest cost.

On September 27, 2023, the Company borrowed \$30 million under the Prior Credit Agreement in anticipation of the final funding expected for terminating its defined benefit pension plan obligation. On October 31, 2023, the Company used this cash to contribute \$27.7 million to fully fund the pension plan with the amount necessary to purchase from Massachusetts Mutual Life Insurance Company a nonparticipating single premium group annuity contract for \$157.5 million. On November 3, 2023, the pension plan termination and settlement process was completed, and the Company's relevant pension plan obligation was transferred to Massachusetts Mutual Life Insurance Company. This completed the pension plan termination process that began in February 2022. As a result of the routine administrative process to transition the pension plan, the Company recognized a \$2.0 million charge to adjust the initial purchase price of the nonparticipating single premium group annuity contract. During the fourth quarter of 2023, the Company recognized a pre-tax pension settlement loss of \$66.7 million.

Tredegar also has a non-qualified supplemental pension plan covering certain employees. Effective December 31, 2005, further participation in this plan was terminated and benefit accruals for existing participants were frozen. The plan was designed to restore all or a part of the pension benefits that would have been payable to designated participants from the principal pension plans if it were not for limitations imposed by income tax regulations. The projected benefit obligation relating to this unfunded plan was \$1.6 million and \$1.7 million at December 31, 2023 and December 31, 2022, respectively. Pension expense recognized for this plan was \$0.1 million in 2023, 2022 and 2021. This information has been included in the pension benefit tables below.

In addition to providing pension benefits, the Company provides postretirement life insurance and health care benefits for certain groups of employees. Tredegar and retirees share in the cost of postretirement health care benefits, with employees hired on or before January 1, 1993, receiving a fixed subsidy to cover a portion of their health care premiums. The Company eliminated prescription drug coverage for Medicare-eligible retirees as of January 1, 2006. Consequently, Tredegar is not eligible for any federal subsidies.

The following tables reconcile the changes in benefit obligations and plan assets in 2023 and 2022, and reconcile the funded status to prepaid or accrued cost at December 31, 2023 and 2022:

	Pension Benefits				Other Post- Retirement Benefits				
(In thousands)	 2023	2022			2023	2022			
Change in benefit obligation:									
Benefit obligation, beginning of year	\$ 248,114	\$	316,169	\$	5,726	\$ 7,370			
Service cost	—				10	18			
Interest cost	9,623		8,945		288	207			
Effect of actuarial (gains) losses related to the following:									
Discount rate change	(10,751)		(61,519)		99	(1,483)			
Other	(6,459)		1,513		12	90			
Plan participant contributions	—				490	554			
Benefits paid	(16,957)		(16,994)		(913)	(1,030)			
Settlement payments and annuity purchase	(221,970)				—	—			
Benefit obligation, end of year	\$ 1,600	\$	248,114	\$	5,712	\$ 5,726			
Change in plan assets:									
Plan assets at fair value, beginning of year	\$ 218,119	\$	244,612	\$		\$ —			
Actual return on plan assets	(7,053)		(59,683)						
Employer contributions	27,861		50,184		423	476			
Plan participant contributions	_				490	554			
Benefits paid	(16,957)		(16,994)		(913)	(1,030)			
Settlement payments and annuity purchase	(221,970)					—			
Plan assets at fair value, end of year	\$ —	\$	218,119	\$		\$ —			
Funded status of the plans	\$ (1,600)	\$	(29,995)	\$	(5,712)	\$ (5,726)			
Amounts recognized in the consolidated balance sheets:									
Accrued expenses (current)	\$ 180	\$	180	\$	489	\$ 489			
Pension and other postretirement benefit obligations, net	1,420		29,815		5,223	5,237			
Net amount recognized	\$ 1,600	\$	29,995	\$	5,712	\$ 5,726			

The following table sets forth the assumptions used in accounting for the pension and other post-retirement benefits, and the components of net periodic benefit cost:

	D		Description				-	ther Post-	C	
	 Pension Benefits					Retire	ment Bene	fits		
(In thousands, except percentages)	2023		2022		2021	2023		2022		2021
Weighted-average assumptions used to determine benefit obligations:										
Discount rate	4.89 %		5.07 %	,	2.90 %	4.98 %		5.17 %)	2.86 %
Expected long-term return on plan assets	n/a		4.99 %	1	3.05 %	n/a		n/a		n/a
Weighted-average assumptions used to determine net periodic benefit cost:										
Discount rate ^(a)	5.07%/5.37%		2.90 %	,	2.57 %	5.17 %		2.86 %)	2.54 %
Expected long-term return on plan assets	n/a		3.05 %	,	5.00 %	n/a		n/a		n/a
Components of net periodic benefit cost:										
Service cost	\$ _	\$	_	\$	—	\$ 10	\$	18	\$	21
Interest cost	9,623		8,945		8,398	288		207		195
Expected return on plan assets	(8,109)		(8,174)		(11,316)	—		_		—
Amortization of prior service costs and gains or losses	9,245		13,746		17,003	(213)		(140)		(141)
Net periodic benefit cost	\$ 10,759	\$	14,517	\$	14,085	\$ 85	\$	85	\$	75
Pension settlement loss	92,291		—		—	—		—		—
Total benefit cost	\$ 103,050	\$	14,517	\$	14,085	\$ 85	\$	85	\$	75

(a) Prior to the pension lump sum distributions in August 2023, a discount rate of 5.07% was used to determine the net periodic benefit cost. Subsequent to August 2023, a discount rate of 5.37% was used to determine the net periodic benefit cost until the Company purchased a nonparticipating single premium group annuity contract in October 2023.

Net periodic benefit cost is determined using assumptions at the beginning of each year. Funded status is determined using assumptions at the end of each year. The amount of the accumulated benefit obligation is the same as the projected benefit obligation. At December 31, 2023, the effect of a 1% change in the health care cost trend rate assumptions would not impact the post-retirement obligation.

Expected benefit payments over the next five years and in the aggregate for 2028-2032 are as follows:

(In thousands)	Pension Benefits				
2024	\$	180	\$	481	
2025		172		470	
2026		165		456	
2027		157		445	
2028		148		433	
2028—2032		620		1,998	

The pre-tax amounts recorded in 2023, 2022 and 2021 in accumulated other comprehensive income (loss) consist of:

	Pension Benefits						Other Post-Retirement Bene				
(In thousands)	2023		2022 2021				2023	2022	2021		
Net actuarial (gain) loss	\$ 415	\$	103,998	\$	109,893	\$	(1,250) \$	(1,574) \$	(320)		

The amounts in accumulated other comprehensive income, before related deferred income taxes, which are expected to be recognized as components of net periodic cost during 2024 are approximately \$0.1 million of benefit for other post-retirement plans.

There were no plan assets as of December 31, 2023. The percentage composition of assets held by the pension plan at December 31, 2022 was as follows:

	% Composition of Plan Assets at December 31,
	2022
Pension plan:	
Fixed income mutual fund	13.9 %
Private equity and hedge funds	4.8
Collective investment trust	69.9
Cash and cash equivalents	11.4
Total	100.0 %

Following the announcement to terminate and settle the pension plan in 2022, the Company contributed \$50 million to the pension plan and implemented (through consultation with its investment advisors) a liability-matching bond portfolio investment strategy (including a derivative overlay) that hedged the estimated settlement funding gap, which was approximately \$24 million (before plan administration costs) at that time. The overall objective of this hedging program was to minimize the volatility of the estimated settlement funding gap such that, as applicable interest rates moved up or down causing a decrease or increase in the estimated value of the settlement liability, the value of the matching bond portfolio and derivative overlay decreased or increased by a similar amount. Accordingly, the expected long-term rate return of 3.05% used in 2022 and 4.99% used in 2023 contemplated the liability-driven investment strategy.

A lower expected return on plan assets increased the amount of expense and vice versa. Decreases in the level of actual plan assets would also serve to increase the amount of pension expense. The total return on plan assets (net of fees and plan expenses), which was primarily affected by the change in fair value of plan assets, current year contributions and current year payments to participants, was approximately negative 15.1% in 2022 and positive 10.4% in 2021.

Estimates of the fair value of assets held by the Company's pension plan were provided by unaffiliated third parties. Investments in collective investment trusts, private equity, hedge funds and certain international equity securities were measured at net asset value, which was a practical expedient for measuring fair value. These assets were therefore excluded from the fair value hierarchy for each of the year presented. At December 31, 2022, the pension plan assets are categorized by level within the fair value measurement hierarchy as follows:

(In thousands)	in Ac Marke Identica		Quoted Prices in Active Markets for Identical Assets (Level 1)	Significant Other Observable Inputs (Level 2)	Significant Unobservable Inputs (Level 3)
Balances at December 31, 2022					
Cash and cash equivalents ^(a)	\$ 24,796	\$	24,796	\$ —	\$
Fixed income mutual fund	30,284		30,284	—	
Private equity and hedge funds ^(b)	10,250		—	—	10,250
Total plan assets at fair value	\$ 65,330	\$	55,080	\$ —	\$ 10,250
Investments measured at net asset value:					
Collective investment trust ^(c)	152,389				
Private equity and hedge funds	141				
Total investments measured at net asset value	\$ 152,530				
Securities sold and interest receivable	259				
Total plan assets, December 31, 2022	\$ 218,119				

(a) This category represents investments in cash and cash equivalents, which includes: 1.) cash held in the plan used for investments in U.S. Treasury futures which were entered into to minimize the volatility of the estimated settlement funding gap; and 2.) short term money market fund in which the amortized cost approximates fair value. These investments were highly liquid and therefore were classified as Level 1 securities.

(b) Represents the estimated fair market value of the Company's ownership in private equity and hedge funds which were probable of being sold for an amount different from the net asset value per share in connection with the expected termination of the pension plan.

(c) The collective investment trust contains liability hedging fixed income investments and were valued at the net asset value of the collective investment trust. The net asset value was used as a practical expedient to estimate fair value. The net asset value was based on the fair value of the underlying investments held by the fund less its liabilities.

(d) Represents investments in certain commodity funds measured using quoted market prices.

9. OTHER INCOME (EXPENSE), NET

Other income (expense), net consists of the following:

(In thousands)	2023	2022		2021
Gain on investment in kaléo ^(a)	\$ 262	\$	1,406	\$ 12,780
One-time tax credit in Brazil for unemployment/social security insurance non-income taxes resulting from a favorable decision by Brazil's Supreme Court regarding the calculation of such tax				8,486
COVID-19-related expenses ^(b)	(9)		(350)	(624)
Group annuity contract premium expense ^(c)	(2,000)			(•=•)
Other	(400)		(47)	(377)
Total	\$ (2,147)	\$	1,009	\$ 20,265

 (a) In January 2023 and May 2022, additional cash consideration of \$0.3 million and \$1.4 million, respectively was received related to customary post-closing adjustments. The gain in 2021 includes a \$0.3 million dividend received from kaléo in the first quarter of 2021.
 (b) Costs associated with operating under COVID-19 conditions include employee overtime expenses associated with absenteeism, personal protective equipment supplies

(b) Costs associated with operating under COVID-19 conditions include employee overtime expenses associated with absenteeism, personal protective equipment supplies and facility maintenance.

(c) See Note 8 for more information

On December 27, 2021, the Company completed the sale of its investment interests in kaleo, Inc. ("kaléo") (Series A-3 Preferred Stock, Series B Preferred Stock and common stock) that, taken together, represented on a fully diluted basis an approximate 18% interest in kaléo. Tredegar received closing cash proceeds of \$47.1 million.

In May 2021, the Brazil Supreme Court ruled in a leading case related to the amount of Brazilian value-added tax to exclude from the calculation of unemployment/social security insurance non-income taxes ("PIS/COFINS"). As a result, in the second quarter of 2021, the Company recorded a pre-tax gain of \$8.5 million for certain excess PIS/COFINS paid from 2003 to 2021, that included applicable interest, which the Company applied to required Brazilian federal tax payments during 2021. The pre-tax gain was recorded in "Other income (expense), net" in the consolidated statements of income.

10. DERIVATIVES

Tredegar uses derivative financial instruments for the purpose of hedging margin exposure from fixed-price forward sales contracts in Aluminum Extrusions and exposure from currency volatility that exist as part of ongoing business operations (primarily in Flexible Packaging Films). These derivative financial instruments are designated as and qualify as cash flow hedges and are recognized in the consolidated balance sheet at fair value. The fair value of derivative instruments recorded on the consolidated balance sheets is based upon Level 2 inputs. If individual derivative instruments with the same counterparty can be settled on a net basis, the Company records the corresponding derivative fair values as a net asset or net liability.

In the normal course of business, Aluminum Extrusions enters into fixed-price forward sales contracts with certain customers for the future sale of fixed quantities of aluminum extrusions at scheduled intervals. In order to hedge margin exposure created from the fixing of future sales prices relative to volatile raw material (aluminum) costs, Aluminum Extrusions enters into a combination of forward purchase commitments and futures contracts to acquire or hedge aluminum, based on the scheduled purchases for the firm sales commitments. The fixed-price firm sales commitments and related hedging instruments generally have durations of not more than 12 months, and the notional amount of aluminum futures contracts that hedged future purchases of aluminum to meet fixed-price forward sales contract obligations was \$7.7 million (5.6 million pounds of aluminum) at December 31, 2023 and \$30.7 million (20.3 million pounds of aluminum) at December 31, 2022.

The table below summarizes the location and gross amounts of aluminum derivative contract fair values (Level 2) in the consolidated balance sheets as of December 31, 2023 and 2022:

	December 31	1, 2023	3	December 31, 2022			
(In thousands)	Balance Sheet Account	Fair Value		Balance Sheet Account		Fair Value	
Derivatives Designated as Hedging Instruments							
Asset derivatives: Aluminum futures contracts	Prepaid expenses & other	\$	_	Prepaid expenses & other	\$	48	
Liability derivatives: Aluminum futures contracts	Accrued expenses		(483)	Accrued expenses		(3,260)	
Aluminum futures contracts	Other non-current liabilities		(9)	Other non-current liabilities		(369)	
Net asset (liability)		\$	(492)		\$	(3,581)	

In the event that a counterparty to an aluminum fixed-price forward sales contract chooses not to take delivery of its aluminum extrusions, the customer is contractually obligated to compensate Aluminum Extrusions for any losses on the related aluminum futures and/or forward contracts through the date of cancellation.

The Company's earnings are exposed to foreign currency exchange risk primarily through the translation of the financial statements of subsidiaries that have a functional currency other than the U.S. Dollar. The Company estimates that the net mismatch translation exposure for the Terphane Ltda. of its sales and raw materials quoted or priced in U.S. Dollars and its variable conversion, fixed conversion and sales, general and administrative costs (before depreciation and amortization) quoted or priced in Brazilian Real is annual net costs of R\$139 million Brazilian Real ("R\$").

Terphane Ltda. has the following outstanding foreign exchange average forward rate contracts to purchase Brazilian Real and sell U.S. Dollars:

USD Notional Amount (000s)	Average Forward Rate Contracted on USD/BRL	R\$ Equivalent Amount (000s)	Applicable Month	Estimated % of Terphane Ltda. R\$ Operating Cost Exposure Hedged
\$1,784	5.2993	R\$9,454	Jan-24	82%
\$1,766	5.3188	R\$9,393	Feb-24	81%
\$1,781	5.3346	R\$9,501	Mar-24	82%
\$1,827	5.3373	R\$9,751	Apr-24	84%
\$1,798	5.3588	R\$9,635	May-24	83%
\$1,812	5.3708	R\$9,732	Jun-24	84%
\$1,804	5.3848	R\$9,714	Jul-24	84%
\$1,806	5.4014	R\$9,755	Aug-24	84%
\$1,857	5.4107	R\$10,048	Sep-24	87%
\$1,851	5.4225	R\$10,037	Oct-24	87%
\$1,837	5.4403	R\$9,994	Nov-24	86%
\$1,801	5.4580	R\$9,830	Dec-24	85%
\$21,724	5.3786	R\$116,844		84%

These foreign currency exchange contracts have been designated and qualify as cash flow hedges of Terphane Ltda.'s forecasted sales to customers quoted or priced in U.S. Dollars over that period. By changing the currency risk associated with these U.S. Dollar sales, the derivatives have the effect of offsetting operating costs quoted or priced in Brazilian Real and decreasing the net exposure to Brazilian Real in the consolidated statements of income.

The table below summarizes the location and gross amounts of foreign currency forward contract fair values (Level 2) in the consolidated balance sheets as of December 31, 2023 and 2022:

	December 31	, 202	3	December 31, 2022		
(In thousands)	Balance Sheet Account	Fair Value		Balance Sheet Account		Fair Value
Derivatives Designated as Hedging Instruments						
Asset derivatives: Foreign currency forward contracts	Prepaid expenses and other	\$	2,050	Prepaid expenses and other	\$	781
Foreign currency forward contracts	Other non-current assets		146	Other non-current assets		33
Liability derivatives: Foreign currency forward contracts	Other non-current liabilities		_	Other non-current liabilities		(3)
Net asset (liability)		\$	2,196		\$	811

These derivative contracts involve elements of market risk that are not reflected on the consolidated balance sheet, including the risk of dealing with counterparties and their ability to meet the terms of the contracts. The counterparties to any forward purchase commitments are major aluminum brokers and suppliers, and the counterparties to any aluminum futures contracts are major financial institutions. Fixed-price forward sales contracts are major financial institutions. Fixed-price forward sales contracts are major financial institutions.

The pre-tax effect on net income (loss) and other comprehensive income (loss) of derivative instruments classified as cash flow hedges and described in the previous paragraphs for years ended December 31, 2023, 2022, and 2021 is summarized in the tables below:

(In thousands)	Cash Flow Derivative Hedges								
		Alum	inun	n Futures Co	ntrac	ets			
Years Ended December 31,		2023		2022		2021			
Amount of pre-tax gain (loss) recognized in other comprehensive income	\$	7,598	\$	(4,525)	\$	6,215			
Location of gain (loss) reclassified from accumulated other comprehensive income into net income effective portion)	g	Cost of goods sold	Ę	Cost of goods sold		Cost of goods sold			
Amount of pre-tax gain (loss) reclassified from accumulated other comprehensive income to net income effective portion)	\$	4,508	\$	1,022	\$	5,787			

(In thousands)				Cas	sh Flow Derivative Hedges				
			F	oreig	n Currency Forward Contra	ntracts			
Years Ended December 31,		202	3		2022	2021			
Amount of pre-tax gain (loss) recognized in other comprehensive income	\$	_ \$	4,196	\$	— \$ 3,269	\$ _ \$	5 (2,415)		
Location of gain (loss) reclassified from accumulated other comprehensive income into net income (effective portion)	Cos goods		Selling, general & admin		Cost of general & oods sold admin	Cost of goods sold	Selling, general & admin		
Amount of pre-tax gain (loss) reclassified from accumulated other comprehensive income to net income (effective portion)	\$	61 \$	3,011	\$	61 \$ 1,378	\$ 63 \$	6 (337)		

As of December 31, 2023, the Company expects \$0.8 million of unrealized after-tax net gains on aluminum and foreign currency derivative contracts reported in accumulated other comprehensive income (loss) to be reclassified to earnings within the next 12 months. For the years ended December 31, 2023, 2022 and 2021, net gains or losses realized, from previously unrealized net gains or losses on hedges that had been discontinued, were not material.

11. STOCK OPTION AND STOCK AWARD PLANS

As of December 31, 2023, the Company had one stock-based compensation plan that permits the grants of stock options, stock appreciation rights ("SARs"), stock, restricted stock, and stock unit awards. Awards available for grant totaled 342,709 shares at December 31, 2023. Stock options may be granted to purchase a specified number of shares of common stock at a price no lower than the fair market value on the date of grant and for a term not to exceed 10 years. Stock options granted by the Company in 2021 vest after 2 years and have a 7-year life or vest after 3 years and have a 5-year life. Stock options exercisable totaled 3,019,333 and 2,719,919 shares at December 31, 2023 and 2022, respectively.

A summary of stock options outstanding at December 31, 2023, 2022 and 2021, and changes during those years, is presented below:

			Price/Share			
	Number of Options			eighted verage		
Outstanding at January 1, 2021	2,827,438 \$	10.75	to	\$	22.49	\$ 13.55
Granted	388,822	16.37	to		16.37	16.37
Forfeited and expired	(22,611)	14.47	to		19.64	18.14
Exercised	(67,705)	10.75	to		17.29	13.51
Outstanding at December 31, 2021	3,125,944	10.75	to		22.49	13.82
Forfeited and expired	(17,203)	14.47	to		19.64	15.33
Outstanding at December 31, 2022	3,108,741	10.75	to		22.49	13.81
Forfeited and expired	(89,408)	13.78	to		19.64	19.60
Outstanding at December 31, 2023	3,019,333 \$	10.75	to	\$	22.49	\$ 13.64



No options were granted in 2023 nor 2022. The assumptions used in the Black-Scholes options-pricing model for valuing Tredegar stock options originally granted in 2021, and the related estimated fair values at the date of grant, were as follows:

	2021
Dividend yield	2.6 %
Weighted average volatility percentage	48.3 %
Weighted average risk-free interest rate	0.9 %
Holding period (years)	5
Weighted average exercise price at date of grant (also weighted average market price at date of grant)	\$ 16.37
Estimated weighted average fair value of options per share at date of grant	\$ 5.57
Total estimated fair value of stock options granted (in thousands)	\$ 2,165

The dividend yield is the actual dividend yield on Tredegar's common stock at the date of grant, which the Company believes is a reasonable estimate of the expected yield during the holding period. The expected volatility is based on the historical volatility of Tredegar's common stock using a sequential period of historical data equal to the expected holding period of the option. The Company has no reason to believe that future volatility for this period is likely to differ from the past. The assumed risk-free interest rate is based on observed interest rates for U.S. Treasury debt securities appropriate for the expected holding period.

The following table summarizes additional information about stock options outstanding and exercisable at December 31, 2023:

				Op	tions Outstanding a	t De	cember 31,	2023		Options Exercisable at December 31, 2023						
	Weighted Average															
Range of Exercise Prices		Shares	Remaining Exercise Contractual Life Price		Aggregate Intrinsic Value		Shares	Weighted Average Exercise Price		e Aggregate Intrinsic Value						
\$	10.75	to \$	16.37	2,939,509	1.9 years	\$	13.47	\$		2,939,509	\$	13.47	\$			
	17.29	to	25.94	79,824	0.2 years		19.90			79,824		19.90		_		
Tot	al			3,019,333	1.9 years	\$	13.64	\$	—	3,019,333	\$	13.64	\$	—		

The total intrinsic value of stock options exercised was \$0.2 million in 2021. There were no stock options exercised in 2023 and 2022. The grant-date fair value of stock option-based awards vested in 2023, 2022 and 2021 was \$2.2 million, \$5.4 million, and \$3.5 million, respectively. As of December 31, 2023, there was no unrecognized compensation cost related to stock option-based awards.

Restricted stock grants ordinarily vest three years from the date of grant based upon continued employment. The fair value of restricted stock awards is estimated as of the grant date using the closing stock price on that date. Stock unit awards vest upon the achievement of certain performance targets. The following table summarizes additional information about unvested restricted stock outstanding at December 31, 2023, 2022 and 2021:

		Unvested Restricted	Stock	Maximum Unvested Restricted Stock Units Issua Upon Satisfaction of Certain Performance Criter				
	Number of Shares	Weighted Avg. Grant Date Fair Value/Share	Grant Date Fair Value (In thousands)	Number of Shares	Weighted Avg. Grant Date Fair Value/Share	Grant Date Fair Value (In thousands)		
Outstanding at January 1, 2021	234,979	\$ 16.68	\$ 3,919	112,502	\$ 21.82	\$ 2,455		
Granted	200,073	15.63	3,127	14,669	15.24	224		
Vested	(87,636)	15.78	(1,383)	(73,930)	17.17	(1,269)		
Forfeited	(11,616)	16.38	(190)	(2,523)	17.63	(44)		
Outstanding at December 31, 2021	335,800	16.30	5,473	50,718	17.63	1,366		
Granted	301,969	11.88	3,587	—	—	—		
Vested	(144,317)	15.10	(2,179)	—	—	—		
Forfeited	(18,474)	14.94	(276)	(50,718)	17.63	1,366		
Outstanding at December 31, 2022	474,978	13.82	6,564	-	—	—		
Granted	454,623	7.67	3,487	—	—	—		
Vested	(167,077)	11.29	(1,886)	_	—	—		
Forfeited	(26,445)	11.60	(307)	_	—	—		
Outstanding at December 31, 2023	736,079	\$ 10.68	\$ 7,861		\$	\$		

As of December 31, 2023, the unrecognized compensation cost related to non-vested restricted stock awards was \$3.6 million. This cost is expected to be recognized over the remaining weighted average period of 1.9 years.

SARs granted by the Company in 2021 vest after 2 years and have a 7-year life. There were no SARs granted in 2023 or 2022. SARs may be settled in cash upon exercise and therefore are classified as liabilities and included in accrued expenses in the consolidated balance sheet. The fair value of these liability awards is remeasured at each reporting period until the date of settlement. Increases and decreases in stock-based compensation expense are recognized over the vesting period, or immediately, for vested awards.

A summary of SARs outstanding at December 31, 2023, 2022 and 2021, and changes during those years, is presented below:

		Exercise Price/Share						
	Number of SARs		Range			Weighted Average		
Outstanding at January 1, 2021	376,440 \$	5 10.75	to	\$	19.64 \$	11.64		
Granted	164,464	16.37	to		16.37	16.37		
Forfeited and expired	(10,043)	10.75	to		16.37	13.01		
Exercised	(9,260)	10.75	to		15.25	13.87		
Outstanding at December 31, 2021	521,601	10.75	to		16.37	13.55		
Forfeited and expired	(22,914)	10.75	to		16.37	14.83		
Outstanding at December 31, 2022	498,687	10.75	to		16.37	13.49		
Forfeited and expired	(53,969)	10.75	to		16.37	12.78		
Outstanding at December 31, 2023	444,718 \$	5 10.75	to	\$	16.37 \$	13.57		

The grant-date fair value of SARs awards vested in 2022 and 2021 was \$0.5 million and \$0.1 million, respectively. The grant-date fair value of SARs awards vested in 2023 was immaterial. As of December 31, 2023, there was no unrecognized compensation cost related to SARs.

12. INCOME TAXES

Income (loss) before income taxes and income tax expense (benefit) are as follows:

(In thousands)	2023 2022			2021	
Income (loss) before income taxes:					
Domestic	\$ (175,510)	\$	3,259	\$	22,774
Foreign	15,480		29,585		44,336
Total	\$ (160,030)	\$	32,844	\$	67,110
Current income tax expense (benefit):					
Federal	\$ 19	\$	2	\$	1,232
State			772		764
Foreign	1,954		3,071		13,521
Total	1,973		3,845		15,517
Deferred income tax expense (benefit):					
Federal	(57,220)		24		(7,862)
State	(280)		(537)		125
Foreign	1,402		1,057		1,504
Total	(56,098)		544		(6,233)
Total income tax expense (benefit)	\$ (54,125)	\$	4,389	\$	9,284

The significant differences between the U.S. federal statutory rate and the effective income tax rate are as follows:

	 2023		2022			2021		
(In thousands, except percentages)	 Amount	%		Amount	%	A	Amount	%
Income tax expense (benefit) at federal statutory rate	\$ (33,622)	21.0	\$	6,882	21.0	\$	14,116	21.0
Stranded taxes released with termination of pension	(21,912)	13.7			—		—	_
Changes in estimates related to prior year tax provision	(1,322)	0.8		(175)	(0.5)		(383)	(0.6)
Brazilian tax incentive	(876)	0.5		(3,873)	(11.8)		(7,019)	(10.4)
Research and development tax credit	(766)	0.5		(1,489)	(4.5)		(928)	(1.4)
Tax on Prodepe tax incentive	(488)	0.3		(1,024)	(3.1)		2,858	4.3
State taxes, net of federal income tax benefit	(437)	0.3		48	0.1		933	1.4
Foreign currency translation variation on intercompany loans	_						1,374	2.0
Dividend received deduction net of foreign withholding tax	_	_			—		(109)	(0.2)
Foreign derived intangible income deduction	_			(763)	(2.3)			_
Tax contingency accruals and tax settlements	1	_		88	0.3		202	0.3
Changes in federal valuation allowance	237	(0.1)					(5,415)	(8.1)
Non-deductible other	594	(0.4)		381	1.2		1,053	1.6
Foreign rate differences	1,746	(1.1)		2,924	8.9		8,269	12.3
U.S. tax on foreign branch income	2,720	(1.7)		1,390	4.1		(5,667)	(8.4)
Income tax expense (benefit) at effective income tax rate	\$ (54,125)	33.8	\$	4,389	13.4	\$	9,284	13.8

Provision (benefit) for income taxes for the year ended December 31, 2023 was \$(54.1) million compared to \$4.4 million for the year ended December 31, 2022. The effective tax rates for the years ended December 31, 2023 and 2022 were 33.8% and 13.4%, respectively. The change in effective tax rate is primarily attributed to tax benefits previously recorded in other comprehensive income (loss) that were released as a result of the pension plan termination, partially offset by a reduction in Brazilian tax incentives as a percentage of income. The stranded taxes released with the termination of the pension plan represent the effect of the change in federal and state tax rates on pension-related deferred tax items initially recorded in other comprehensive income. The related stranded taxes were released in full in 2023.

The effective tax rate in 2022 was impacted by a large discrete benefit recorded in the first quarter of 2022, resulting from the implementation of new U.S. tax regulations associated with foreign tax credits published by the U.S. Treasury and Internal Revenue Service ("IRS") on January 4, 2022. These regulations overhauled various components of the foreign tax credit regime including the determination of creditable foreign taxes and limit the amount of foreign taxes that are creditable against U.S. income taxes. As the result of these regulations, future Brazilian income tax under Brazil tax law in place at that time

would have been deductible, but not creditable, in the U.S. The accounting rules require a reduction of the U.S. deferred tax liability previously established related to anticipated future income from Brazil. The IRS released guidance in 2023 that provides temporary relief for tax years after 2021 from the regulations published by the U.S. Treasury and Internal Revenue Service on January 4, 2022. As a result of the IRS guidance released in 2023, the reduction in the first quarter of 2022 of the U.S. deferred tax liability previously established related to anticipated future income from Brazil was reversed in 2023.

The effective tax rate in 2021 was impacted by the strong earnings of Terphane Ltda, which are included in Tredegar's U.S. consolidated tax return and, the tax impact of the local statutory tax rates of Tredegar's foreign subsidiaries being higher than the current U.S. tax rate of 21%, the benefit of tax incentives in Brazil and the release of the valuation allowance for capital loss carryforwards.

Tredegar accrues U.S. federal income taxes on unremitted earnings of all foreign subsidiaries where required. However; Tredegar will only record U.S. federal income taxes on unremitted earnings of its foreign subsidiaries where Tredegar cannot take steps to eliminate any potential tax on future distributions from its foreign subsidiaries. Because of the accumulation of significant losses related to foreign currency translations at Terphane Ltda., there were no deferred income tax liabilities associated with the U.S. federal income taxes and foreign withholding taxes on Terphane Ltda.'s undistributed earnings as of December 31, 2023 and 2022.

The Brazilian federal statutory income tax rate is a composite of 34.0% (25.0% of income tax and 9.0% of social contribution on income). Terphane's manufacturing facility in Brazil is the beneficiary of certain income tax incentives that allow for a reduction in the statutory Brazilian federal income tax rate levied on the operating profit of its products. These incentives produce a current tax rate of 15.25% for Terphane (6.25% of income tax and 9.0% social contribution on income). The incentives were originally granted for a 10-year period commencing January 1, 2015 and expiring at the end of 2024. Terphane Brazil has been granted an additional three years of tax incentives through the end of 2027. The benefit from the tax incentives was \$0.9 million, \$3.9 million and \$7.0 million in 2023, 2022 and 2021, respectively.

Deferred income tax assets and deferred income tax liabilities at December 31, 2023 and 2022, are as follows:

(In thousands)	2023	2022
Deferred income tax assets:		
Pension and other postretirement obligations	\$ — \$	7,535
Employee benefits	5,821	7,558
Basis difference in capital assets	2,131	2,098
Inventory	2,643	3,952
Asset write-offs, divestitures and environmental accruals	1,025	1,075
U.S. federal and state NOL and credit carryforwards	33,247	24,914
Capitalized R&D expenditures	6,543	4,874
Other	2,364	1,220
Lease liabilities	2,711	3,328
Interest expense limitation	2,592	—
Foreign currency translation gain adjustment	591	1,224
Deferred income tax assets before valuation allowance	59,668	57,778
Less: Valuation allowance	15,078	13,807
Total deferred income tax assets	44,590	43,971
Deferred income tax liabilities:		
Goodwill and identifiable intangibles	\$ 3,392 \$	10,533
Property, plant and equipment	10,330	14,950
Foregone tax credits on foreign branch income	1,880	719
Right-of-use leased assets	2,409	3,147
Other	1,545	722
Total deferred income tax liabilities	19,556	30,071
Net deferred income tax assets (liabilities)	\$ 25,034 \$	13,900
Amounts recognized in the consolidated balance sheets:		
Deferred income tax assets (noncurrent)	\$ 25,034 \$	13,900
Deferred income tax liabilities (noncurrent)		
Net deferred income tax assets (liabilities)	\$ 25,034 \$	13,900



Except as noted below, the Company believes that it is more likely than not that future taxable income will exceed future tax-deductible amounts thereby resulting in the realization of deferred income tax assets the Company had U.S. federal and state tax credits of \$16.7 million, net operating loss carryforwards of \$16.5 million and a deferred interest limitation of \$2.6 million at December 31, 2023. The Company had U.S. federal and state tax credits of \$15.3 million and net operating loss carryforwards of \$9.6 million at December 31, 2022. The U.S. federal net operating loss and deferred interest limitation can be carried forward indefinitely. The U.S. federal foreign tax credits will expire between 2027-2033 and the U.S. federal research and development tax credits will expire by 2044. The U.S. state carryforwards expire at different points over the next 20 years.

Valuation allowances of \$12.9 million, \$10.3 million and \$9.4 million at December 31, 2023, 2022 and 2021, respectively, are recorded against the tax benefit on U.S. federal and state tax credits and net operating loss carryforwards generated by domestic subsidiaries that may not be recoverable in the carryforward period. The valuation allowance for unrealized capital losses from investments and other related items was \$0.7 million at December 31, 2022 and 2021. The amount of the deferred income tax asset considered realizable, however, could be adjusted in the near term if estimates of the fair value of certain investments during the carryforward period change. As circumstances and events warrant, allowances will be reversed when it is more likely than not that future taxable income will exceed deductible amounts, thereby resulting in the realization of deferred income tax assets. Valuation allowances of \$2.2 million, \$2.8 million and \$2.5 million at December 31, 2023, 2022 and 2021, respectively, were recorded against certain deferred state tax assets.

A reconciliation of the Company's unrecognized uncertain tax positions since January 1, 2021, is shown below:

	Years Ended December 31,				
(In thousands)	2023	2022	2021		
Balance at beginning of period	\$ 628 \$	648 \$	628		
Increase (decrease) due to tax positions taken in:					
Current period	25	2	—		
Prior period	23	44	40		
Reductions due to lapse of statute of limitations	(17)	(66)	(20)		
Balance at end of period	\$ 659 \$	628 \$	648		

Additional information related to unrecognized uncertain tax positions since January 1, 2021 is summarized below:

		Ye	ars Ended De	Ended December 31,		
(In thousands)	2023		2022			2021
Gross unrecognized tax benefits on uncertain tax positions (reflected in current income tax, other noncurrent liability accounts, or deferred tax assets in the balance sheet) \$		659	\$	628	\$	648
Deferred income tax assets related to unrecognized tax benefits on uncertain tax positions (reflected in deferred income tax accounts in the balance sheet)		98		143		48
Net unrecognized tax benefits on uncertain tax positions, which would impact the effective tax rate if recognized		757		771		696
Interest and penalties accrued on deductions taken relating to uncertain tax positions (approximately \$20, \$16 and \$26 reflected in income tax expense in the income statement in 2023, 2022 and 2021, respectively, with the balance shown in current income tax and other noncurrent liability accounts in the balance sheet)		169		149		133
Related deferred income tax assets recognized on interest and penalties		(39)		(34)		(31)
Interest and penalties accrued on uncertain tax positions net of related deferred income tax benefits, which would impact the effective tax rate if recognized		130		115		102
Total net unrecognized tax benefits on uncertain tax positions reflected in the balance sheet, which would impact the effective tax rate if recognized \$		887	\$	886	\$	798

Tredegar, or one of its subsidiaries, files income tax returns in the U.S. federal jurisdiction, various states and jurisdictions outside the U.S. With few exceptions, Tredegar is no longer subject to U.S. federal, state or non-U.S. income tax examinations by tax authorities for years before 2020. The Company anticipates that it is reasonably possible that Federal and state income tax audits or statutes may settle or close within the next 12 months and are not expected to result in a material change in unrecognized tax positions, including any payments that may be made.

13. BUSINESS SEGMENTS

The Company's business segments are Aluminum Extrusions, PE Films and Flexible Packaging Films. Aluminum Extrusions, also referred to as Bonnell Aluminum, produces high-quality, soft and medium strength alloyed aluminum extrusions, custom fabricated and finished, for the building and construction, automotive and transportation, consumer durables goods, machinery and equipment, electrical and renewable energy, and distribution markets. PE Films produces surface protection films, polyethylene overwrap films and films for other markets. Flexible Packaging Films produces polyester based films for use in packaging applications that have specialized properties, such as heat resistance, strength, barrier protection and the ability to accept high-quality print graphics.

The Company's reportable segments are based on its method of internal reporting, which is generally segregated by differences in products. Accounting standards for presentation of segments require an approach based on the way the Company organizes the segments for making operating decisions and how the chief operating decision maker ("CODM") assesses performance. EBITDA from ongoing operations is the key profitability measure used by the CODM (Tredegar's President and Chief Executive Officer) for purposes of assessing financial performance. The Company uses sales less freight ("net sales") as its measure of revenues from external customers at the segment level. This measure is separately included in the financial information regularly provided to the CODM. Earnings before interest and taxes ("EBIT") from ongoing operations is a non-GAAP financial measure included in the reconciliation of segment financial information to consolidated results for the Company below.

Information by business segment and geographic area for the last three years is provided in the segment tables below. There were no accounting transactions between segments and no allocations to segments.

Net Sales			
(In thousands)	2023	2022	2021
Aluminum Extrusions	\$ 474,803 \$	637,872 \$	539,325
PE Films	76,763	97,571	118,920
Flexible Packaging Films	126,326	168,139	139,978
Total net sales	677,892	903,582	798,223
Add back freight	26,933	34,982	28,232
Sales as shown in consolidated statements of income (loss)	\$ 704,825 \$	938,564 \$	826,455

Refer to Notes to Financial Tables that follow these tables.

EBITDA from Ongoing Operations								
(In thousands)		2023	2022	2021				
Aluminum Extrusions:								
Ongoing operations:								
EBITDA	\$	37,976 \$	66,800 \$	55,948				
Depreciation & amortization		(17,927)	(17,414)	(16,272)				
EBIT		20,049	49,386	39,676				
Plant shutdowns, asset impairments, restructurings and other (a)		(3,557)	(310)	3,237				
PE Films:								
Ongoing operations:								
EBITDA		11,217	11,949	27,694				
Depreciation & amortization		(6,522)	(6,280)	(6,263)				
EBIT		4,695	5,669	21,431				
Plant shutdowns, asset impairments, restructurings and other (a)		(4,972)	(646)	(371)				
Goodwill impairment		(34,891)	—	—				
Flexible Packaging Films:								
Ongoing operations:								
EBITDA		4,383	27,452	31,684				
Depreciation & amortization		(2,865)	(2,444)	(1,988)				
EBIT		1,518	25,008	29,696				
Plant shutdowns, asset impairments, restructurings and other (a)		(113)	(91)	8,439				
Total		(17,271)	79,016	102,108				
Interest income		522	57	73				
Interest expense		11,607	4,990	3,386				
Gain on investment in kaléo (a)		262	1,406	12,780				
Stock option-based compensation expense		231	1,424	2,495				
Pension settlement loss		92,291		—				
Corporate expenses, net (a)		39,414	41,221	41,970				
Income (loss) before income taxes		(160,030)	32,844	67,110				
Income tax expense (benefit) (a)		(54,125)	4,389	9,284				
Net income (loss)	\$	(105,905) \$	28,455 \$	57,826				

Refer to Notes to Financial Tables that follow these tables.

Identifiable Assets								
(In thousands)		2023		2022				
Aluminum Extrusions	\$	255,756	\$	293,308				
PE Films		56,536		102,431				
Flexible Packaging Films		84,062		103,448				
Subtotal		396,354		499,187				
General corporate		36,652		23,674				
Cash, cash equivalents and restricted cash (b)		13,455		19,232				
Total	\$	446,461	\$	542,093				

		Depreciation and Amortization				Capital Expenditures					
(In thousands)	2	2023		2022		2021	2023		2022		2021
Aluminum Extrusions	\$	17,927	\$	17,414	\$	15,326	\$ 20,339	\$	23,664	\$	18,914
PE Films		6,522		6,280		6,263	1,772		3,289		2,997
Flexible Packaging Films		2,865		2,444		1,988	4,323		8,151		5,603
Subtotal		27,314		26,138		23,577	26,434		35,104		27,514
General corporate (d)		369		264		207	12		1,771		(153)
Total	\$	27,683	\$	26,402	\$	23,784	\$ 26,446	\$	36,875	\$	27,361

Net	Sales by Geographic Area (c)			
(In thousands)	2023		2022	2021
United States	\$ 53	7,818 \$	717,049	\$ 614,987
Exports from the United States to:				
Asia	2	6,239	41,995	59,242
Canada	1	5,597	15,264	17,776
Europe		1,905	3,885	4,489
Latin America		6,704	6,867	4,937
Operations outside the United States:				
Brazil	8	9,077	117,896	96,792
Asia		552	626	—
Total	\$ 67	7,892 \$	903,582	\$ 798,223

	Identifiable Assets by Geographic Area (c)				Property, Plant & Equipment, Net by Geographic Area (c)			
(In thousands)	2023		2022		2023		2022	
United States	\$ 320,604	\$	413,512	\$	143,729	\$	146,437	
Operations outside the United States:								
Brazil	65,495		72,725		28,121		25,385	
China	10,255		12,950		9,361		11,903	
General corporate	36,652		23,674		2,244		2,686	
Cash, cash equivalents and restricted cash (b)	13,455		19,232		n/a		n/a	
Total	\$ 446,461	\$	542,093	\$	183,455	\$	186,411	

Refer to Notes to Financial Tables that follow these tables.

The Company's facilities in Pottsville, PA ("PV") and Guangzhou, China ("GZ") have a tolling arrangement whereby certain surface protection films are manufactured in GZ for a fee with raw materials supplied from PV that are then shipped by GZ directly to customers principally in the Asian market but paid by customers directly to PV. Amounts associated with this intercompany tolling arrangement are reported in the table above as export sales from the U.S. to Asia, and include net sales of \$15.9 million in 2023, \$20.1 million in 2022 and \$32.7 million in 2021.

Net Sales by I	Product Group		
(In thousands)	2023	2022	2021
Aluminum Extrusions:			
Nonresidential building & construction	\$ 264,780	\$ 338,981	\$ 269,252
Consumer durables	38,897	62,541	53,578
Automotive	48,046	51,286	43,256
Machinery & equipment	43,759	63,326	42,721
Distribution	14,331	29,732	45,639
Residential building & construction	38,388	64,268	52,236
Electrical	26,602	27,738	32,643
Subtotal	474,803	637,872	539,325
PE Films:			
Surface protection films	47,463	68,140	88,436
Packaging	29,300	29,431	30,484
Subtotal	76,763	97,571	118,920
Flexible Packaging Films	126,326	168,139	139,978
Total	\$ 677,892	\$ 903,582	\$ 798,223

(a) See Notes 1, 5, 9 and 12 for more information on losses associated with plant shutdowns, asset impairments and restructurings, unusual items, gains or losses from sale of assets, gains or losses on an investment accounted for under the fair value method and other items.

(b) Cash, cash equivalents and restricted cash includes funds held in locations outside the U.S. of \$9.8 million and \$10.3 million at December 31, 2023 and 2022, respectively.

(c) Export sales relate mostly to PE Films. Operations in Brazil relate to Flexible Packaging Films.

(d) Corporate depreciation and amortization are included in corporate expenses, net, on the EBITDA from ongoing operations table above.

14. SAVINGS PLAN

Tredegar has a savings plan that allows eligible employees to voluntarily contribute a percentage of their compensation, up to IRS limitations. Charges recognized for the savings plan were \$4.0 million in 2023, \$3.9 million in 2022 and \$3.3 million in 2021. The provisions of the savings plan provided the following benefits for salaried and certain hourly employees:

- The Company makes matching contributions to the savings plan of \$1 for every \$1 an employee contributes per pay period up to a maximum of 5% of eligible compensation.
- The savings plan includes immediate vesting of matching contributions and automatic enrollment at 3% of eligible compensation unless the employee opts out or elects a different percentage.

The Company also has a non-qualified plan that restores matching benefits for employees suspended from the savings plan due to certain limitations imposed by income tax regulations ("restoration plan"). The Company's liability under the restoration plan was \$0.4 million at December 31, 2023 (consisting of 79,124 phantom shares of common stock) and \$0.7 million at December 31, 2022 (consisting of 70,266 phantom shares of common stock) and valued at the closing market price on those dates. Charges recognized for the restoration plan were immaterial for the years 2023, 2022 and 2021.

The Tredegar Corporation Benefits Plan Trust (the "Trust") purchased 7,200 shares of the Company's common stock in 1998 for \$0.2 million and 46,671 shares of its common stock in 1997 for \$1.0 million. There have been no shares purchased since 1998 except for re-invested dividends. The cost of the shares held by the Trust is shown as a reduction to shareholders' equity in the consolidated balance sheets.

15. SUPPLY CHAIN FINANCING

The Company has supply chain finance service agreements with third-party financial institutions to provide platforms that facilitate the ability of participating suppliers to finance payment obligations from the Company with the third-party financial institution. The Company's obligations to its suppliers, including amounts due and scheduled payment dates, are not affected by suppliers' decisions to finance amounts under the supply chain finance agreements. As of December 31, 2023 and 2022, \$15.8 million and \$25.9 million, respectively, of the Company's accounts payable were financed by participating suppliers through third-party financial institutions.

A reconciliation of the beginning and ending balances of the supply chain financing for the year ended December 31, 2023 is as follows:

(In thousands)	2023
Balance, beginning of year	\$ 25,927
New obligations entered	79,630
Less payments made	(90,365)
Foreign exchange	588
Balance, end of year	\$ 15,780

16. CONTINGENCIES

Tredegar is involved in various stages of investigation and remediation relating to environmental matters at certain current and former plant locations. Where the Company has determined the nature and scope of any required environmental remediation activity, estimates of cleanup costs have been obtained and accrued. As efforts to maintain compliance with applicable environmental laws and regulations, additional contingencies may be identified continue. If additional contingencies are identified in the future, the Company's practice is to determine at that time the nature and scope of those contingencies, obtain and accrue estimates of the cost of remediation, and perform remediation. While the Company believes it is currently adequately accrued for known environmental issues, it is possible that unexpected future costs for known or unknown environmental issues could have a material adverse effect on its financial condition, results of operations and cash flows at that time.

The Company is involved in various other legal actions arising in the normal course of business. After taking into consideration the relevant information, the Company believes that it has sufficiently accrued for probable losses and that the actions will not have a material adverse effect on its financial position.

From time to time, the Company enters into transactions with third parties in connection with the sale of assets or businesses in which it agrees to indemnify the buyers or third parties involved in the transaction, or in which the sellers or third parties involved in the transaction agree to indemnify Tredegar, for certain liabilities or risks related to the assets or business. Also, in the ordinary course of its business, the Company may enter into agreements with third parties for the sale of goods or services that may contain indemnification provisions. In the event that an indemnification claim is asserted, liability for indemnification would be subject to an assessment of the underlying facts and circumstances under the terms of the applicable agreement. For these reasons, Tredegar is unable to estimate the maximum amount of the potential future liability under the indemnity provisions of these agreements. The Company does, however, accrue for losses for any known contingent liability, including those that may arise from indemnification provisions, when future payment is probable and the amount is reasonably estimable. The Company discloses contingent liabilities if the probability of loss is reasonably possible and considered to be material.

Item 16. FORM 10-K SUMMARY

Not Applicable.

EXHIBIT INDEX

- 2.1 Purchase and Sale Agreement, dated as of September 1, 2023, by and among Packfilm US LLC, Film Trading Importacao e Representacao Ltda., Terphane LLC, Terphane Limitada, Tredegar Film Products (Latin America), Inc., Terphane Acquisition Corporation II, TAC Holdings, LLC, Tredegar Investments LLC, Tredegar Corporation and Oben Holding Group S.A.C. (filed as Exhibit 2.1 of Tredegar's Current Report on Form 8-K (File No. 1-10258), filed on September 5, 2023, and incorporated herein by reference).
- 3.1 <u>Amended and Restated Articles of Incorporation of Tredegar (filed as Exhibit 3.1 to Tredegar's Annual Report on Form 10-K (File No. 1-10258) for the year ended December 31, 2004, and incorporated herein by reference)</u>
- 3.1.1 Articles of Amendment to Amended and Restated Articles of Incorporation of Tredegar (filed as Exhibit 3.3 to Tredegar's Annual Report on Form 10-K (File No. 1-10258) for the year ended December 31, 2004, and incorporated herein by reference)
- 3.1.2 Articles of Amendment to Amended and Restated Articles of Incorporation of Tredegar, as of May 24, 2013 (filed as Exhibit 3.1 to Tredegar's Current Report on Form 8-K (File No. 1-10258), filed on May 29, 2013 and incorporated herein by reference)
- 3.1.3 Articles of Amendment to Amended and Restated Articles of Incorporation of Tredegar, as of May 4, 2016 (filed as Exhibit 3.1 to Tredegar's Current Report on Form 8-K (File No. 1-10258), filed on May 6, 2016, and incorporated herein by reference)
- 3.2 <u>Amended and Restated Bylaws of Tredegar (filed as Exhibit 3.1 to Tredegar's Current Report on Form 8-K (File No. 1-10258), filed on August 7, 2023, and incorporated herein by reference)</u>
- 3.3 <u>Amended and Restated Bylaws of Tredegar Corporation, as of August 4, 2023 (filed as Exhibit 3.1 of Tredegar's Current Report on Form 8-K (File No. 1-10258), filed on August 7, 2023, and incorporated herein by reference).</u>
- 4.1 Description of Registered Securities (filed as Exhibit 4.1 to Tredegar's Annual Report on Form 10-K (File No 1-10258) for the year ended December 31, 2019, and incorporated herein by reference)
- 10.1 Second Amended and Restated Credit Agreement, dated as of June 29, 2022, among Tredegar, as borrower, the lenders named therein, JPMorgan Chase Bank N.A., as administrative agent, Citizens Bank N.A and PNC Bank, National Association, as co-syndication agents, and Bank of America, N.A., U.S. Bank National Association and Wells Fargo Bank, National Association, as co-documentation agents, and the other lenders party thereto (filed as Exhibit 4.1 to Tredegar's Current Report on Form 8-K (File No. 1-10258), filed on June 30, 2022, and incorporated herein by reference)
- 10.1.1 Second Amended and Restated Guaranty, dated as of June 29, 2022, by and among the subsidiaries of Tredegar listed on the signature pages thereto in favor of JPMorgan Chase Bank, N.A., as administrative agent, for the ratable benefit of the Holders of Guaranteed Obligations (as defined therein) (filed as Exhibit 4.2 to Tredegar's Current Report on Form 8-K (File No. 1-10258), filed on June 30, 2022, and incorporated herein by reference)
- 10.1.2 <u>Second Amended and Restated Pledge Agreement, dated as of June 29, 2022, by and among Tredegar and the subsidiaries of Tredegar listed</u> on the signature pages thereto and JPMorgan Chase Bank, N.A., as administrative agent, for the ratable benefit of the Secured Parties (as defined therein) (filed as Exhibit 4.3 to Tredegar's Current Report on Form 8-K (File No. 1-10258), filed on June 30, 2022, and incorporated herein by reference)
- 10.1.3 Amendment No. 1 to Second Amended and Restated Credit Agreement, dated as of November 29, 2022, among Tredegar Corporation, as borrower, the lenders named therein, JPMorgan Chase Bank, N.A., as administrative agent, Citizens Bank, N.A. and PNC Bank, National Association, as co-syndication agents, and Bank of America, N.A., U.S. Bank National Association and Wells Fargo Bank, National Association, as co-documentation agents, and the other lenders party thereto (filed as Exhibit 10.1 of Tredegar's Second Quarter 2023 Form 10-Q (File No. 1-10258), filed on August 9, 2023, and incorporated herein by reference).
- 10.1.4 Amendment No. 2 to Second Amended and Restated Credit Agreement, dated as of August 3, 2023, among Tredegar Corporation, as borrower, the lenders named therein, JPMorgan Chase Bank, N.A., as administrative agent, Citizens Bank, N.A. and PNC Bank, National Association, as co-syndication agents, and Bank of America, N.A., U.S. Bank National Association and Wells Fargo Bank, National Association, as codocumentation agents, and the other lenders party thereto (filed as Exhibit 10.2 of Tredegar's Second Quarter 2023 Form 10-Q (File No. 1-10258), filed on August 9, 2023, and incorporated herein by reference).
- 10.1.5 Amendment No. 3, dated December 27, 2023, to the Second Amended and Restated Credit Agreement, dated June 29, 2022, by and among Tredegar Corporation, as borrower, certain of Tredegar Corporation's material domestic subsidiaries, as guarantors, the lenders named therein, JPMorgan Chase Bank, N.A., as administrative agent, Citizens Bank, N.A. and PNC Bank, National Association, as co-syndication agents, and Bank of America, N.A., U.S. Bank National Association and Wells Fargo Bank, National Association, as co-documentation agents (filed as Exhibit 4.1 to Tredegar's Current Report on Form 8-K (File No. 1-10258), filed on December 28, 2023, and incorporated herein by reference).
- 10.1.6 Third Amended and Restated Pledge and Security Agreement, dated as of December 27, 2023, by and among Tredegar Corporation and the subsidiaries of Tredegar Corporation listed on the signature pages thereto and JPMorgan Chase Bank, N.A., as administrative agent, for the ratable benefit of the Secured Parties (as defined therein) (filed as Exhibit 4.1 to Tredegar's Current Report on Form 8-K (File No. 1-10258), filed on December 28, 2023, and incorporated herein by reference).

- 10.2 <u>Reorganization and Distribution Agreement, dated as of June 1, 1989, between Tredegar and Ethyl Corporation (filed as Exhibit 10.1 to Tredegar's Annual Report on Form 10-K (File No. 1-10258) for the year ended December 31, 2004, and incorporated herein by reference)</u>
- *10.3 Employee Benefits Agreement, dated as of June 1, 1989, between Tredegar and Ethyl Corporation (filed as Exhibit 10.2 to Tredegar's Annual Report on Form 10-K (File No. 1-10258) for the year ended December 31, 2004, and incorporated herein by reference)
- 10.4 Tax Sharing Agreement, dated as of June 1, 1989, between Tredegar and Ethyl Corporation (filed as Exhibit 10.3 to Tredegar's Annual Report on Form 10-K (File No. 1-10258) for the year ended December 31, 2004, and incorporated herein by reference)
- 10.5 Indemnification Agreement, dated as of June 1, 1989, between Tredegar and Ethyl Corporation (filed as Exhibit 10.4 to Tredegar's Annual Report on Form 10-K (File No. 1-10258) for the year ended December 31, 2004, and incorporated herein by reference)
- *10.6 <u>Tredegar Industries, Inc. Retirement Benefit Restoration Plan (filed as Exhibit 10.7 to Tredegar's Annual Report on Form 10-K (File No. 1-10258) for the year ended December 31, 2004, and incorporated herein by reference)</u>
- *10.6.1 <u>Amendment to the Tredegar Industries, Inc. Retirement Benefit Restoration Plan (filed as Exhibit 10.7.1 to Tredegar's Annual Report on Form 10-K (File No. 1-10258) for the year ended December 31, 2004, and incorporated herein by reference)</u>
- *10.7 Tredegar Industries, Inc. Savings Plan Benefit Restoration Plan (filed as Exhibit 10.6 to Tredegar's Annual Report on Form 10-K (File No. 1-10258) for the year ended December 31, 2013, and incorporated herein by reference)
- *10.7.1 Resolutions of the Executive Committee of the Board of Directors of Tredegar adopted on December 28, 2004 (effective as of December 31, 2004) amending the Tredegar Corporation Retirement Savings Plan Benefit Restoration Plan (filed as Exhibit 10.9.1 to Tredegar's Current Report on Form 8-K (File No. 1-10258), filed on December 30, 2004, and incorporated herein by reference)
- *10.8 Tredegar 2004 Equity Incentive Plan as Amended and Restated Effective March 27, 2009 (filed as Annex 1 to Tredegar's Definitive Proxy Statement on Schedule 14A (File No. 1-10258) filed on April 14, 2009 and incorporated herein by reference)
- *10.9 Form of Notice of Nonstatutory Stock Option Grant and Nonstatutory Stock Option Terms and Conditions (filed as Exhibit 10.3 to Tredegar's Current Report on Form 8-K (File No. 1-10258), filed on February 27, 2013, and incorporated herein by reference)
- *10.10 Form of Notice of Stock Unit Award and Stock Unit Award Terms and Conditions (filed as Exhibit 10.1 to Tredegar's Current Report on Form 8-K (File No. 1-10258), filed on March 1, 2016, and incorporated herein by reference)
- *10.11 Form of Notice of Stock Award and Stock Award Terms and Conditions (filed as Exhibit 10.2 to Tredegar's Current Report on Form 8-K (File No. 1-10258), filed on March 1, 2016, and incorporated herein by reference)
- *10.12 Form of Notice of Stock Award and Stock Award Terms and Conditions (filed as Exhibit 10.18 to Tredegar's Quarterly Report on Form 10-Q (File No. 1-10258) for the quarterly period ended March 31, 2020, and incorporated herein by reference)
- *10.13 Form of Notice of Stock Appreciation Right Grant and Stock Appreciation Right Terms and Conditions (filed as Exhibit 10.19 to Tredegar's Quarterly Report on Form 10-Q (File No. 1-10258) for the quarterly period ended March 31, 2020, and incorporated herein by reference)
- *10.14 Form of Notice of Nonstatutory Stock Option Grant and Nonstatutory Stock Option Terms and Conditions (filed as Exhibit 10.20 to Tredegar's Quarterly Report on Form 10-Q (File No. 1-10258) for the quarterly period ended March 31, 2020, and incorporated herein by reference)
- *10.15 Tredegar 2018 Equity Incentive Plan, as amended and restated (filed as Annex A to Tredegar's Definitive Proxy Statement on Schedule 14A (File No. 1-10258) filed on March 25, 2021, and incorporated herein by reference)
- *10.16 Form of Notice of Nonstatutory Stock Option Grant and Nonstatutory Stock Option Terms and Conditions (filed as Exhibit 10.1 to Tredegar's Current Report on Form 8-K (File No. 1-10258), filed on May 7, 2018, and incorporated herein by reference)
- *10.17 Form of Notice of Nonstatutory Stock Option Grant and Nonstatutory Stock Option Terms and Conditions (filed as Exhibit 10.3 to Tredegar Corporation's Registration Statement on Form S-8 (Registration No. 333-230386), filed on March 19, 2019, and incorporated herein by reference)
- *10.18 Form of Executive Change-in-Control Severance Agreement (filed as Exhibit 10.1 of Tredegar's Current Report on Form 8-K (File No. 1-10258), filed on October 4, 2023, and incorporated herein by reference).
- 10.19 Standard Buyout Commitment Agreement, dated October 31, 2023, by and between Tredegar Corporation and Massachusetts Mutual Life Insurance Company (filed as Exhibit 10.1 of Tredegar's Current Report on Form 8-K (File No. 1-10258), filed on November 6, 2023, and incorporated herein by reference).
- +21 <u>Subsidiaries of Tredegar</u>
- +23 Consent of KPMG LLP, Independent Registered Public Accounting Firm
- +31.1 Certification of President and Chief Executive Officer (Principal Executive Officer) of Tredegar, pursuant to Rules 13a-14(a) and 15d-14(a) promulgated under the Securities Exchange Act of 1934, as adopted pursuant to Section 302 of the Sarbanes-Oxley Act of 2002

- +31.2 <u>Certification of Vice President and Chief Financial Officer (Principal Financial Officer) of Tredegar, pursuant to Rules 13a-14(a) and 15d-14(a) promulgated under the Securities Exchange Act of 1934, as adopted pursuant to Section 302 of the Sarbanes-Oxley Act of 2002</u>
- +32.1 Certification of President and Chief Executive Officer (Principal Executive Officer) of Tredegar, pursuant to 18 U.S.C. Section 1350, as adopted pursuant to Section 906 of the Sarbanes-Oxley Act of 2002
- +32.2 Certification of Vice President and Chief Financial Officer (Principal Financial Officer) of Tredegar, pursuant to 18 U.S.C. Section 1350, as adopted pursuant to Section 906 of the Sarbanes-Oxley Act of 2002
- +97 Executive Incentive-based Compensation Recoupment Policy
- +101 XBRL Instance Document and Related Items
- +104 Cover Page Interactive Data File (formatted in iXBRL and contained in Exhibit 101)

* Denotes compensatory plans or arrangements or management contracts.

+ Filed herewith

SIGNATURES

Pursuant to the requirements of Section 13 or 15(d) of the Securities Exchange Act of 1934, the registrant has duly caused this report to be signed on its behalf by the undersigned, thereunto duly authorized.

TREDEGAR CORPORATION (Registrant)

Dated: March 15, 2024

By /s/ John M. Steitz

John M. Steitz President and Chief Executive Officer

Pursuant to the requirements of the Securities Exchange Act of 1934, this report has been signed below by the following persons on behalf of the registrant and in the capacities indicated on March 15, 2024.

Director
nancial Officer

Tredegar Corporation

Entity

Tredegar Corporation Bon L Aluminum LLC Bon L Campo Limited Partnership Bon L Holdings LLC Bonnell Aluminum (Clearfield), Inc. Bonnell Aluminum (Corporate), Inc. Bonnell Aluminum (Elkhart), Inc. Bonnell Aluminum, Inc. Bonnell Aluminum (Niles), LLC El Campo GP, LLC Guangzhou Tredegar Film Products Company Limited Idlewood Properties, Inc. TAC Holdings LLC Terphane Acquisition Corp. II Terphane Holdings LLC Terphane LLC Terphane Limitada Tredegar Far East Corporation Tredegar Film Products (Europe), Inc. Tredegar Film Products (Korea), Inc. Tredegar Film Products (Latin America), Inc. Tredegar Films Development, Inc. Tredegar Investments, LLC Tredegar Investments II, LLC Tredegar Performance Films Inc. Tredegar Surface Protection, LLC

State of Incorporation Virginia Virginia Texas Virginia Delaware Virginia Virginia Virginia Virginia Virginia China Virginia Virginia Cayman Islands Delaware Delaware Brazil Virginia Virginia Republic of Korea Virginia Virginia Virginia Virginia Virginia Virginia

Consent of Independent Registered Public Accounting Firm

We consent to the incorporation by reference in the registration statements (No. 333-120132, No. 333-115423, No. 333-66562, No. 033-64647, No. 333-257153, and No. 333-230386) on Form S-8 of our reports dated March 15, 2024, with respect to the consolidated financial statements of Tredegar Corporation and the effectiveness of internal control over financial reporting.

/s/ KPMG LLP

Richmond, Virginia March 15, 2024

Section 302 Certification

I, John M. Steitz, certify that:

- (1) I have reviewed this Annual Report on Form 10-K for the year ended December 31, 2023, of Tredegar Corporation;
- (2) Based on my knowledge, this report does not contain any untrue statement of a material fact or omit to state a material fact necessary to make the statements made, in light of the circumstances under which such statements were made, not misleading with respect to the period covered by this report;
- (3) Based on my knowledge, the financial statements, and other financial information included in this report, fairly present in all material respects the financial condition, results of operations and cash flows of the registrant as of, and for, the periods presented in this report;
- (4) The registrant's other certifying officer and I are responsible for establishing and maintaining disclosure controls and procedures (as defined in Exchange Act Rules 13a-15(e) and 15d-15(e)) and internal control over financial reporting (as defined in Exchange Act Rules 13a-15(f) and 15d-15(f)) for the registrant and have:
 - (a) Designed such disclosure controls and procedures, or caused such disclosure controls and procedures to be designed under our supervision, to ensure that material information relating to the registrant, including its consolidated subsidiaries, is made known to us by others within those entities, particularly during the period in which this report is being prepared;
 - (b) Designed such internal control over financial reporting, or caused such internal control over financial reporting to be designed under our supervision, to provide reasonable assurance regarding the reliability of financial reporting and the preparation of financial statements for external purposes in accordance with generally accepted accounting principles;
 - (c) Evaluated the effectiveness of the registrant's disclosure controls and procedures and presented in this report our conclusions about the effectiveness of the disclosure controls and procedures as of the end of the period covered by this report based on such evaluation; and
 - (d) Disclosed in this report any change in the registrant's internal control over financial reporting that occurred during the registrant's most recent fiscal quarter (the registrant's fourth fiscal quarter in the case of an annual report) that has materially affected, or is reasonably likely to materially affect, the registrant's internal control over financial reporting;
- (5) The registrant's other certifying officer and I have disclosed, based on our most recent evaluation of internal control over financial reporting, to the registrant's auditors and the audit committee of the registrant's board of directors (or persons performing the equivalent functions):
 - (a) All significant deficiencies and material weaknesses in the design or operation of internal control over financial reporting which are reasonably likely to adversely affect the registrant's ability to record, process, summarize and report financial information; and
 - (b) Any fraud, whether or not material, that involves management or other employees who have a significant role in the registrant's internal control over financial reporting.

Date: March 15, 2024

/s/ John M. Steitz John M. Steitz President and Chief Executive Officer (Principal Executive Officer)

Section 302 Certification

I, D. Andrew Edwards, certify that:

- (1) I have reviewed this Annual Report on Form 10-K for the year ended December 31, 2023, of Tredegar Corporation;
- (2) Based on my knowledge, this report does not contain any untrue statement of a material fact or omit to state a material fact necessary to make the statements made, in light of the circumstances under which such statements were made, not misleading with respect to the period covered by this report;
- (3) Based on my knowledge, the financial statements, and other financial information included in this report, fairly present in all material respects the financial condition, results of operations and cash flows of the registrant as of, and for, the periods presented in this report;
- (4) The registrant's other certifying officer and I are responsible for establishing and maintaining disclosure controls and procedures (as defined in Exchange Act Rules 13a-15(e) and 15d-15(e)) and internal control over financial reporting (as defined in Exchange Act Rules 13a-15(f) and 15d-15(f)) for the registrant and have:
 - (a) Designed such disclosure controls and procedures, or caused such disclosure controls and procedures to be designed under our supervision, to ensure that material information relating to the registrant, including its consolidated subsidiaries, is made known to us by others within those entities, particularly during the period in which this report is being prepared;
 - (b) Designed such internal control over financial reporting, or caused such internal control over financial reporting to be designed under our supervision, to provide reasonable assurance regarding the reliability of financial reporting and the preparation of financial statements for external purposes in accordance with generally accepted accounting principles;
 - (c) Evaluated the effectiveness of the registrant's disclosure controls and procedures and presented in this report our conclusions about the effectiveness of the disclosure controls and procedures as of the end of the period covered by this report based on such evaluation; and
 - (d) Disclosed in this report any change in the registrant's internal control over financial reporting that occurred during the registrant's most recent fiscal quarter (the registrant's fourth fiscal quarter in the case of an annual report) that has materially affected, or is reasonably likely to materially affect, the registrant's internal control over financial reporting;
- (5) The registrant's other certifying officer and I have disclosed, based on our most recent evaluation of internal control over financial reporting, to the registrant's auditors and the audit committee of the registrant's board of directors (or persons performing the equivalent functions):
 - (a) All significant deficiencies and material weaknesses in the design or operation of internal control over financial reporting which are reasonably likely to adversely affect the registrant's ability to record, process, summarize and report financial information; and
 - (b) Any fraud, whether or not material, that involves management or other employees who have a significant role in the registrant's internal control over financial reporting.

Date: March 15, 2024

/s/ D. Andrew Edwards

D. Andrew Edwards Executive Vice President and Chief Financial Officer (Principal Financial Officer)

CERTIFICATION PURSUANT TO 18 U.S.C. SECTION 1350, AS ADOPTED PURSUANT TO SECTION 906 OF THE SARBANES-OXLEY ACT OF 2002

In connection with the Annual Report on Form 10-K of Tredegar Corporation (the "Company") for the year ended December 31, 2023 as filed with the Securities and Exchange Commission on the date hereof (the "Report"), I, John M. Steitz, President and Chief Executive Officer of the Company, certify, pursuant to 18 U.S.C. § 1350, as adopted pursuant to § 906 of the Sarbanes-Oxley Act of 2002, that:

(1) the Report fully complies with the requirements of Section 13(a) or 15(d) of the Securities Exchange Act of 1934, as amended; and

(2) the information contained in the Report fairly presents, in all material respects, the financial condition and results of operations of the Company.

/s/ John M. Steitz John M. Steitz President and Chief Executive Officer (Principal Executive Officer) March 15, 2024

CERTIFICATION PURSUANT TO 18 U.S.C. SECTION 1350, AS ADOPTED PURSUANT TO SECTION 906 OF THE SARBANES-OXLEY ACT OF 2002

In connection with the Annual Report on Form 10-K of Tredegar Corporation (the "Company") for the year ended December 31, 2023 as filed with the Securities and Exchange Commission on the date hereof (the "Report"), I, D. Andrew Edwards, Executive Vice President and Chief Financial Officer of the Company, certify, pursuant to 18 U.S.C. § 1350, as adopted pursuant to § 906 of the Sarbanes-Oxley Act of 2002, that:

(1) the Report fully complies with the requirements of Section 13(a) or 15(d) of the Securities Exchange Act of 1934, as amended; and

(2) the information contained in the Report fairly presents, in all material respects, the financial condition and results of operations of the Company.

/s/ D. Andrew Edwards D. Andrew Edwards Executive Vice President and Chief Financial Officer (Principal Financial Officer) March 15, 2024

EXECUTIVE INCENTIVE-BASED COMPENSATION RECOUPMENT POLICY

The Board of Directors of Tredegar Corporation (the "Company"), based on the recommendation of the Executive Compensation Committee of the Board of Directors (the "Committee"), approved and adopted this Executive Incentive-Based Compensation Recoupment Policy (this "Policy"), effective as of August 2, 2012, and as amended effective as of October 2, 2023 (the "Effective Date"). This Policy incorporates by reference the requirements of Section 954 of the Dodd-Frank Wall Street Reform and Consumer Protection Act (regarding recovery of erroneously awarded compensation) and its implementing rules and regulations thereunder, including Section 10D of the Securities Exchange Act of 1934, as amended (the "Exchange Act"), and the New York Stock Exchange ("NYSE") listing standards (the "Clawback Rules").

The purposes of this Policy are to (i) prevent the unjust enrichment of Covered Employees (as defined below) by permitting the Company to recover Incentive Awards (as defined below) that were received as a result of financial results that were later determined to be incorrect and (ii) mitigate the risk of manipulation of data used to determine the payment, issuance or vesting of Incentive Awards.

The Board of Directors and the Committee are hereby authorized to take any actions, including those set forth in this Policy, to further the purposes of this Policy and to comply with the Clawback Rules.

Covered Employees

This Policy will apply to all incentive-based compensation, as described below ("Incentive Awards"), received on or after the Effective Date to current or former executive officers ("Covered Employees"). The term "executive officers" means the Company's officers for purposes of Section 16 under the Exchange Act.

Covered Compensation

The term "incentive-based compensation" means any compensation that is granted, earned or vested based wholly or in part on the attainment of a financial reporting measure. The term "financial reporting measure" is (i) any measure that is determined and presented in accordance with U.S. generally accepted accounting principles used in preparing the Company's financial statements, and any measure that is derived in whole or in part from such measure (e.g., revenue, net income, return on assets, etc.), (ii) stock price and/or (iii) total shareholder return ("TSR"). A financial reporting measure need not be presented within the Company's financial statements or included in a filing with the Securities Exchange Commission.

For the avoidance of doubt, Incentive Awards shall not include any salaries, discretionary bonuses, non-equity incentive plan awards earned upon satisfying a strategic measure or operational measure (e.g., completion of a project), or equity-based awards that are not contingent on achieving any financial reporting measure.

An Incentive Award is deemed "received" in the Company's fiscal period during which the financial reporting measure specified in the Incentive Award is attained, even if the payment or grant of the Incentive Award occurs after the end of that period.

Each annual incentive plan or agreement documenting an Incentive Award that is granted to a Covered Employee on or after the Effective Date will include a provision requiring (i) that the Covered Employee acknowledge and accept the terms and conditions of this Policy and (ii) that the Covered Employee's eligibility to receive such Incentive Award is contingent upon such acknowledgement and acceptance, as in effect on the date that the annual incentive plan is adopted or applicable Incentive Award is granted.

Required Clawback; Accounting Restatement

In the event that the Company is required to prepare an accounting restatement of its consolidated financial statements due to the material noncompliance by the Company with any financial reporting requirement under the U.S. federal securities laws, including any required accounting restatement to correct an error in previously issued

financial statements that is material to the previously issued financial statements, or that would result in a material misstatement if the error were corrected in the current period or left uncorrected in the current period ("Financial Restatement Trigger"), the Board of Directors or the Committee will determine whether any Erroneously Awarded Compensation (as defined below) must be clawed back pursuant to this Policy.

Solely with respect to Incentive Awards that are subject to recovery due to a Financial Restatement Trigger, the Board of Directors or the Committee will consider the accountability of any Covered Employee whose acts or omissions were responsible in whole or in part for the events that led to the restatement and whether such acts or omissions constituted fraud or misconduct. In the event that the Board of Directors or the Committee determines that a Covered Employee's acts or omissions constituted fraud or misconduct, the Board of Directors or the Committee, in addition to the recovery of Incentive Awards, as provided above, may (but shall not be obligated to) (i) take (in the case of the Board of Directors), or recommend to the Board of Directors (in the case of the Committee), disciplinary action, including termination, and (ii) pursue other available remedies, including legal action.

Clawback Amount

The amount required to be recouped due to a Financial Restatement Trigger will be the amount received by a Covered Employee in excess of the amount that would have been paid to the Covered Employee absent the restatement, calculated on a pre-tax basis ("Erroneously Awarded Compensation"). If the amount of Erroneously Awarded Compensation cannot be determined directly from the information in the accounting restatement, then the Board of Directors or Committee shall make its determination based on a reasonable estimate of the effect of the accounting restatement and will maintain and provide documentation of the estimate to the NYSE.

In addition, following a restatement of the Company's consolidated financial statements, the Board of Directors or the Committee shall cause the Company to recover any compensation received by the Chief Executive Officer and Chief Financial Officer that is required to be recovered by Section 304 of the Sarbanes-Oxley Act of 2002.

The Company will not indemnify any Covered Employee against the loss of any Erroneously Awarded Compensation.

Clawback Methodology

In the event that the Board of Directors or the Committee determines that a Covered Employee received Erroneously Awarded Compensation, the Company will reasonably promptly recover from such Covered Employee the Erroneously Awarded Compensation, except to the extent the Committee or a majority of independent directors has determined that recovery would be impracticable solely for the following reasons, and subject to the following procedural and disclosure requirements:

- a. The direct expense paid to a third party to assist in enforcing this Policy would exceed the amount to be recovered. Before concluding that it would be impracticable to recover any amount of Erroneously Awarded Compensation based on expense of enforcement, the Committee must make a reasonable attempt to recover such erroneously awarded compensation, document such reasonable attempt(s) to recover and provide that documentation to NYSE;
- a. Recovery would violate home country law where that law was adopted prior to November 28, 2022. Before concluding that it would be impracticable to recover any amount of Erroneously Awarded Incentive Compensation based on violation of home country law, the Committee must satisfy the applicable opinion and disclosure requirements of the Clawback Rules; or
- a. Recovery would likely cause an otherwise tax-qualified retirement plan, under which benefits are broadly available to employees of the Company, to fail to meet the requirements of 26 U.S.C. 401(a)(13) or 26 U.S.C. 411(a) and regulations thereunder.

The Board of Directors or the Committee may, in its sole discretion, recover Incentive Awards in any manner (or combination thereof) permitted by law, including by (i) requiring repayment or return of prior Incentive Awards made to such Covered Employee, including Incentive Awards that were not affected by the accounting restatement, (ii) cancelling unvested Incentive Awards, (iii) offsetting the amount to be recovered from any compensation owed by the Company to the Covered Employee or (iv) adjusting the future compensation of such Covered Employee. All actions taken by the Company to recover Incentive Awards will be taken in accordance with applicable law and consistent with the provisions of Section 409A of the Internal Revenue Code of 1986, as amended, and the rules and regulations promulgated thereunder. In addition, the Company may enter into deferred payment plans with a Covered Employee to effectuate recoupment to avoid unreasonable economic hardship.

The Company's right to recover Incentive Awards based on a Financial Restatement Trigger will be limited to Incentive Awards received during the three fiscal years immediately preceding the earlier of the date the Board of Directors, a committee of the Board of Directors, or the officer or officers of the Company authorized to take such action if Board action is not required, concludes, or reasonably should have concluded, that an accounting restatement is required, or (y) the date a court, regulator or other legally authorized body directs the Company to prepare an accounting restatement.

Notwithstanding the foregoing, in the event of a clawback pursuant to this Policy, the Company may seek reimbursement from a Covered Employee for the costs (including legal fees) incurred in connection with the recovery of the Erroneously Awarded Compensation.

In the event any recoupment of Erroneously Awarded Compensation is triggered pursuant to this Policy, the Company shall provide each affected Covered Employee with any documentation reasonably requested by such Covered Employee to allow him or her to provide evidence of the recoupment with his or her tax returns for the year of recoupment.

Administrative Authority.

The Committee shall have full and final authority to make all determinations under this Policy, including whether the Policy applies and the amount to be recovered from the Covered Employee. The Committee shall have full and final authority, in its sole discretion, to: (a) construe all terms, provisions, conditions, and limitations of this Policy, (b) correct any defect or to supply any omission or to reconcile any inconsistency that may appear in this Policy in such manner and to such extent as the Committee shall deem appropriate and (c) make all other determinations or take any actions necessary or advisable for the administration of this Policy. All determinations and decisions made by the Committee pursuant to the provisions of this Policy shall be final, conclusive and binding on all persons, including the Company, its subsidiaries, its shareholders and Covered Employees. The determination of the Committee or the Board of Directors need not be uniform with respect to one or more Covered Employees.

Any members of the Committee, and any other members of the Board of Directors who assist in the administration of this Policy, shall not be personally liable for any action, determination or interpretation made with respect to this Policy and shall be fully indemnified by the Company to the fullest extent under applicable law and Company policy with respect to any such action, determination or interpretation. The foregoing sentence shall not limit any other rights to indemnification of the members of the Board of Directors under applicable law or Company policy.

The Board of Directors or the Committee may amend this Policy from time to time in its discretion and will amend this Policy as it deems necessary to comply with Section 10D of the Exchange Act, and to comply with the applicable rules or standards of the NYSE.